Jelgava in Figures 2013

Chill f JAVA city for development!



Dear readers of "Jelgava in Figures"!

Jelgava's model of development remains unchanged – one of Latvia's centres of industrial development and vocational education with a favourable environment for families and children. It is a model supported by 78% of Jelgava's citizens. The development of Jelgava is firmly and decisively aimed at improving opportunities and quality of life. Jelgava has one of the lowest unemployment levels in the state.

An important precondition for the development of the city is improvement of infrastructure. Jelgava continues to use the opportunities offered by European Union co-financing for urban projects. This allows us to realize significant plans, encourage the flow of investments and development of business which creates new jobs.

Jelgava has completed several large-scale projects that redefine the city centre to create an open environment friendly to citizens, tourists and business development. Jāņa Čakstes Boulevard, Holy Trinity Church Tower, Raiņa Street, Mitau Bridge, a two-level promenade along Driksa River are objects that bring back the aura of once the capital of Courland Duchy.

Investments in infrastructure development have created safe conditions for investors. Therefore new businesses come to Jelgava and existing ones expand year by year. Businesses like "AKG Thermotechnik Lettland", "Evopipes", "Latvijas piens". This year is marked by construction of railway car factory of a Russian company "UVZ Baltija". "PET Baltija" are expanding their factory. This means new jobs for citizens and added value for various spheres of the city.

In the last five years the municipality has attracted investments of 87 million lats. The largest private investment is of 76 million euros for the construction of a biomass co-generation heating station.

Numbers and facts in this issue are statistics. Many of these numbers have already changed today. However there is a lot of useful information about the city in this issue that characterize the development of the city. I wish to everyone to find something new, useful and interesting in this issue!

Andris Rāviņš Jelgava City Council Chairman

Jelgava is located in the southern part of the Zemgale plain. It is the fourth largest city in Latvia.

The total area of Jelgava is 60,3 km₂, of which:

- water covers 2,72 km²

- parks cover 1,62 km²

- forests cover 12,64 km²



Jelgava is the only city in Latvia that contains the country's small coat of arms within its coat of arms. The city received the coat of arms at the same time as it received city rights, in 1573. The first coat of arms depicted a crowned stag head on a raspberry red field; the current coat of arms contains an elk head on a crimson field.



On October 28th, 1938 the city's flag was approved. The flag is divided into two parts of equal breadth: the upper half is dark blue, the lower – red; in the centre of the flag is the Jelgava city coat of arms.



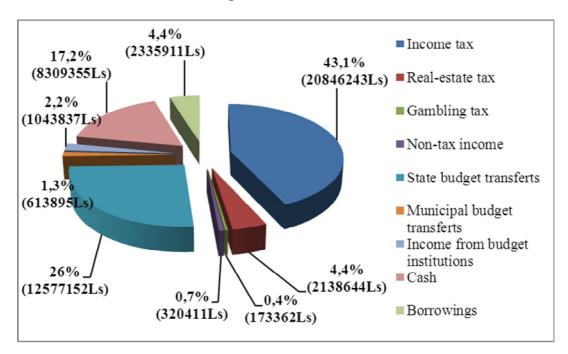
In 2012 Jelgava City logo was approved. The logo is made up of a contour of an elk head and the word Jelgava. The large antlers symbolize the rich historical experience and value of the city.

Jelgava jelgava pilsēta izaugsmei!

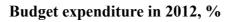
Jelgava also has a motto – "Jelgava – city for development". The most important value of Jelgava is the people who live, get educated and work here to develop themselves and their city. Jelgava offers opportunities to express themselves to everyone – from children to seniors.

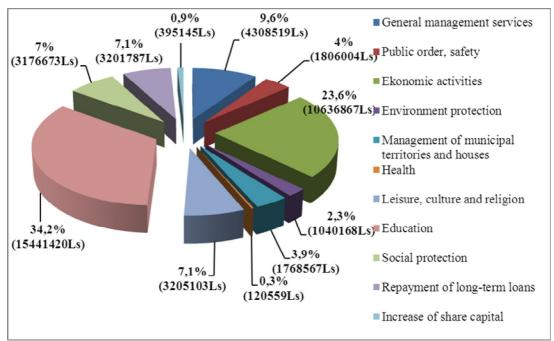
Distances:

Jelgava - Riga	42 km
Jelgava - Vilnius	295 km
Jelgava - Tallinn	350 km
Jelgava - Moscow	1053 km
Jelgava - Stockholm	482 km
Jelgava - Berlin	1221 km
Jelgava - Vienna	1403 km

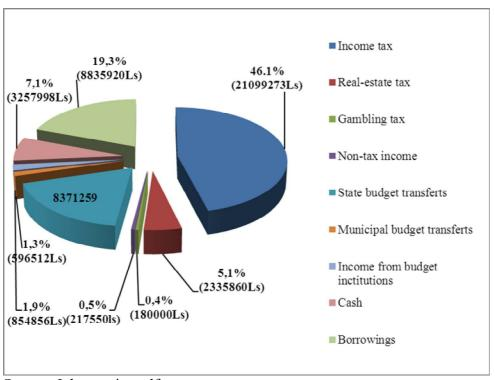


Budget revenues in 2012, %





Source: Jelgava city self-government



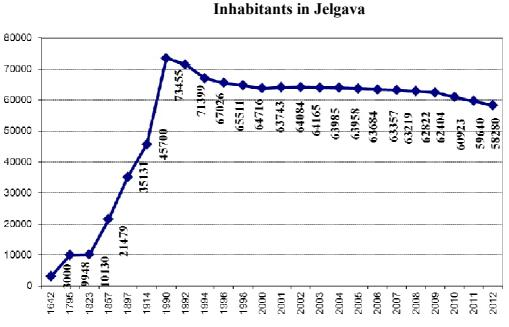
Planned budget revenues 2013

General management service 0.6% Public order, safety 7,7% 10,6% 10,0 /2 (4867610Ls) 3,8% (264675Ls) (3530818Ls). Ekonomic activities 8.0% (1732907Ls) (3662236Ls) Environment protection 24% (10985525Ls) Management of municipal territories and houses Health Leisure, culture and religion 30,4% 2,8% Education (13902613Ls) (1261462Ls) 4,4% Social protection 7.5% (2006460Ls) (3426411Ls) 0,2% Repayment of long-term loans (108511Ls) Increase of share capital

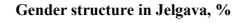
Planned budget expenditure 2013

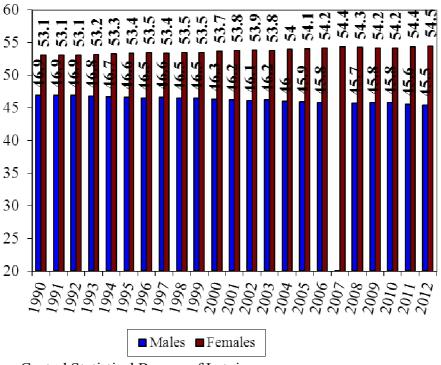
Source: Jelgava city self-government

Source: Jelgava city self-government

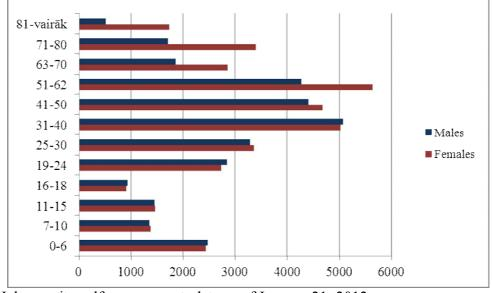


Source: Central Statistical Bureau of Latvia



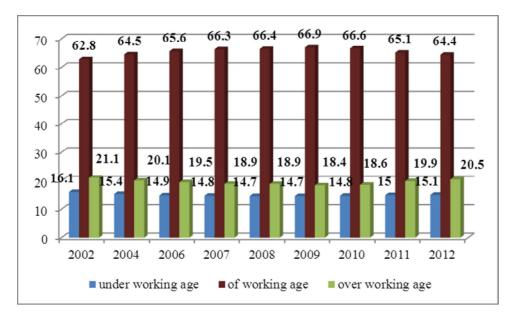


Source: Central Statistical Bureau of Latvia



Gender/age structure in Jelgava

Source: Jelgava city self-government, data as of January 21, 2012



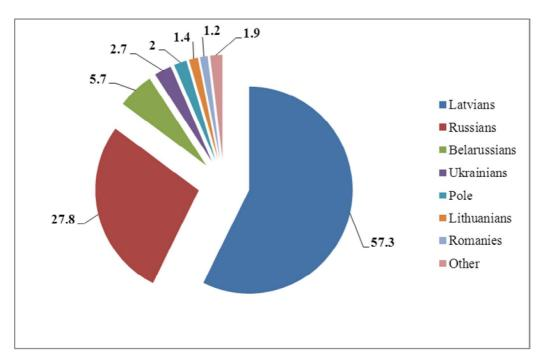
Resident population under working age, of working age, over working age, %

	Division of the Resident Population into Age Groups in 2010		
	Under working age,%	Of working age%	Over working age, %
Jelgava	14,8	66,6	18,6
Rīga	12,7	65,9	21,4
Daugavpils	12,5	67,4	20,1
Jēkabpils	14,7	66,3	19
Jūrmala	13,3	65,9	20,8
Liepāja	14,9	64,6	20,5
Rēzekne	13,8	66,8	19,4
Valmiera	14,6	65,9	19,5
Ventspils	13,9	66	20,1
Latvija	13,8	66	20,2

Division of the Resident Population of Latvia and its major Cities According to)
Working Age	

	Division of the Resident Population into Age Groups in 2011			
	Under working age,%	Of working age%	Over working age, %	
Jelgava	15	65.1	19.9	
Rīga	12.9	65	22.1	
Daugavpils	12.8	65.2	22	
Jēkabpils	15.1	65	19.9	
Jūrmala	14	63.4	22.6	
Liepāja	15.4	62.5	22.1	
Rēzekne	14.2	65.2	20.6	
Valmiera	14.6	64.2	21.2	
Ventspils	14.4	63.8	21.8	
Latvija	14.2	64.2	21.6	

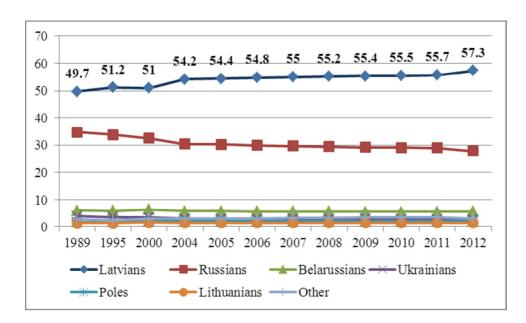
	Division of the Resident Population into Age Groups in 2012		
	Under working age,%	Of working age%	Over working age, %
Jelgava	15.1	64.4	20.5
Rīga	13.3	64	22.7
Daugavpils	13	64.1	22.9
Jēkabpils	15.2	64.2	20.6
Jūrmala	14.3	62.5	23.2
Liepāja	15.4	61.9	22.7
Rēzekne	14.1	64.6	21.3
Valmiera	14.8	63.2	22
Ventspils	14.3	63	22.7
Latvija	14.3	63.6	22.1

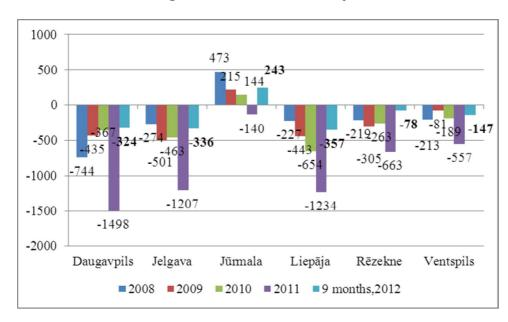


Nationalities in Jelgava 2012,%

Source: Central Statistical Bureau of Latvia

National composition of inhabitants, %

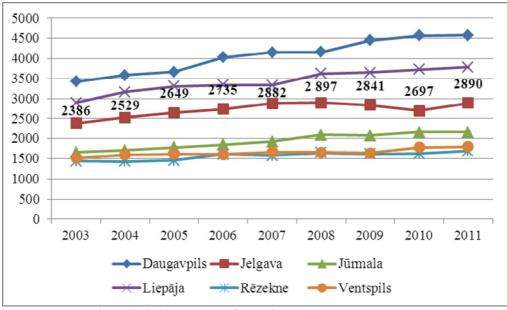




Migration balance in the major Cities 2008.-2012.

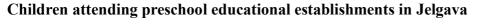
Source: Central Statistical Bureau of Latvia

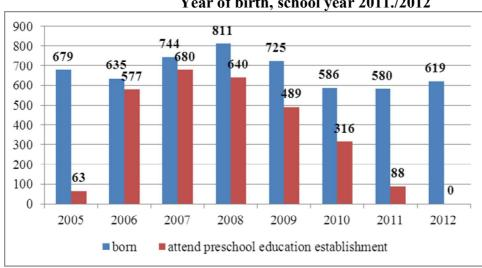
	Population Growth per 1000 Inhabitants			Population Growth in 9 months,2012		
	2009	2010	2011	Population Growth	Population Growth per 1000 Inhabitants	
Jelgava	-0,3	-2,4	-2,6	5	0,1	
Daugavpils	-4,8	-6,7	-6,1	-456	-5,0	
Jūrmala	-4,1	-4,2	-3,6	-146	-2,9	
Liepāja	-2,7	-4,3	-3,8	-228	-3,0	
Rēzekne	-4,1	-8,4	-5,9	-130	-4,1	
Ventspils	-3,4	-4,1	-4,8	-162	-4,3	
Latvija	-3,6	-4,9	-4,5	-6580	-3,2	



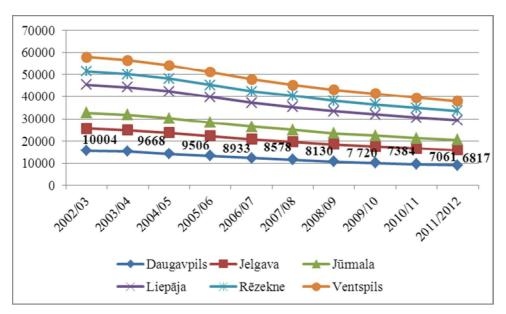
Children in preschool educational establishments in the major Cities of Latvia

Source: Central Statistical Bureau of Latvia





Year of birth, school year 2011./2012

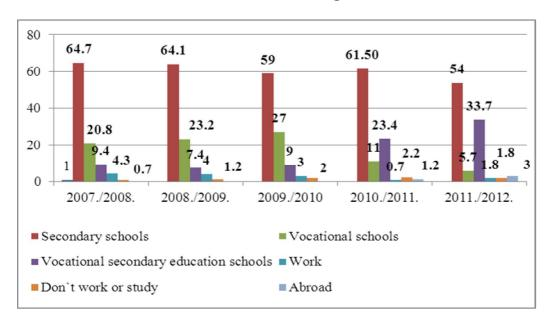


Pupils in comprehensive schools in cities

Source: Central Statistical Bureau of Latvia

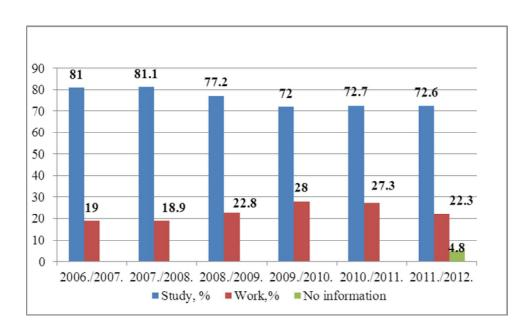
Profession	Number of graduates
Cook	24
Pastry cook	21
Hairdresser	18
CNC machine tool programmer	14
Costume stylist	18
Retail businessman	21
Assembly locksmith	8
Assistant cook	11
Kopā	135

Jelgava Craft High school graduates and obtained qualification in 2012





Source: Jelgava city self-government





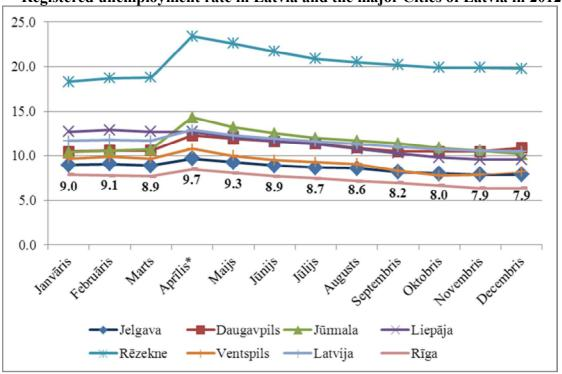
Number of 9 th grade graduates	Studying		
495	Establishment	Number	%
	General secondary schools	267	54
	Vocational schools total	195	39,4
	Jelgava Crafts High school	54	10,9
	Jelgavas Technical School	63	12,7
	Vocational secondary schools	167	33,7
	Employed	9	1,8%
	Not employed nor studying	9	1,8%
	Abroad	15	3%

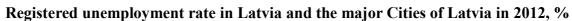
9th grade graduates from Jelgava in 2012 who continue their studies in 2012/2013 academic year

Source: Jelgava city self-government

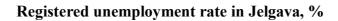
12th grade graduates from Jelgava in 2012 who continue their studies in 2012/2013 academic year

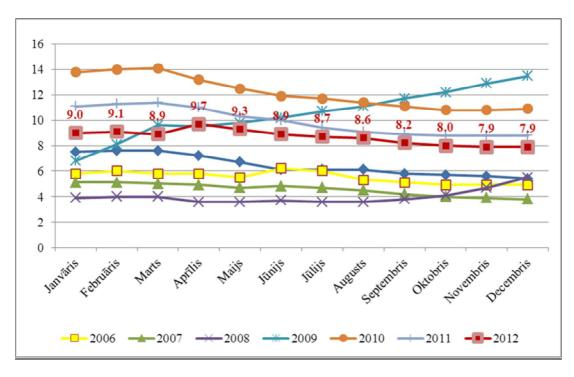
Number of 12 th grade graduates	Studying		
531	Institution	Number	%
	Total number in higher educational establishments	341	64,2
	LUA	76	14,3
	1 st level higher educational establishments	28	5,3
	Vocational education programs after high school	5	0,9
	Employed	130	24,5
	Not employed nor studying	14	2,6
	Abroad	13	2,4





Source: Employment State Agency





Source: Employment State Agency

Year	Number of Employees Living in Jelgava and Working in Riga
2012	13068
2011	12682
2010	12374
2009	13521
2008	19365
2007	14799
2006	13942
2005	14217
2004	13544
2003	12949
2002	12024

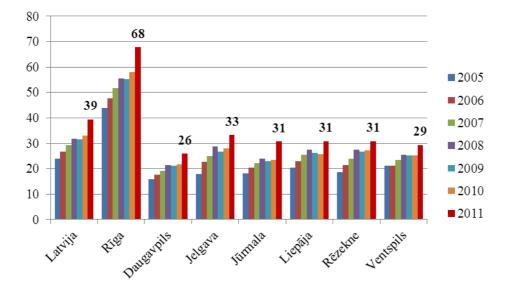
Number of Jelgava Citizens Working in Riga (Dynamics from 2002 to 2012)

Source: State Revenue Service

Number of Employees from Surrounding Districts Working in Jelgava-Based Companies in 2012

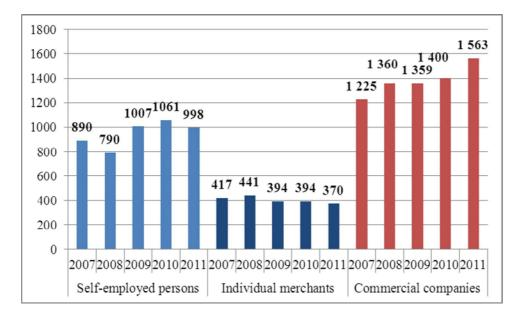
Employee's Declared Place of Residence	Number of Employees
Employees total	22 509
including	
Rīga	1656
Olaines county	165
Jelgava	12492
Jelgavas county	3533
Ozolnieku county	1108
Dobeles county	532
including Dobele	237
Tērvetes county	135
Auces county	102
Bauskas county	271
including Bauska	113
Jūrmala	160
Tukuma county	205

Source: State Revenue Service

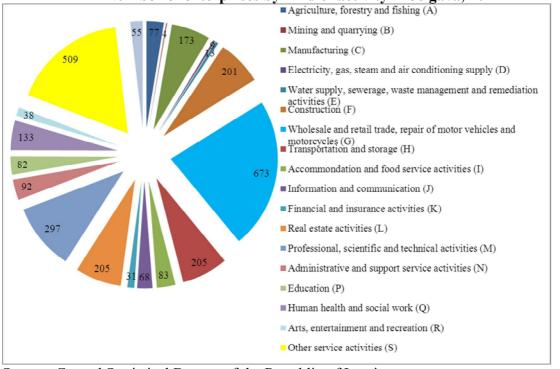


Active businesses in Latvia and the major Cities of Latvia (per 1000 inhabitants)

Source: Central Statistical Bureau of the Republic of Latvia

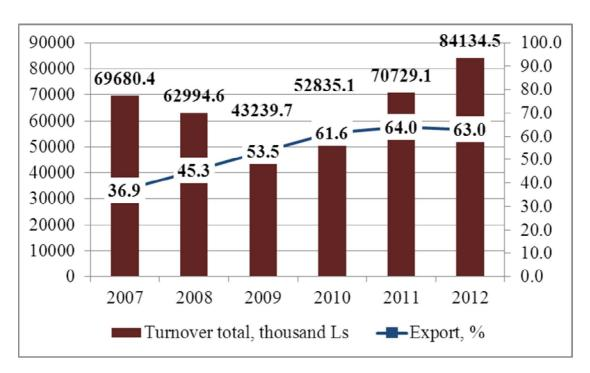


Number of enterprises by form of entrepreneurship in Jelgava

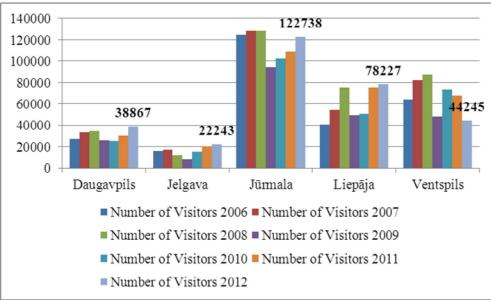


Number of enterprises by kind of activity in Jelgava, 2011

Source: Central Statistical Bureau of the Republic of Latvia

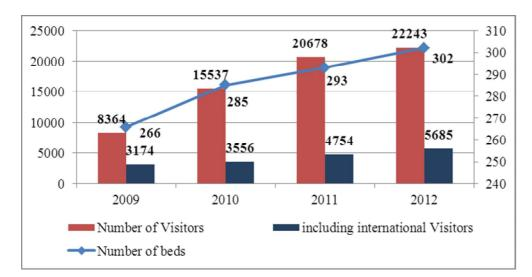


Turnover of manufacturing and export in city Jelgava

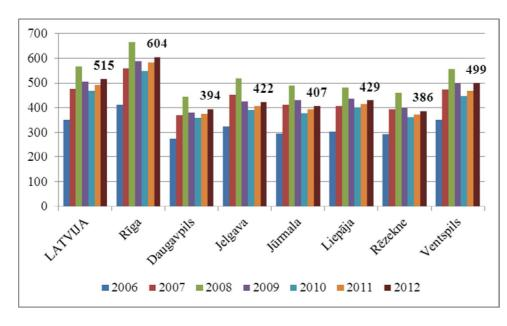


Number of visitors in hotels and other accommodation establishments in the major Cities of Latvia

Source: Central Statistical Bureau of the Republic of Latvia

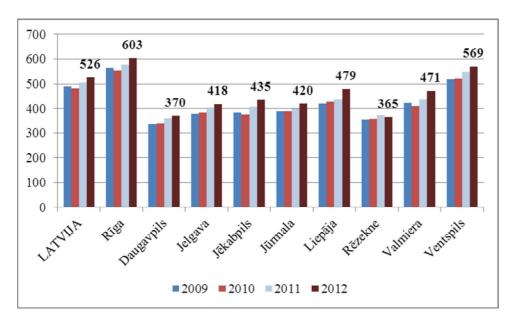


Number of beds and visitors in hotels and other accommodation establishments in Jelgava

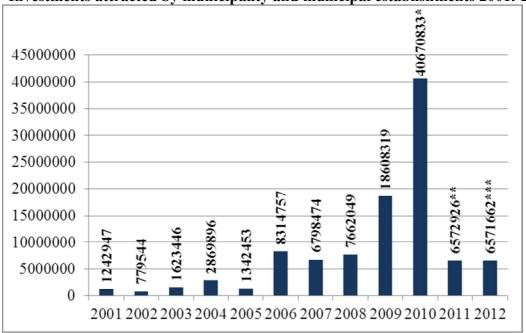


The average monthly gross salary in public sector in Latvia and the major Cities, Ls

Source: Central Statistical Bureau of the Republic of Latvia



The average monthly gross wage and salary in Latvia and the major Cities, Ls



Investments attracted by municipality and municipal establishments 2001.-2012., LVL

* including 17 657 174 LVL – "Jelgavas Ūdens" Ltd. Cohesion fund project funding
** including 1 207 443 LVL – "Jelgavas komunālie pakalpojumi" Ltd. project funding
*** including 1 376 442 LVL - "Jelgavas Ūdens" Ltd. Cohesion fund project funding

Source: Jelgava city self-government

Funding attracted by Jelgava City self-government and its institutions in 2012 in the form of projects according to self-government functions, LVL

Territory improvement	4 093 245
Organizing communal services	1 376 442
Real estate management program	983 959
Education	86 966
Culture	6 322
Improvement of self-government	
administration capacity	24 728
Total	6 571 662

Project title	Total project funding, LVL	Funding sources	Planned results
T	0.		
Eliminating ecological disasters and reduction of	172 848	ERAF - 85% State - 5%	Development of scenarios of ecological disaster processes and prevention; their integration in existin
environmental pollution in		Municipality –	Geographic information system.
Lielupe River basin		10%	Early notification (WEB and SMS) system
Lietupe River bushi		1070	development according to ecological disaster
			scenarios and integration with existing geographic
			information systems.
			Theoretical and practical training on ecological
			disaster prevention.
Reconstruction of Lietuvas	3 890 941	ERAF 74%	Improved street infrastructure of Lietuvas Highway
Highway from Miera		State 2.25%	from Miera Street to Rūpniecības Street
Street to Rūpniecības		Municipality	
Street		23.75%	
Energy efficiency	170 000	ERAF - 47%	Improved building energy efficiency
measures for apartment		flat owners - 53%	
house on 9 Raiņa Street,			
Jelgava	11(000	EDAE 470/	T 11 11 00 1
Energy efficiency	116 000	ERAF - 47% flat owners - 53%	Improved building energy efficiency
measures for apartment house on 99 Kalnciema		hat owners - 55%	
Road, Jelgava			
Energy efficiency	114 680	ERAF - 47%	Improved building energy efficiency
measures for apartment	114 000	flat owners - 53%	improved building energy enterency
house on 101 Kalnciema		nut owners 5570	
Road, Jelgava			
Energy efficiency	168 091	ERAF - 47%	Improved building energy efficiency
measures for apartment		flat owners - 53%	
house on 1 Katoļu Street,			
Jelgava			
Energy efficiency	133024	ERAF - 47%	Improved building energy efficiency
measures for apartment		flat owners - 53%	
house on 5 Kronvalda			
Street, Jelgava			

Biggest projects signed in 2012

		Num	ber of issued permits		Num	ber of comm buildings	
	Buildings	Total	New buildings	Reconstruction, renovation	Total	New buildings	Reconstruction, renovation
	Total buildings (I+II)	168	92	76	96	58	38
Ι	Buildings						
1.	Residential buildings						
1.1.	Individual houses	53	31	22	35	24	11
1.2.	Apartment houses	4	-	4	1	1	-
2.	Non-residential buildings						
2.1.	Factories	2	2	-	4	3	1
2.2.	Shops (retail objects)	7	2	5	2	-	2
2.3.	Service objects	23	5	18	10	-	10
	Other	35	23	12	17	12	5
Π	Engineering structures						
1.	Streets	1	-	1	3	1	2
	Other	43	29	14	24	17	7

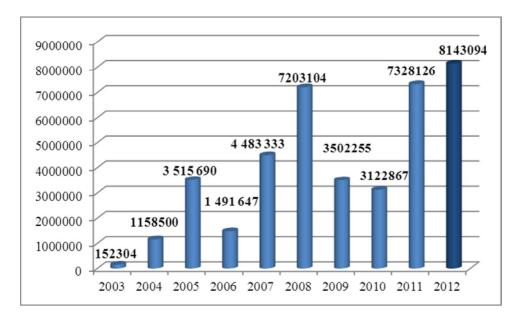
Commissioned buildings and issued building permits in 2012

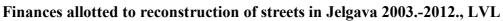
Address	Client, object	
12 Uzvaras Street	"TONUSS" Ltd. Trade and recreation complex "TONUSS" reconstruction 3 rd stage	
15 Garozas Street	Jelgava City Self-government Agency "Kultūra". Culture house "Rota" roof reconstruction	
78A Ganību Street	"Zelta Vārpa Agro" Ltd. Bakery and administration building	
7 Langervaldes Street	"Latvijas Piens"Ltd. Dairy processing plant buildings	
6 Brīvības Boulevard	"Jelgavas pilsētas slimnīca" Ltd. Infrastructure improvement and stationary healthcare development in Jelgava City Hospital. Reconstruction of pathology department, histology laboratory and out-patient reception.	
95 Viskaļu Street	" LOCITECH ESTATE" Ltd. Hangar.	
8 Kristapa Helmaņa Street	Latvia University of Agriculture. External gas supply.	
69 Filozofu Street	Hospital "Ģintermuiža". Reconstruction of Motivation program building.	
8 Kristapa Helmaņa Street	LUA. Modernization of infrastructure in Faculty of Veterinary Medicine within a ERDF funded project.	
15 Garozas Street	Jelgava City Self-government Agency "Kultūra". Culture house "Rota" façade renovation 1 st stage.	
1 Brīvības Boulevard	"Statoil Fuel & Retail Latvija" Ltd. Petrol station Statoil Jelgava reconstruction.	

Most notable objects commissioned in 2012

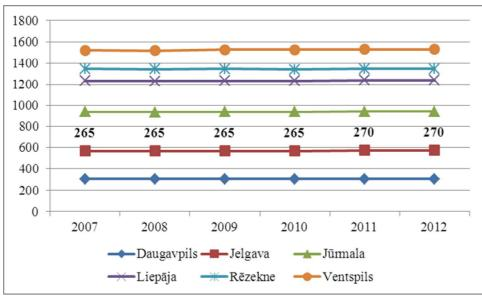
Adress	Client, object
73 Rūpniecības Street	"Fortum Jelgava" Ltd. Biofuel co-
73 Rupinceibas Street	generation power station
2 Bauskas Street	"Jelgavas Dzirnavas" JSC. Rye and wheat
	flour mill.
2 Bauskas Street	"Zemgales labība" Ltd. Grain product mix
	factory.
	"Mārīte" Ltd. Reconstruction of
8 Kr.Barona Street	production unit into a public building
	(demolition of subsidiary building)
Pasta Island	Jelgava City Council, Pasta Island
r asta Island	improvement 2 nd stage
10P Katalu Street	"RIGABURGER" Ltd. Fast food
10B Katoļu Street	restaurant "Hesburger"
1 Brīvības Boulevard	"PREMIER ESTATES LTD". Fast food
i Brivibas Boulevald	restaurant "McDonald's"

Notable objects that received building permits in 2012



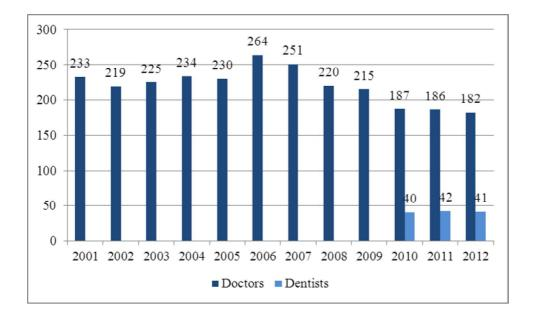


Source: Jelgava city self-government



Total length of municipality owned streets in major cities of Latvia

Source: Central Statistical Bureau of the Republic of Latvia



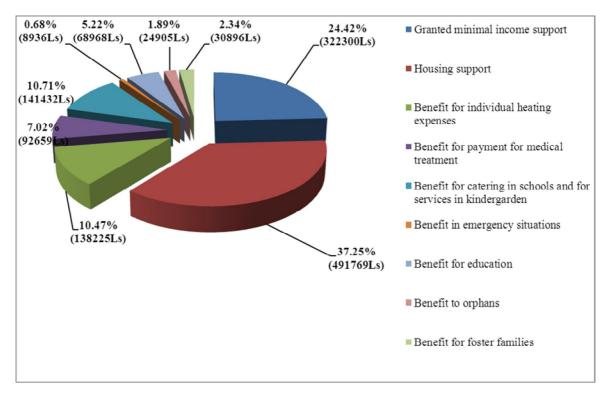
Number of doctors in the major Cities

Source: Central Statistical Bureau of the Republic of Latvia

There are 43 family doctors working in the city of Jelgava and on average there are 1665 patients registered per family doctor.

There are 283 beds, 93 doctors, 124 nurse assistants and 56 maintenance workers in the city hospital.

13479 people are provided with medical care per year in the hospital with an average treatment time of 5.74 days.

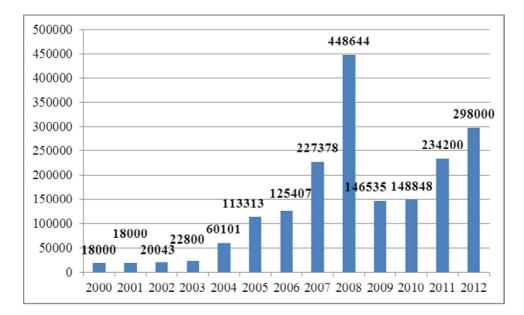


Municipal social benefits in 2012

Source: Jelgava city self-government

Characterization of the families receiving social benefits evaluated by income and
financial conditions in 2012

mancial conditions in 2012				
Family type	Number of families	Number of people	Social benefits (LVL)	
Families with children and one or more able-bodied adult persons	1046	3907	559 641	
Families with children and no able- bodied adult persons	56	156	26 904	
Families without children and with one or more able-bodied adult persons	1049	1665	286 078	
Families without children and no able-bodied adult persons	2070	2266	382 730	
Total	4221	7994	1 255 353	



Financing allotted to culture events 2000.-2012, Ls

Source: Jelgava city self-government

Cultural events

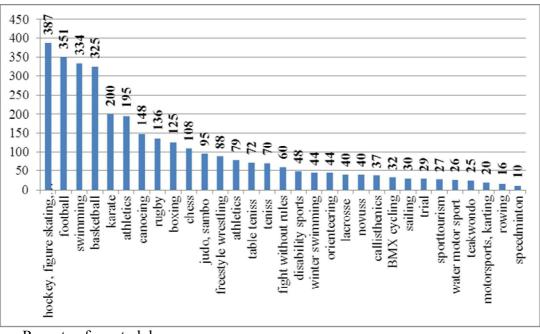
	2008	2009	2010	2011	2012
Number of cultural events in	250	241	220	228	185
Jelgava House of Culture					
Number of open-air events	51	36	30	23	22
Total number of events	301	277	250	251	207
Attendance of cultural events in	155 321	149 730	157401	84331	108336
Jelgava House of Culture					
Attendance of open-air events	178 379	177 551	163 565	158479	123435
Total attendance	333 700	327 281	320 966	242810	231771

	Events organized by the Sports service centre	39	
2007	Competitions organized by sports clubs and sports schools	72	111
	Events organized by the Sports service centre	45	
2008	Competitions organized by sports clubs and sports schools	85	130
	Events organized by the Sports service centre	42	
2009	Competitions organized by sports clubs and sports schools	90	132
	Events organized by the Sports service centre	40	
2010	Competitions organized by sports clubs and sports schools	95	135
	Events organized by the Sports service centre	50	
2011	Competitions organized by sports clubs and sports schools	94	144
	Events organized by the Sports service centre	52	
2012	Competitions organized by sports clubs and sports schools	99	151

Number of sports events (prognized that were co-fi	nanced by the self-government
i under di sports events (Samzea chat were com	funcea by the sen government

Source: Reports of sport clubs

Number of Jelgava citizens participating in sports club activities in 2012, sorted according to type of sports



Source: Reports of sport clubs

	Population	Area, km ²	Density, people/km ²
Rīga	650478	304	2139.7
Daugavpils	91478	72	1270.5
Jelgava	58280	60	971.3
Jēkabpils	24017	25	960.7
Jūrmala	50616	100	506.2
Liepāja	75372	68	1235.6
Rēzekne	31559	17	1753.3
Valmiera	24722	18	1373.4
Ventspils	38068	58	656.3

Jelgava compared to the other large cities in Latvia in beginning of 2012

Pärnu (Estonia)

Cooperation agreement was signed in 1957. Collaboration occurs within the realms of education and culture. The city covers an area of 32 km₂. The population is approx. 43 500. www.parnu.ee

Siauliai (Lithuania)

Cooperation agreement was signed in 1960. Central areas of collaboration – education, culture, sports, social welfare and addiction prevention. Area $69,5 \text{ km}^2$, population of about 130 000. www.siauliai.lt

Vejle (Denmark)

The cooperation agreement was signed in 1992. Collaboration occurs within the realms of education and experience exchange of municipality workers. The city is located in the continental part of Denmark, the population is approx. 52 500. www.vejle.dk

Shin-Ying (Taiwan)

The cooperation agreement was signed in 2000. It foresees cooperation in the areas of art and culture. The city is located in the northern part of Tainan County and is the administrative centre of the province. Area – 38.54 km3, population – approx. 75 000.


Alcamo (Italy)


The cooperation agreement was signed in 2002. It predicts collaboration in supporting the realms of culture, sports and social welfare. It is planned to develop trade commerce and to encourage entrepreneurship. The Rotari clubs of Jelgava and Alcamo are actively cooperating. www.alcamo.it

Baranovichi (Belarus)

The cooperation agreement was signed in 2003. The central areas of collaboration – education, culture, sports, prevention of addiction. Stimulating cooperation within the realm of economics is also planned.

www.baranovichy.by







The Southern Administrative Region of Moscow (Russia)

The protocol of intent was signed in 2003, laying the foundations for cooperation in the realm of engineering. Currently there is collaboration with the ZIL factory and preparations are being made in order to begin manufacture of mid-carrying capacity vehicles in the "AMOPlant" factory in Jelgava.

The population in the southern region of Moscow is approximately 1 600 000 people.

www.mos.ru

Magadan (Russia)

The cooperation agreement was signed in 2006, foreseeing collaboration in the realms of culture, education, economics, sports, tourism, science and social politics. Besides, the city contains a Latvian Diaspora (Latvians or their descendants were sent there in the years of the USSR occupation) that would love to maintain strong contacts with Latvia. www.magadan.ru

Rueil-Malmaison (France)

The partnership began in France during the festival "Surprising Latvia" and was strengthened during the "Spring of France" festival in Latvia. The cooperation agreement was signed in 2007, predicting collaboration in the realms of economics, entrepreneurship, education, science and culture. There is collaboration between Jelgava State Gymnasium and Richelieu Lyceum.

www.mairie-rueilmalmaison.fr

Berlin (Germany)

An agreement on partnership was signed in 2003, intending a close cooperation in the realm of municipal economy and in the development of public transport in Zemgale. The agreement also indicates the purpose of stimulating investment attraction to Zemgale and the strengthening of bonds in the areas of culture and education.

www.berlin.de


Nova Odessa (Brazil)

The protocol of intent was signed in 2007, predicting collaboration in many aspects, including providing support for organizations, companies, state institutions and non-governmental organizations, assisting the establishment of mutual relations and promoting the understanding of the cultures and history of both countries. Furthermore, Nova Odessa contains the largest community of Latvians in Brazil.

www.novaodessa.sp.gov.br











Hällefors (Sweden)

The cooperation agreement was signed in 2004. Collaboration is being realized in the forming of the city environment and the education of landscape architects. A partnership with the Faculty of Food Technology from the Latvia University of Agriculture has been established in the realm of culinary arts. Cooperation in the realm of culture and social affairs is predicted in the future. www.hellefors.se



Nacka (Sweden)

A suburb of Stockholm with a population of approx. 91 600. Originally a partnership was established within the boundaries of EU-financed projects. Currently a close collaboration has formed and there is exchange of experience in the areas of municipality administration, environment, education, culture, sports and prevention of addiction. Collaboration with youth (for example, the students of Spidola Gymnasium) and civic organizations ("Parents for Jelgava") has also begun.

www.nacka.se


Białystok (Poland)

Białystok is the largest and one of the most historically rich cities in north-east Poland. Area – 102 km₂, population – approx. 294 400. An active collaboration has been established in the exchange of experience for the municipalities as well as the realm of culture. The partnership is strengthened by the Jelgava chapter of the Association of Poles in Latvia. www.bialystok.pl

Ivanofrankovska (Ukraina)

The cooperation agreement was signed in 2007 in order to form a partnership in the areas of culture, education, entrepreneurship, municipal economy and social welfare, and to realize joint EU project.

www.mvk.if.ua





Date	Event	Location
08.02	15th International Ice	Uzvaras Park
10.02.2013.	Sculpture Festival	
31.03.2013.	Easter Promenade	Pils Park
1112.05.2013.	Plant Days	Pils Park
2326.05.2013.	Jelgava City Festival	Jelgava
15 16.06.2013.	7th Annual Sand Sculpture Festival "Summer Signs"	Uzvaras Park
22.06.2013.	Midsummer	Duke Jacob Square, Little Pils Island
24.08.2013.	XII International Festival of	Raiņa Parks, Uzvaras
	Milk, Bread and Honey	Park, Lielupe River
02.09.2013.	1 st of September"	Uzvaras Park
07.09.2013.	3 rd Metal Festival	Uzvaras Park
21.09.2013.	Autumns Fair	Duke Jacob Square
1113.10.2013.	Festival of theatres	Jelgava House of Culture
18.11.2013.	Celebration of Proclamation	Duke Jacob Square,
	of the Republic of Latvia	Jelgava House of Culture
05.12.2013.	Lighting of Main Christmas Tree	Duke Jacob Square
31.12	New Year's Eve	Jelgava House of Culture
01.01.2014.	INCW I CAI SEVE	Jeigava nouse of Culture
01.01.2014.		

Notable cultural events in Jelgava City in 2013

Date	Event	Location
3-7 January	2 nd European Volleyball Championship	ZOC
	qualification tournament U18	
24-25 January	Jelgava Long distance swimming Winter	LUA Swimming
	championship2013	pool
25 January	European Youth Basketball League (EYBL) 3 rd	ZOC
	stage for girls	
1 February	"Sports laureate 2012"	Jelgava House of
		Culture
23-24 February	Jelgava open artistic gymnastics championship	ZOC
	"Baltic Flower 2013"	
1-3 March	Jelgava City Open Boxing Championship	ZOC
9 March	Jelgava City Open Powerlifting Championship	Jelgava Sports Hall
16 March	Jelgava City Council Dance sport Cup	ZOC
27-30 March	UEFA European Futsal Championship	ZOC
	Qualification Tournament	
April	Jelgava City Open Voleyball Championship	Jelgava Sports Hall
May	U. Samsons Commemorative track-and-field	ZOC
	competition	
1 May	May Street Relay	
25 May	Latvian Wakeboard Championship 1 st Stage	Lielupe Promenade
25 May	Jelgava Yacht club season opening regatta	Yacht Club
26 May	Jelgava City Open BMX Championship	ZOC
26 June	Jānis Lūsis Javelin Throw Cup	ZOC
12-14 July	International Children Football Festival "City	ZOC
	Cup 2013"	
July	Jelgava Rowing Championship	Ro
August	"Mītava Open 2013" Minifootball Tournament	ZOC
~ 1	Final	7 .0 7
September	Jelgava City Council Men's Basketball Cup	ZOC
21 September	"Pair Cup" and Latvian Rowing Championship	Rowing base on
	for pair long distances	Pils Island
27 September	Olympic Day 2013	ZOC
27-28	Jelgava City Open Freestyle Championship	Jelgava Sports Hall
September	Championship 2013	
October	Jelgava City Council Volleyball Cup	Jelgava Sports Hall
5 October	International Boxing Tournament "Grand Prix"	Sports house, 6
		Raiņa Street
2-3 November	Jelgava City Open Judo Championship	ZOC
1-2 November	Latvia Sprint Swimming Championship	LUA Swimming
22 N- 1	Laborate 1 Cl · · · ·	pool
23 November	Jelgava Karate-do Championship	LUA Swimming
December	Haijā kajjā multā pāst" negastas takitas. 1	pool
December	"Heijā, heijā, pulkā nāc!" pre-school children and	Jelgava Sports Hall
	family sports festival	

Notable sports events in Jelgava City in 2013

Help

Service	Phone No.
Fire-fighters and rescue	112
Police	110
State Police Zemgale Region Department	63004200
Jelgava precinct	
Municipal police	63028550
Ambulance	113
Gas Emergency Service	114
Home Guard	67072684
Municipal Operative Information Centre	8787

Communication, transport, services

Service	Phone No.	
Directory inquiries	1180	
"Lattelecom" client service	177	
"Latvijas Mobilais Telefons" 24-hour	80000076	
service		
"Tele 2" 24-hour service	"Tele 2" 24-hour service	
Jelgava bus terminal	63022639	
Jelgava Bus Fleet	63022513	
Water supply and sewage	63021091	
NIP Emergency service	63020000	
Jelgava regional tourism centre	63005445	

Jelgava City Council

11 Lielā Street, Jelgava, LV-3001 Phone no.: 63005522 (Information agency) Fax: 63029059 e-mail: dome@dome.jelgava.lv Home page: www.jelgava.lv

Education Department

22 Svētes Street, LV-3001 Phone no.: 63012460 Fax: 63012490 e-mail: izglitiba@izglitiba.jelgava.lv Home page: http://www.jip.jelgava.lv/

"Kultūra" Department

5 Kr.Barona Street, Jelgava, LV-3001 Phone no.: 63023461 Fax: 63084676 e-mail: kultura@kultura.jelgava.lv Home page: http://www.kultura.jelgava.lv/

Social Affairs Authority of Jelgava City

9 Pulkveža O.Kalpaka Street, Jelgava, LV-3001 Phone no.: 63007489 Fax 63007536 e-mail: soc@soc.jelgava.lv Home page: http://www.jelgava-soclp.lv/

«Pilsētsaimniecība» Department

16a Pulkveža O.Kalpaka Street, Jelgava, LV-3001 Phone no.: 63084470 Fax: 63023869 e-mail: pilsetsaimnieciba@pilsetsaimnieciba.jelgava.lv Home page: http://www.pilsetsaimnieciba.lv/ **Operative Information Centre** Hotline :8787

Zemgales Region Human Resource and Competences Development Centre

33 Svētes Street, Jelgava, LV-3001 Phone no.: 63082101 Fax: 63007033 e-mail: zrkac@zrkac.jelgava.lv Home page: www.zrkac.lv

Sports service centre

6 Raiņa Street, Jelgava, LV-3001 Phone no.: 63027504 Fax: 63027503 e-mail: sports@sports.jelgava.lv Home page: www.sports.jelgava.lv