

Jelgava in figures • 2019 •



Dear readers of "Jelgava in figures"!

Jelgava – a city for development – has continued its improvement as one of Latvia's educational, industrial and cultural centers in 2019 as well. A city that encourages business development, offers a wide range of educational opportunities, secure social environment and an active cultural life.

Manufacturing and active business life is what promotes economic growth, and our city puts a lot of efforts to make every investor and entrepreneur to feel needed and welcome. By focusing on developing infrastructure, especially in industrial areas, the municipality has managed to take another step forward in arranging and adjusting the business environment, creating preconditions for the restoration of former production facilities and brownfields thus attracting private investment - the municipality has started the revitalization of industrial brownfields near Lielupe, among Garozas, Prohorova and Neretas streets, foreseeing investments in the amount of 12.5 million euros.

As the performance indicators of industry, wholesale and retail sectors in Jelgava remain high, increasing freight transport flow, the importance of high-quality transit roads is a priority - in 2019, the reconstruction of the Platone Bridge in Miera Street was completed, as well as large-scale reconstruction works of the Loka Highway is still in progress, thus improving the existing transit and freight transport routes.

Along with the improvement of the business environment, it is crucial to develop the potential of knowledge and innovation, to keep up with the requirements of the labor market and the needs of students. In 2019, we were the first in the country to implement educational reform by optimizing the network of municipal educational institutions and determining the specialization of each school to promote high quality education. In September 2019, the students of Jelgava State Gymnasium started the new school year in a fully modernized school. Also, the stadium of Jelgava Secondary School of Technology and the sports field near Jelgava 4th Primary School were reconstructed.

We are proud of our award winning buildings in the "Construction Award of the Year 2019" and "Best Building of the Year in Latvia 2019" - 1st place in the nomination "Wooden Building" - open-air concert hall "Mītava" on Pasta (Post) Island and nomination "Restoration"- renovated wooden building at Vecpilsētas Street 14, Jelgava.

The city is developing and requires more and more intellectual resources – young students hungry for knowledge and willing to learn, entrepreneurs, smart and provident. Change is the driving force of development and is the key to Jelgava's success - to be able to foresee one step ahead of events, to undertake initiative and responsibility.

I invite you to get acquainted with the development of the city in the latest edition of "Jelgava in numbers" for new discoveries and opportunities!

Andris Rāviņš

Chairman of Jelgava City Council


About Jelgava

Jelgava is fourth largest city in Latvia by population and fifth by the territory.

- The total area is $60,3 \text{ km}^2$ of which:
 - $2,72 \text{ km}^2$ are covered by water
 - 1,62 km² are covered by parks
 - 12,64 km² are covered by forests

Distance:

Jelgava - Riga	42 km
Jelgava - Vilnius	295 km
Jelgava - Tallinn	350 km
Jelgava - Moscow	1053 km
Jelgava - Stockholm	482 km
Jelgava - Berlin	1221 km
Jelgava - Vienna	1403 km





Jelgava Large Coat of Arms

As approved by the National Heraldry Committee on the 24th of November, 2016, the Large Coat of Arms of Jelgava depicts two silver lions with heads looking backwards, red tongues and golden crowns, holding shield with Coat of Arms of Jelgava, standing on the silver base.

Coat of Arms

Jelgava is the only city in Latvia that contains the country's small coat of arms within its coat of arms. The city received the coat of arms at the same time as it received city rights, in 1573. Thefirst coat of arms depicted a crowned stag head on a raspberry red field; the current coat of arms contains an elk head on a crimson field.

Flag

The City flag was approved on October 28, 1938. It is devided in two similar parts: dark blue on top and red on bottom. In the center of the flag Jelgava Coat of Arms is placed.

wa

In 2012 Jelgava City logo was approved. The logo is made up of a contour of an elk head and the word "Jelgava". The large antlers symbolize the rich historical experience and value of the city.

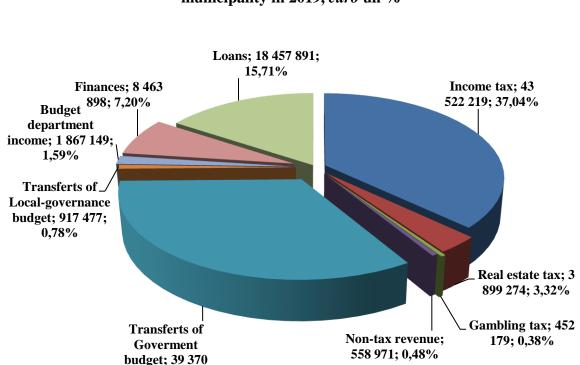
Jelgava is the only city in Latvia, whose coat of arms also heraldically depicts the small coat of arms of the country, which makes the official symbolism of Jelgava heavy and its use solemn. For everyday use, a lighter and more attractive city logo has been created, which stylizes the elk's head and the name of the city. The large and branched horns of the Jelgava logo elk symbolize the historical value and experience of the city.

On March 20th 2012 Jelgava city logo and motto were registered in the Patent Office of the Republic of Latvia as the trademark.

The greatest value of the city of Jelgava is the people who live, study and work here - for their personal and city growth. Therefore, everyone here has the opportunity to find an area in which he wants to work, gain knowledge and skills, develop professionally and express himself creatively. These are growth opportunities from preschool to seniors.

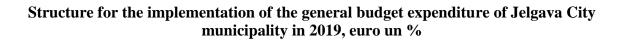
We, inhabitants of Jelgava, are growing together with our city, by giving it our special and invaluable contribution. The joint work of inhabitants is the foundation for a better future and beautiful today. People of Jelgava have achieved stable growth and welfare of the city.

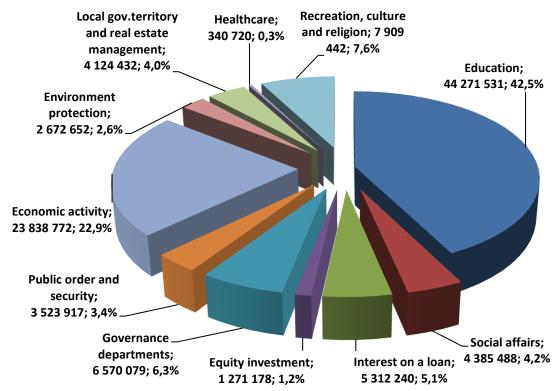




Structure for the implementation of revenues of the general budget of Jelgava city municipality in 2019, *euro* un %

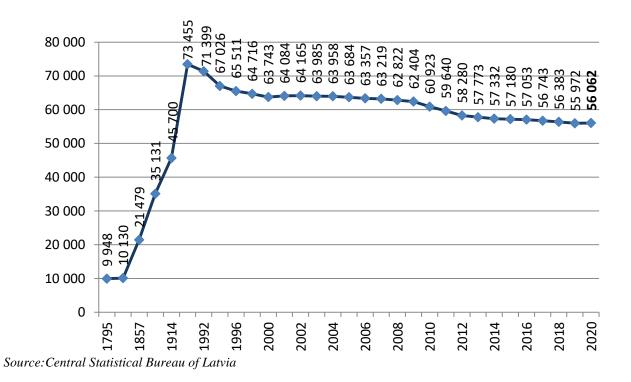
284; 33,50%

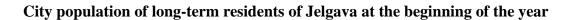




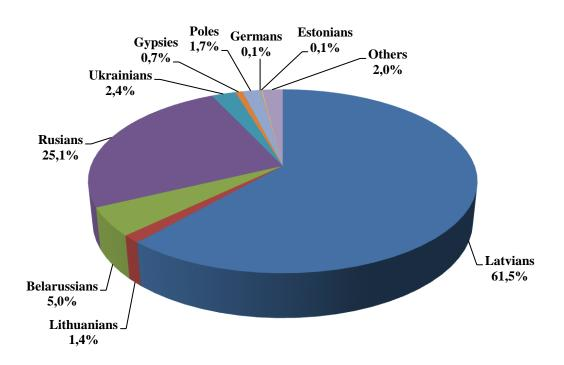
Source: Jelgava City municipality information

Source: Jelgava City municipality information

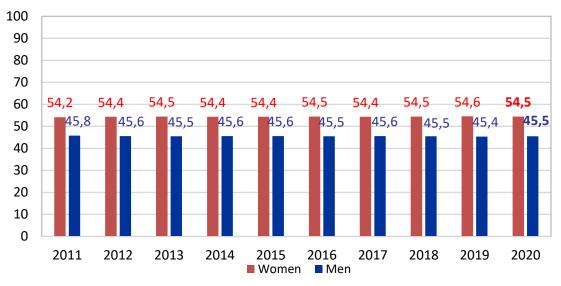




Ethnic makeup at the beginning of 2020, %

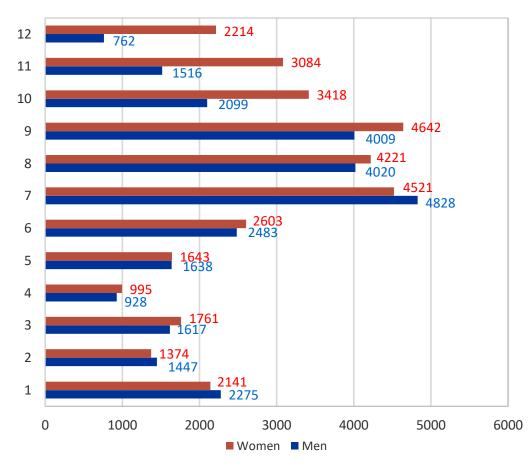


Source: Central Statistical Bureau of Latvia



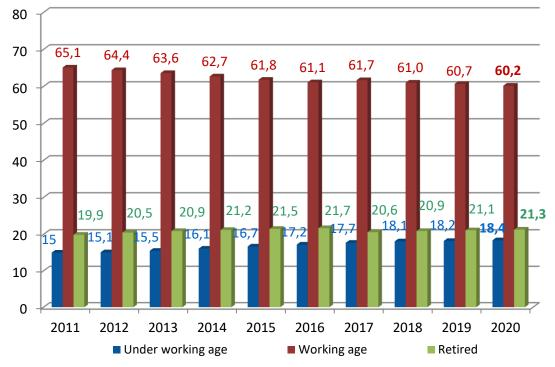
Jelgava population, gender structure 2011 - 2020, %

Source: Central Statistical Bureau of Latvia



Jelgava population gender/ age structure on Jan 1, 2020

Source: Jelgava City municipality information



Jelgava city population shown in under working age, in working age and retired proportion, 2011 - 2020,%

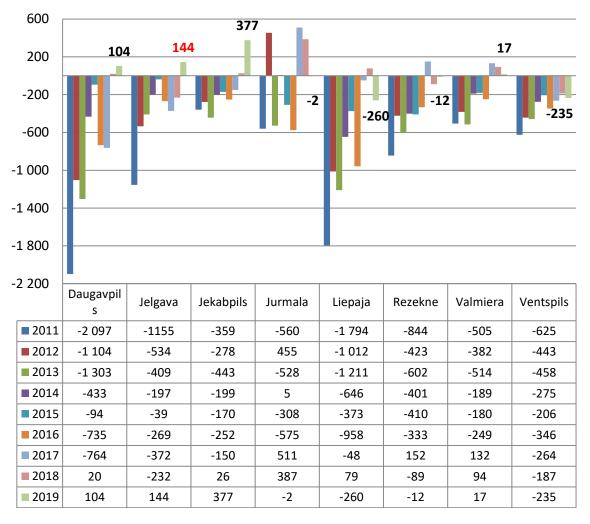
Veen	Depender	ncy ratio
Year	Jelgava	Latvia
2011	536	558
2012	553	572
2013	571	583
2014	596	598
2015	619	613
2016	637	625
2017	621	608
2018	638	621
2019	648	632
2020	660	643

Dependency	ratio ¹ in	Jelgava a	nd Latvia at	t the beginning	g of the year
Dependency	I allo III	u u u u u	ia Datria at		, or the year

Source: Central Statistical Bureau of Latvia

Source: Central Statistical Bureau of Latvia

¹ The total demographic dependency ratio is the ratio of the combined youth population and senior population to the working-age population. It is expressed as the number of "dependents" for every 1000 "workers":



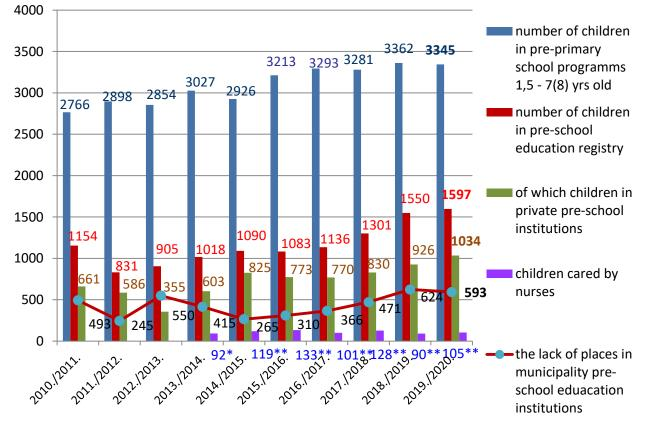
Net migration rate in the largest Latvian cities (except Riga), 2011.-2019.g.

Source: Central Statistical Bureau of Latvia

The rate of natural increase in largest Latvian cities (except Riga) in 2011-2019

in 2011-2019									
				Per 1000	inhabitant	8			Natural
	2012	2013	2014	2015	2016	2017	2018	2019	increase in 2019
Latvija	-3,2	-4,1	-3,4	-3,3	-3,4	-4,1	-0,5	-4,7	-8933
Daugavpils	-5,0	-5,5	-6,2	-5,7	-6,3	-6,9	-8,1	-8,1	-662
Jelgava	0,1	-0,6	0,8	-1,5	-0,7	0,2	-3,2	-1,0	-54
Jekabpils	-2,9	-5,1	-2,2	-4,4	-3,8	-3,3	-6,3	-4,5	-98
Jurmala	-2,9	-4,1	-2,2	-3,2	-0,02	-0,9	-2,7	-1,3	-63
Liepaja	-3,0	-4,6	-2,2	-1,7	-3,3	-3,1	-4,6	-2,2	-150
Rezekne	-4,1	-6,9	-7,8	-7,5	-6,6	-6,0	-8,9	-7,1	-195
Valmiera	-1,9	-2,4	-1,5	-0,2	-1,7	-1,3	-0,9	-4,0	-92
Ventspils	-4,3	-5,5	-3,5	-4,6	-5,5	-7,0	-12,6	-7,0	-236

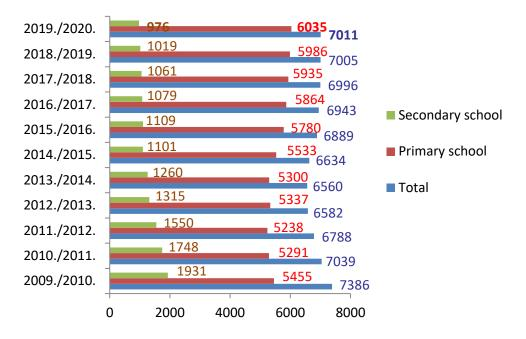
Source: Central Statistical Bureau of Latvia



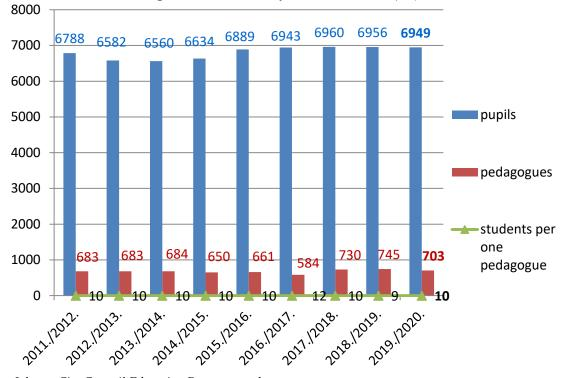
Number of children and lack of pre-primary schools places to child ratio in Jelgava city in 2010./2011. - 2019./2020.

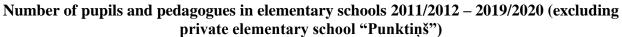
* number of children cared by nurses 01.12.2014. ** number of children cared by nurses June, 1 Source: Jelgava City Council Education Department data

Number of children in Jelgava primary and secondary schools in 2009/2010 - 2018/2019



Source: Jelgava City Council Education Department data





Source: Jelgava City Council Education Department data

Number of 1	nunils in Primar	y and Secondary	schools (1st to	12th grade)
Trumper of j	pupus m i i mai	y and Secondary	20110012 (121 10	12m graue)

Educational institution	Number of pupils Sept 1, 2018	Number of pupils Sept 1, 2019	Increase/ Decrease
Jelgava Technical School	786	942	+156
Jelgava State Gymnasium	710	752	+42
Jelgava Secondary School No.4	1249	1295	+46
Jelgava Secondary School No.5	586	793	+207
Jelgava Secondary School No.6	535	703	+168
Jelgava Spīdola Gymnasium	501	529	+28
Jelgava Elementary School No.2.	627	0	-627
Jelgava Centre Primary school	602	666	+64
Jelgava Elementary School No.4.	952	990	+38
Jelgava Primary School "Valdeka" - development centre	134	154	+20
Jelgava Pauls Bendrups Primary School	137	125	-12
Jelgava Night School (Secondary)	137	0	-137
Private School "Punktiņš" named after Lazdiņa	49	62	+13
TOTAL	7005	7011	+6

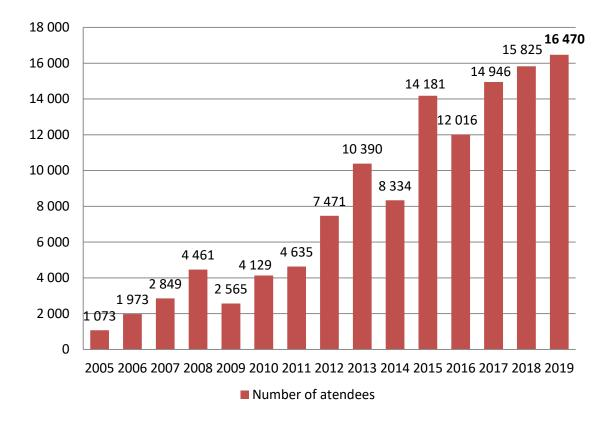
Source: Jelgava City Council Education Department data

Grades in Final Exams (12th grade), including Jelgava Night School and Professional educational establishments in 2019

Subject	City	Country
Russian (a foreing language)	71%	75%
Biology	58%	57%
Chemistry	61%	63%
Physics	35%	38%
Latvian language	50%	50%
English language	65%	63%
Mathematics	29%	33%
Latvia and World history	39%	41%

Source: Jelgava City Council Education Department data

Attendance of the seminars organized by Competence Development Center of the Zemgale Region, 2005 - 2019

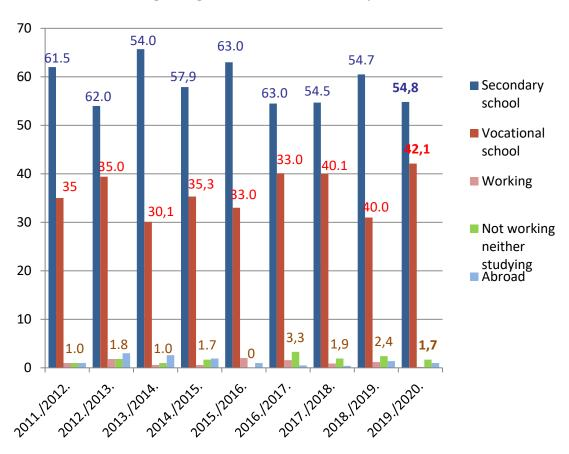


Source: Data from the Competence Development Center of the Zemgale Region

Graduates	Students				
	Educational institution	Number	%		
	Secondary school	320	54,8		
	Professional secondary school: incl.	246	42,1		
	Jelgava Professional School	27	4,6		
584	Jelgava Technical School	99	17,0		
	Working	1	0,2		
	Are not working, neither studying	10	1,7		
	Abroad	6	1,0		
	No data	1	0,2		

Choice of 9th grade graduates in 2019, after the Elementary school

Source: Jelgava City Council Education Department data



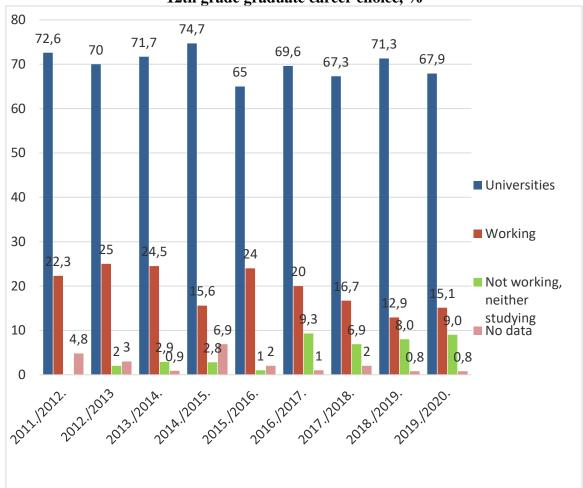
9th grade graduate choice between job or studies %

Source: Jelgava City Council Education Department data

Graduates	Students				
	Universities, incl.	Number	%		
	Latvia University of Life Sciences and Technologies	265	67,9		
	Vocational education programms (Level 1)	69	17,7		
390	Vocational education programms	23	5,9		
	Working	5	1,3		
	Abroad	59	15,1		
	Not working, neither studying	17	4,4		
	No data	18	4,6		

Choice of 12th grade graduates in 2019, after the Seconday school

Source: Jelgava City Council Education Department data



12th grade graduate career choice, %

Source: Jelgava City Council Education Department data

Group No.	Qualification	Qualified	Graduates total
	State budg	et group	
401	Car mechanic	21	23
402	Furniture carpenter	5	5
404	Finishing work technician	9	9
405	Hospitality specialist	24	24
406	Customer care specialist	23	23
408	Computer system technician	23	23
409	Engineer communications technician	10	10
410	Programming technician	20	20
	Total:	135	137
	EU Social Fund (E	CSF) programm:	
107	Car mechanic	14	14
232	Gas metal arc welder (MAG)	7	7
231	Carpenter	4	4
	Total:	25	25
	Requiring paymen	ıt (Skaistkalne)	
227	Filling clerk	5	5
	Total:	5	5
	Studying in penitentiary establishmen	ts (Professional education	n programms)
112	Electrician	14	15
	Hand arc welder (MMA); gas metal arc		
113	welder (MAG)	14	14
114	Carpenter	13	14
	Hand arc welder (MMA); gas metal arc		
115	welder (MAG)	13	13
117	Hand arc welder (MMA); gas metal arc welder (MAG)	17	17
118	Electrician	19	19
119	Electrician	9	9
120	Information input operator	16	17
120.a	Information input operator	10	13
121	Car mechanic	13	15
122	Operator of woodworking equipment	13	14
123	Electrician	13	14
124	Decoration work worker	10	11
124.a	Decoration work worker	6	10
125	Decoration work worker	11	11
126	Hand arc welder (MMA); gas metal arc welder (MAG)	14	15
	Subtotal:	205	221
	Total in school:	370	388

Jelgava Vocational School graduates and those who qualified study programm, Year 2018/2019

* 18 out of 388 graduates did not gain qualification, that means they have graduated the school with the note of incomplete study programe

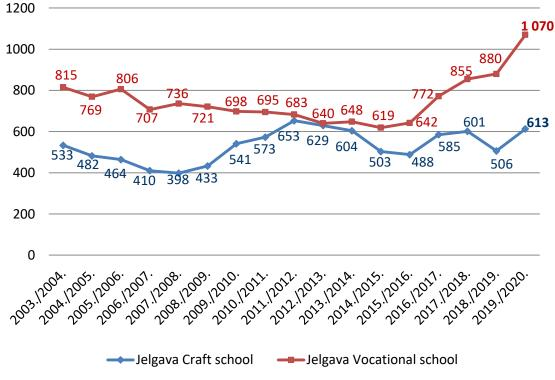
Source: Jelgava Technical School

Jelgava Crafts School gradute and those who qualified study programe, Year
2018/2019

No.	Profession	Graduates
	After grade 9	
1.	Cook	10
2.	Hairdresser	16
3.	Confectioner	14
4.	Bread and flour confectionery specialist	12
5.	software-operated metalworking table specialist	9
6.	Cook's helper	14
7.	Locksmith for mounting works	8
8.	Year 12 (leveling course)	29
	After grade 12	
9.	Hairdresser	17
10.	Make-up artist	13
11.	Manufacture of rug trade products	14
12.	Hairdresser	20
13.	Confectioner	6
14.	Gas metal arc welder (MAG)	29
15.	Cook	26
16.	Cook's helper	6
17.	Accountant	13
18.	Clothing designer	6
	TOTAL	259

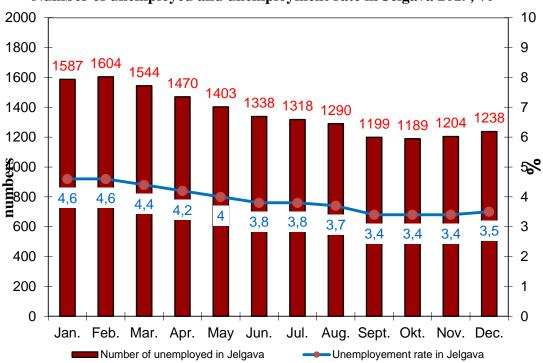
Source: Jelgava Professional School

Number of students in Jelgava Vocational School* and Jelgava Crafts School in 2003/2004-2019/2020



^{*} excluding students in penitentiary establishments

Source: Jelgava Vocational School and Jelgava Crafts School



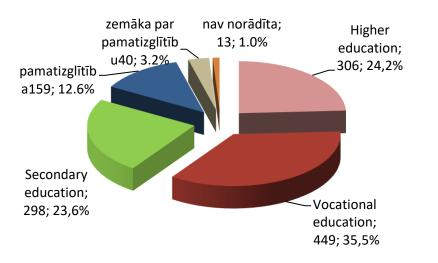
Number of unemployed and unemployment rate in Jelgava 2019, %

Number of registered unemployed by gender and problem groups in 2018-2019

	Number of	er of By gender		Problem groups			
Year	registered unemployed	Women	Men	Long-term unemployed (>1 year)	Disabled unemployed	Young people aged 15–24	Pre- retirement unemployed
31.12.2018.	1169	676	493	103	125	89	181
31.12.2019.	1265	685	580	77	154	62	190

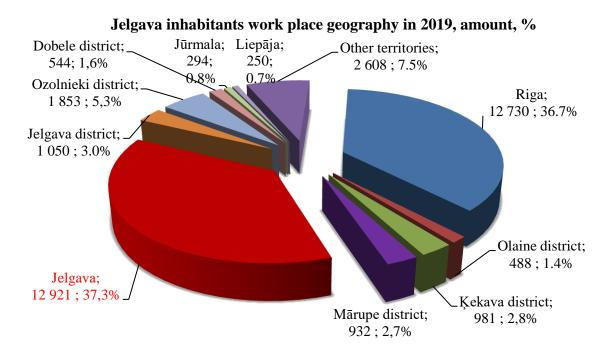
Source: State Employment Agency

Number of registered unemployed by the level of education, beginning 2020, %



Source: State Employment Agency

Source: State Employment Agency



Source: State Revenue Service

Number of employed Jelgava inhabitants, including employed in Riga and Jelgava 2017-2019

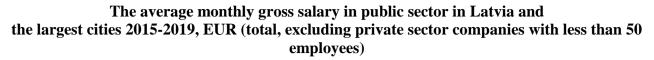
	2017	2018	2019
Employed Jelgava inhabitants, incl.	31 921	32 510	34 651
Employed in Jelgava	12 120	12 263	12 921
Employed in Jelgava	11 908	12 055	12 730

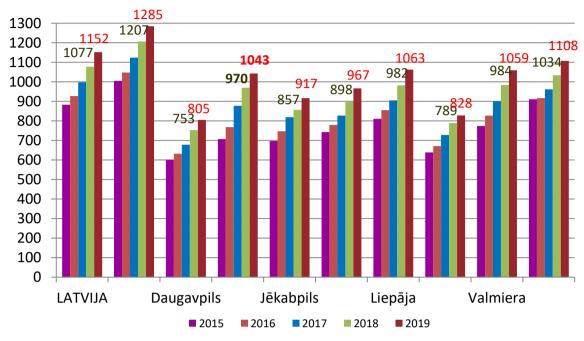
Source: State Revenue Service

Number o	f employees	working in	Jelgava.	2018-2019

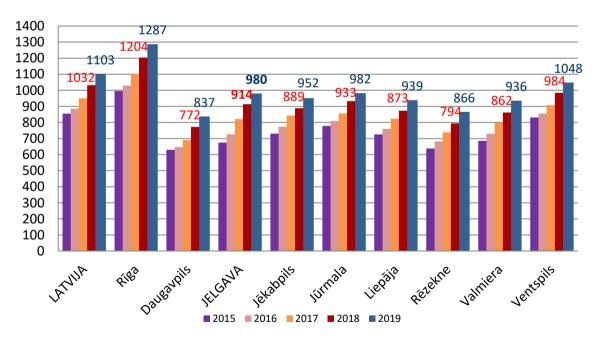
Employee's declaired address	Number of employees in 2018	Number of employees in 2019
Rīga	1573	2409
Olaine district	153	172
Jelgava	12 263	12 921
Jelgava district	3736	3998
Ozolnieku district	1179	1301
Dobele district	548	586
Including Dobele	201	179
Tērvete district	158	148
Auce district	136	206
Bauska district	159	178
Including Bauska	57	141
Jūrmala	131	118
Tukums district	114	147
Other territories	2307	2595
TOTAL	22457	25 099

Source: State Revenue Service



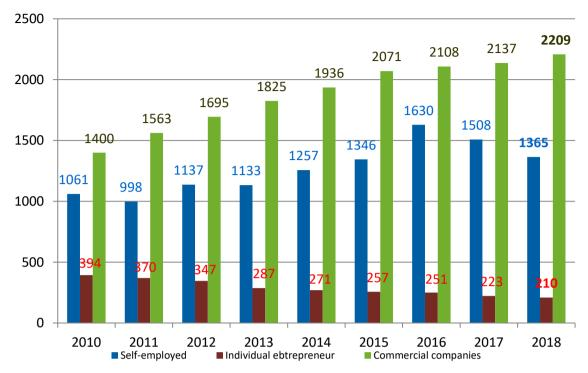


Source: Central Statistical Bureau of Latvia



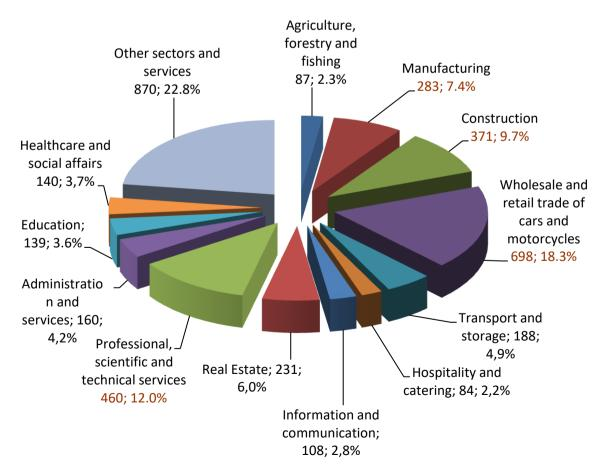
The average monthly gross salary in public sector in Latvia and the largest cities 2015-2019, EUR

Source: Central Statistical Bureau of Latvia



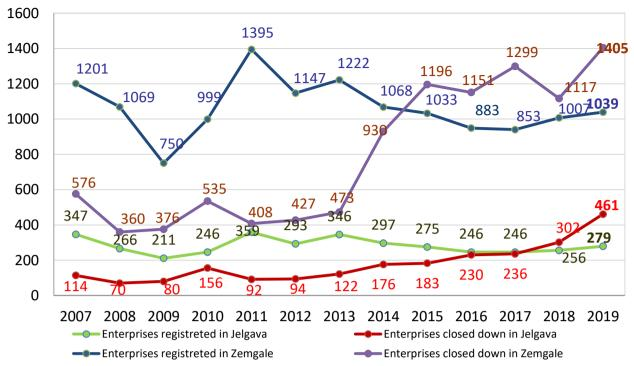
Number of enterprises by form of entrepreneurship in Jelgava in 2010-2018

Source: Central Statistical Bureau of Latvia



Number of enterprises by type of activity in Jelgava, 2018

Source: Central Statistical Bureau of Latvia



Number of companies registered and closed down in Jelgava and Zemgale in 2007-2019

Source: "Lursoft" Ltd database

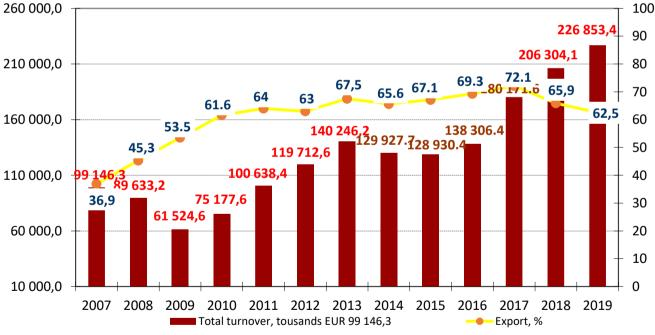
	Companies with the fargest turnover in seigava in 2017					
Nr	Company	Industry	Turnover, EUR	Compared with 2017	Employees	
1.	"Elagro Trade" Ltd	Grain, seed, tabacco and fodder wholesale	158 933 237	55%	66	
2.	"Agerona" Ltd	Grain, seed, tabacco and fodder wholesale	90 035 867	35%	17	
3.	JSC "PET Baltija"	Recycling	37 221 701	7%	24 0	
4.	"AKG THERMOTECHNIK LETTLAND" Ltd	Production of parts and supplies for motor vehicles	33 047 007	-5%	28 5	
5.	"Piena Partneri" Ltd	Wholesale of milk, dairy products, eggs and edible fats and oils;	24 616 871	8%	2	
6.	"Baltyre Fincom" Ltd	Wholesale of car parts and accessories	22 526 063	-4%	1	
7.	"Avena Nordic Grain" Ltd	Grain, seed, tabacco and fodder wholesale	21 216 790	6,61 times	2	
8.	"Transportbetons MB" Ltd	Manufacture of ready-mixed concrete	18 614 129	14%	86	
9.	"Fortum Latvia" Ltd	Electricity production	17 903 030	-6%	31	
10.	"Baltyre Latvia" Ltd	Car parts wholesale	12 725 045	1%	19	
11.	"JELGAVAS PILSĒTAS SLIMNĪCA" Ltd	Healthcare, social affairs, coordination and regarding	11 955 722	15%	49 2	
12.	"JELGAVAS TIPOGRĀFIJA" Ltd	Printing and typography	11 659 953	2%	16 3	

Companies with the largest turnover in Jelgava in 2019

Projects

Nr	Company	Industry	Turnover, EUR	Compared with 2017	Employees
13.	"Fortum Jelgava" Ltd	Steam and conditioning system services	9 704 215	-3%	40
14.	Cross Timber Systems Ltd	Producing of softwood layers and wood panel; Manufacture of carpentry and carpentry products	9 092 007	6%	56
15.	"Slimnīca "Ģintermuiža"" State Ltd	Hospital workroom	8 738 771	32%	52 1
16.	"UNIVERSĀLS LTD" Ltd	Car service and repair, automotive, car re-construction, trailer production	8 094 404	8%	84
17.	MCM Timbers Ltd	Wholesale of woodwork, building materials, sanitary appliances	7 735 151	-7%	14
18.	"Pēterkoks" Ltd	Timber and constrction materals, wooden containers production, production of construction materials	7 245 723	-4%	15
19.	"Fero M" Ltd	Recycling of sorted materials	6 482 291	-4%	24
20.	"Asmens&KO" Ltd	Road freight transport	6 442 435	4%	85

Source: "Lursoft" Ltd database (enterpreneurs whose financial information for year 2019 is available on 24th August 2020)



Turnover and exports of processing industry in Jelgava during the period from 2007-2019

Source: Central Statistical Bureau of Latvia

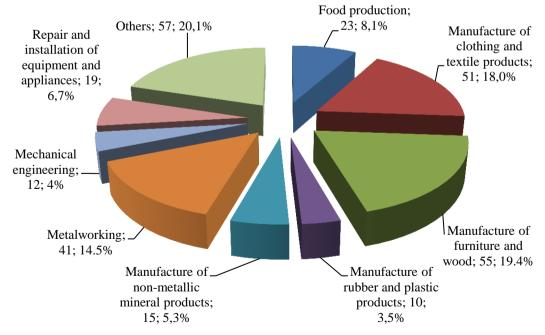
TOP 20 manufacturing companies in Jelgava, 2019 (alphabetical order)

Company name	Industry	Turnover, EUR	Number of employees
"AB Baltic Investment" Ltd.	Manufacture of metal structures and components; wire products, circuits and spring production	1 776 155* 🗸	67 🖖
"AKG Thermotehnik Lettland" Ltd.	Production of parts and supplies for motor vehicles	33 047 007 🗸	285 🛧

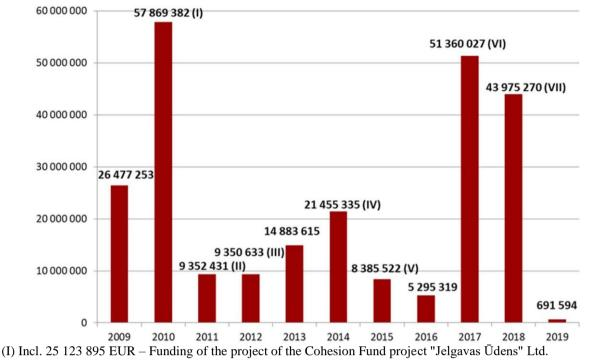
Company name	Industry	Turnover, EUR	Number of employees
"Chocolette Confectionary"Ltd. Manufacture of confectionery pr		2 634 095 🗸	87 🗸
"Cross Timber Systems" Ltd.	Veener and wooden panel production	9 092 007 🛧	56 🗸
"Evopipes" Ltd.	Manufacturing of plastic plates, sheets, tubes and profiles	28 615 676 🛧	105 🛧
"Flora" Ltd.	Sawmilling and impregnation	3 284 660 🛧	106 🛧
"Haugaard Baltic" Ltd.	Manufacture of metal structures and parts of structures	5 661 379 🛧	57 🛧
"Jelgavas Dzirnavas" Jsc	Production of grain milling products	2 514 950 🛧	34
"Jelgavas Tipogrāfija" Ltd.	Printing and typography	11 659 953 🛧	163 🛧
"Latvijas Piens" Ltd.	Milk processing and cheese production	27 385 540 🕹	75 🖖
"Locitech Production" Ltd.	Mechanical processing	6 479 856*♥	96 🤟
"Luwo" Ltd.	Manufacturing of furniture	5 523 395♥	171 🖖
"Marks M" Ltd.	Manufacture of matrasses	2 591 802 🖖	85
"Mitau Prefab" Ltd.	Titau Prefab" Ltd. Manufacture of concrete products for construction		64 🛧
"Mitau Steel" Ltd.	Manufacturing of metal structures and components	6 240 257 🗸	71 🖊
"SFM Latvia" Ltd.	Manufacturing of metal structures and components	5 537 013 🗸	76 🕹
"Transportbetons MB" Ltd.	Manufacture of finished concrete mixtures	18 614 129 🛧	86
"TS Rīga" Ltd.	Metal forging, pressing, stamping and flatting; powder metallurgy	2 660 748 🛧	39
"Univerāls LTD" Ltd. Car service and repair, automotive, car re-construction, trailer production		8 094 404 🛧	84 🛧
"Zn metals" Ltd.	Processing and coating of metal surfaces	8 116 275* 🛧	100 🛧

Source: Central Statistical Bureau of Latvia, Lursoft (* On 24.08.2020. Lursoft data base provides data about 2018

Number and share of registered companies in manufacturing industries in Jelgava in 2018



Source: Central Statistical Bureau of Latvia



Investments attracted by municipality and municipal establishments 2009 -2019, EUR

(II) Incl. 1 718 037 EUR – Funding of "Jelgavas Komunālie pakalpojumi" Ltd.

(III) Incl. 1 958 501 EUR - Financing of the Cohesion Fund project of "Jelgavas Ūdens" Ltd.

(IV) Incl. 15 524 113 EUR - ERDF project of Jelgava Vocational school and 1 995 741 EUR funding of the project of Fortum Jelgava Cohesion Fund.

(V) Incl. 2 332 048 EUR - "Jelgavas Ūdens" Ltd and 2 860 598 EUR - Fortum Jelgava Cohesion Fund project funding

(VI) Incl. 23 399 362 EUR - Funding of the project of the Cohesion Fund project "Jelgavas Ūdens" Ltd. And 2 142 118 EUR "Jelgavas pilsētas slimnīca" Ltd financing of ERDF project

(VII) Incl. 2 650 525 EUR funding of two project of Fortum Jelgava Cohesion Fund

Source: Jelgava City Council

Funding attracted by Jelgava City municipality and its institutions in 2019 in

the form of projects according to municipality functions, EUR

Education	531 175
Culture	57 338
Healthcare	49 681
Enterpreneurship promotion	50 000
Integration of society	2300
Tourism	1100
TOTAL	691 594

Source: Jelgava City Council

Project name	Total project funding, EUR	Invested in 2019, EUR
Improvement of study environment in Jelgava State gymnasium and Jelgava Technological High school	13 628 570	6 964 563
Reconstuction of Loka magistrale in section from Kalnciema road to Jelgava city administrative boundary	21 679 350	8 408 099
Arrangement of technical infrastructure for bussiness development in degraded areas. Stage 1	10 140 983	4 495 773
Incresement of energy efficiency in Jelgava city municipality preschool education institution "Spriditis"	1 285 728	242 577
Infrastructure improvement and modernisation of study environment of Jelgava Craft School. Stage 2	5 003 649	3 551 593
Reconstruction and annex to Jelgava city municipality building in Zemgales prospekts 7. Stage 1 and 3.	2 411 915	1 174 064
Increasing of energy efficiency in Jelgava city municipality building in Zemgales prospekts 7. Stage 2.	1 328 951	911 422
Preservation and development of a major cultural heritage for the improvement of cultural tourism supply in the Zemgale region	3 190 872	1 582 545
Design and construction of covered roof and side of open-air concert hall	2 887 191	585 976
Construction of the rowing base, Stage I "Lielupa coast reinforcement in Pils (Castle) Island, Jelgava"	1 067 464	261 162
Rebuilding the bridge over the Platon River in Miera Street, Jelgava	1 885 240	1 577 148
Implementation of health and disease prevention activities in Jelgava. Stage 1.	638 023	220 605
Improvement of environmental risk management resources in the frontier region for effective environmental protection measures (DERMR)	282 314	124 942
Improvement of the services available in the City citizen card in Jelgava and Šiauliai (e-Card)	584 230	11 903
Improvement of technical equipment and operative services speciālists in the border region of Latvia and Lithuania	570 232	459 969
International cultural tourism road "Baltu ceļš"	117 850	2490
KNOW HOW and ACT	333 175	75 658
Open the heart to Zemgale	392 999	70 552

Projects under which the largest investments were made in 2019

Source: Jelgava City Counci

		Issu	ed building permi	ts (number)	Acce	pted into ser	vice (number)
Nr	Buildings	Total	New buildings	Reconstruction, renovation	Total	New buildings	Reconstruction, renovation
	Total buildings (I+II)	272	194	78	145	95	50
Ι	Buildings	222	157	65	108	70	38
1.	Residential buildings	132	86	46	70	39	31
1.1.	Individual houses	125	82	43	67	37	30
1.2.	Two apartment houses	4	4	-	1	1	-
1.3.	Three or more apartment houses	3	-	3	2	1	1
2.	Nonresidental buildings	90	71	19	38	31	7
2.1.	Factories	22	12	10	5	1	4
2.2.	Stores (retail objects)	9	7	2	3	3	-
2.3.	Others	59	52	7	30	27	3
Π	Engineering structures (II)	50	37	13	37	25	12
1.	Roads, streets, squares	21	11	10	6	4	2
2.	Gas distribution systems	9	9	-	3	3	-
3.	Main transmission and electrical distribution lines	3	2	1	4	-	4
4.	Aqueducts, irrigation and amelioration hydroconstructions	1	-	1	1	-	1
5.	Local buildings for supplies of cold and hot water	10	10	-	11	8	3
6.	Other, not previously classified, civil engineering	6	5	1	12	10	2

Buildings accepted into service and building permits issued in 2019

Source: Jelgava City Council

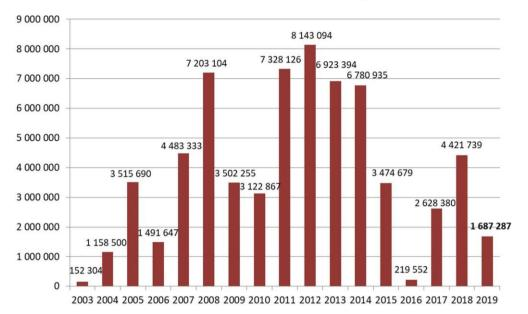
The most important objects accepted into service in 2019 in Jelgava

Nr	Address	Customer. Object
1.	Filozofu iela 50	Jelgava City Municipal Institution "Jelgava Education Management", renovation of Jelgava 2nd Boarding School, new building of a gym with rehabilitation rooms, improvement of the site, Stage 2, 3
2.	Paula Lejiņa iela 2	Latvian University of Life Science and Technologies, redevelopment of the building of the LLU Production Training Centre and new building of a technical holding, Stage I
3.	Siena ceļš	Construction of "Jelgava water"Ltd., building site "Water supply and sewer Siena Road, Stage 9"
4.	Blaumaņa iela 10, Dobeles 12, Blaumaņa 8, Dobeles 10, Dobeles iela 8, Stacijas 5, Stacijas 5B, Rūpniecības iela 4, Mātera 63, Kr. Barona 12, Dobeles iela 13A, Rīgas 48B, Brīvības bulvāris 39, Kristapa Helmaņa iela 7, Paula Lejiņa 3, Paula Lejiņa 2	"Fortum Jelgava", energy efficiency improvements in the electricity transmission and distribution systems, Jelgava (Stage 2)
5.	Kārklu iela 6	"Football Club Jelgava", FC Jelgava two stadiums and their infrastructure design on Kārklu Street 6, Jelgava, Stage I

Construction

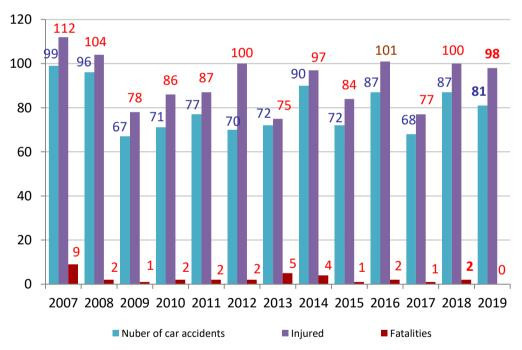
Nr	Address	Customer. Object
6.	r.Dobeles 86	"Nameja māja" Ltd., multi-apartment building
7.	s.Viskaļu 95	"Locitech Production" Ltd, construction of production building
8.	s.Rūpniecības 73A	"Fortum Jelgava" Ltd, energy supply reconstruction of the cogeneration plant's fuel supply system in Industrial Street 73A, Jelgava
9.	s.Zvejnieku, s.Zvejnieku 10, Meiju ceļš 6, s.Zvejnieku 13, s.Zvejnieku 15, s.Lapskalna, s.Lapskalna 43, s.Lapskalna 22	Construction of "Jelgavas ūdens" Ltd., "Sealing from Zvejnieku Street, Jelgava, Stage 32 (Zvejnieku Street 10 to Lapskalnu Street 22)"
10.	r.Ziediņu un r.Jaunais	Extension of water supply networks to Ziediņu Road and Jaunais Road in Jelgava, Evopipes Ltd. plant to meet fire-fighting requirements
11.	r.Lietuvas 2A	"Linco Energy"Ltd., Fuel and auto gas station with shop for construction on Lietuvas šoseja 2A
12.	s.Sporta 5	Zoja Vaščenko, a warehouse with an office building
13.	r.Dobeles 100A	Jelgava city municipality authority "Jelgava City Library" "Miezite Library", redevelopment
14.	s.Pulkveža O.Kalpaka 34A	Jelgava City Council, redevelopment of the sports stadium on Pulkveža Oskara Kalpaka Street 34A, Jelgava
15.	s.Pilssalas 8, s.Pilssalas 12	Jelgava City Council, "Reinforcing the shore of Lielupa in Pilssalā, Jelgava", construction on Pilssalas Street 8, Jelgava and Pilssalas Street 12, Jelgava
16.	r.Kadiķu, s.Kadiķu 9A	"Astoņas kļavas GR" Ltd, construction of the decomposing pipeline on the Kadiķu Road, Kadiķu Road 9A
17.	r.Lietuvas 27	Latvenergo Jsc, 330/110/20/10kV substation No 40 "Viskaļi" 110 kV redevelopment of swichgear, Lietuvas šoseja 27, Jelgava
18.	s.Satiksmes 29	Circle K Latvia Ltd, reconstuction of refuel station
19.	s.Rūpniecības 73A	"Fortum Latvia" Ltd., Heat energy storage plant on Rūpniecības Street 73A, Jelgava (Water reservoir (replacing fossil fuel heat source to increase the share of heat produced from renewable energy sources in Jelgava district heating) in Rūpniecības Street 73A, Jelgava
20.	s.Dzirnavu	"Jelgavas Ūdens" Ltd., Water and Sewer in Dzirnavu Street, Stage 18
21.	Meiju ceļš 35A	"Jelgavas nekustamā īpašumu pārvalde" Ltd., reinforcement of the attenuated outer wall sections in a multi-apartment house
22.	s.Kārklu, Lakstīgalu, Putnu, r.Pogu lauku	"Jelgavas ūdens" Ltd., "Water supply and sewer on the streets of Kārklu, Lakstīgalu, Putnu and Pogu, Stage 29." construction
23.	s.Uzvaras, s.Uzvaras 42, Loka maģistrāle 51, Loka maģistrāle, Loka maģistrāle 22, r.Strautu 1, r.Strautu 64, r.Bērzu, r.Bērzu 38, r.Strautu 72, r.Strautu 42, s.Lapskalna 22	Construction of "Jelgavas Ūdens" Ltd, "Sealing from Berzins Road KSS, Stage 33 (Loka maģistrāle no Bērzu road to Lapskalna street 22, Jelgava)"
24.	s.Garozas	Construction of "Jelgavas Ūdens" Ltd, Water Supplies and Sewers in Garoza Street, Stage 7
25.	r.Lietuvas 70	"1. Zemgales īpašumu aģentūra" Ltd., service station
26.	s.Aviācijas, Priežu, Zvaigžņu	"Water supply and sewer in the streets of Aviācijas, Priežu and Zvaigžņu, Stage 26th" construction
27.	s.Aizsargu, s.Staļģenes, r.Lediņu 20Vircava, r.Lediņu 24, Kārniņu mežs, r.Kārniņu, r.Lediņu 22B	"Real Estate of the Ministry of Agriculture"State Ltd., Reconstruction of State importance water wastes Vircava in city Jelgava and parish Vircavas, Elejas, Sesavas, Jelgava district
28.	s.Vecpilsētas 14 (s.Kr. Barona 50)	Jelgava City Council, redevelopment and restoration of the building on Vecpilsētas Street 14, Jelgava
29.	s.Tērvetes 6	Jelgava City Council, energy efficiency improvement in preschool "Sprīdītis"
30.	s.Mātera 44	Jelgava City Council, Renovation of Jelgava State Gymnasium
31.	blv.Brīvības 6	"Jelgavas pilsētas slimnīca" Ltd., Renovation of building block C
32.	Pasta sala 1	Jelgava City Council, construction of roof of an amphitheatre type open-air concert hall
33.	s.Miera	Jelgava City Council, Rebuilding the bridge over the Platone River in Miera Street, Jelgava

Source: Jelgava City Council



Finance allotted to reconstruction of streets in Jelgava 2003-2019, EUR

Source: Jelgava City Municipality



Road accident statistics in Jelgava, 2007 - 2019

Source: Central Statistical Bureau of Latvia

Video survailaince cameras in Jelgava and registreted infringements (2011 – 2019)

	2011	2012	2013	2014	2015	2016	2017	2018	2019
Video survailaince cameras in Jelgava	10	43	68	68	102	120	120	120	125
Registreted infringements	312	307	567	823	783	1843	1708	1504	1503

Source: Jelgava City Municipality

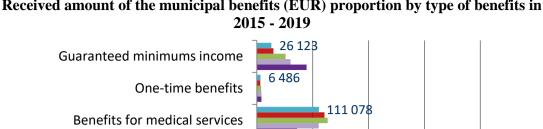


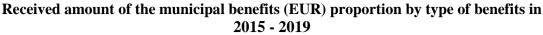
Number of doctors in Jelgava 2011 - 2019

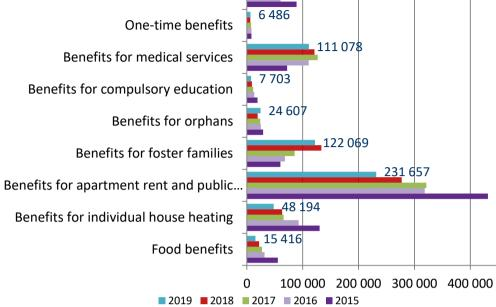
* doctors excluding dentists, with interns and rezidental doctors Source: Center for Disease Control and Prevention

Facts about health care in Jelgava on Jan 1, 2020

- Number of family doctors 43
- The number of registered patients per 1 general family doctor 1 573 (incl.320 children)
- Number of beds in Jelgava City Hospital 256
- Number of doctors in Jelgava City Hospital 95
- Number of nursing assistants and sanitarians in Jelgava city hospital 179
- The number of economic staff in the Jelgava City Hospital 153
- The number of patients admitted to Jelgava City Hospital 12 130
- Average duration of treatment in Jelgava City Hospital 5,65 dienas







Source: Jelgava City Council Social Affair Agency

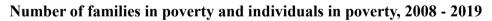
Nr	Benefits	Sum (EUR)			Number of families			Beneficiary			
		2017	2018	2019	2017	2018	2019	2017	2018	2019	
1.	Benefit for the care of a disabled child with severe functional disorders	11 869	12 012	8580	8	7	5	8	7	5	
2.	Childbirth benefit	72 541	52 716	54 296	647	502	601	669	519	612	
3.	Benefit for transport expenses for triplets	-	774	1548	-	1	1	-	3	3	
4.	Benefit for installing water meters for large families with many children	1719	1723	1515	26	23	23	133	131	137	
5.	Benefit to cover transport fare for politically repressed persons	-	9149	10 393	-	169	170	-	174	174	
6.	Benefit to cover transport fare for seniors	132 052	136 421	133 763	3 601	3906	3882	3 988	4338	4279	
7.	Benefit to cover transport fare for orphans	8 250	8778	8558	103	93	56	114	111	68	
8.	One-time benefit for peaople who reached age of 100 years	715	1001	572	5	7	4	5	7	4	
9.	Benefit for cattering in 5th-6th grade	1004	1087	1204	104	110	116	106	111	117	
10.	Benefit to cover the transport fare for pupils from families with low income	2830	2051	1472	125	98	62	188	142	84	
11.	Benefit for a person after jail release	3311	3483	2795	71	72	60	72	73	60	

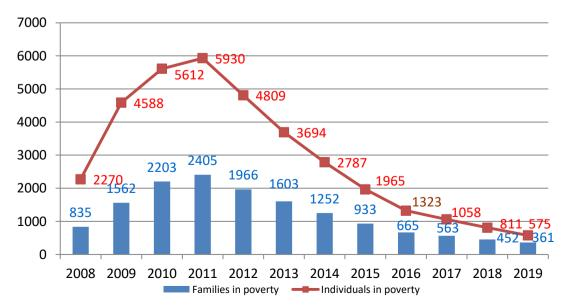
Other municipal social benefits, 2017 – 2019

Social affairs

Nr	Benefits	Sum (EUR)			Number of families			Beneficiary			
- 12		2017	2018	2019	2017	2018	2019	2017	2018	2019	
12.	Benefit for cattering in general educational establishments for large families	92673	107 946	117 973	561	661	733	860	998	1107	
13.	Benefit for cattering in preschool educational establishments for large families	241 571	265 125	303 526	604	647	690	866	936	1003	
14.	Benefit to cover charges of vocational education programs for large families	17 630	21 035	22 870	121	134	164	169	193	236	
15.	Allowance to cover the fare for pupils from large families	17504	20 728	22 819	693	778	860	1365	1560	1733	
16.	Benefits for foster families (school supplies, free materials at school and pre -school educational establishments)	3875	5037	4352	21	23	23	39	40	37	
17.	Funeral benefit	14976	19 383	14 283	-	87	76	72	87	76	
18.	Annual allowance for a politically repressed person (from 2016)	7080	7980	6960	231	261	228	236	266	232	
19.	Annual Rehabilitation benefit for Chernobyl nuclear power station disaster recovery	1800	2070	3650	72	69	73	72	69	73	
20.	Benefit to cover the training fee of the vocational orientation education programme for pupils from the families of guardians	-	-	170	-	-	2	-	-	2	
	Social benefits total:	631 400	678 499	721 299	-	7648	6347	8962	9765	8560	

Source: Jelgava City Council Social Affair Agency





Source: Jelgava City Council Social Affair Agency

	2010	2011	2012	2013	2014	2015	2016	2017	2018	2019
Number of attendance	320 966	242 810	231 771	292 397	325 356	477 271	401 018	506 580	531 719	442 454
Number of culture events	250	251	207	282	324	295	316	337	346	353

Number of culture events and number of visitors from 2010 – 2019

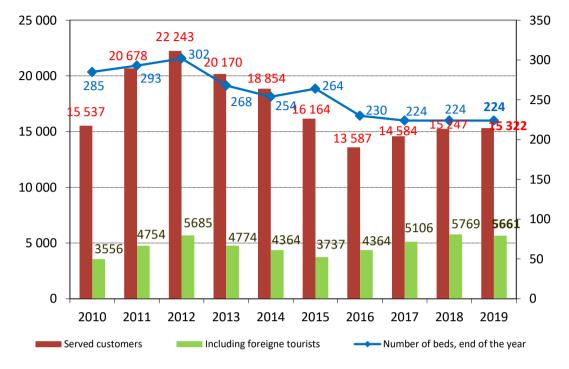
Source: Jelgava Municipality Establishment "Kultūra"

		M	ost attend	led events	s in Jelga	iva in pe	riod 2010	- 2019					
N	Attendants												
Name	2010	2011	2012	2013	2014	2015	2016	2017	2018	2019			
International Ice sculpture festival in Jelgava	47 000	45 089	40 000	41 000	42000	46 000	50 016	85 527	85 627	64 959			
Easter Walk in the park of Jelgava Palace	1 500	2 300	1 800	2 400	3 000	2 300	1 500	5 000	5000	5000			
Latvia Plant Days in Jelgava	8 500	12 000	13 500	14 000	15 000	15 000	15 500	15 600	16 000	16 000			
Jelgava City festival	17 500	22 600	22 600	23 500	22 329	142 160*	26 458	102 650	93 600	60 000			
International Sand sculpture festival in Jelgava	25 000	26 000	25 000	25 400	26 000	51 383	39 260	40 583	41 420	39 433			
International festival of Milk, bread and honey; Regatta of milk carton boats	18 000	21 500	22 000	23 000	25 500	32 000	30 000	31 000	32 500	32 500			
Independence day	15 000	16 000	21 000	25 000	23 671	29 848	18 000	28 850	44 428	38 000			
Metal festival			8 000	12 000	12 000	11 000	16 000	6 000	7000	6800			
Total:	132 500	145 489	153 900	166300	169 500	329 691	196 734	315 210	325 575	262 692			

Most attended events in Jelgava in period 2010 - 2019

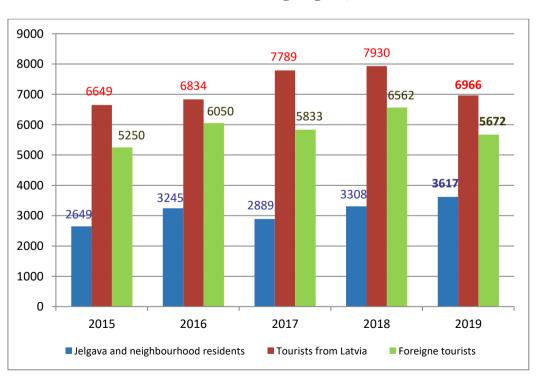
*Jelgava city 750-year anniversary event

Source: Jelgava Municipality Establishment "Kultūra"



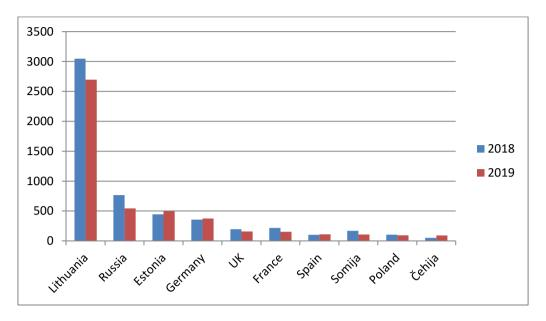
Number of served persons and number of beds in Jelgava hotels and other tourism establishments, 2010 - 2019

Source: Central Statistical Bureau of Latvia



Number of tourists visiting Jelgava, 2015 - 2019

Source: Jelgava Regional Touism Center



Number of foreign tourists visiting Jelgava, 2018-2019

Source: Jelgava Regional Touism Center

Most visited places in Jelgava 2019

Place	Tourism object	Number of visitors 2019	Changes from 2018, %
1.	Viewing tower and floodland medows on Pils	94 572	+72%
1.	(Castle) Island		
2.	Caramel workshop	34 000	+17%
3.	Jelgava Holy Trinity Church Tower	30 267	-13%
4.	Jelgava History and Art Musem of Geder Elias	21 191	+0,14%
5.	Museum in Jelgava Palace (Latvia University of	12 069	-4%
З.	Life Sciences and Technologies)		
6.	Rundale Palace history display- Tombs of the	4 479	+40%
0.	Dukes of Courland in Jelgava Palace		
7	Exhibition of Latvian Railway History Museum	3 231	-1%
7.	in Jelgava		
6.	Memorial Museum of Ādolfs Alunāns	2 653	-23%
9.	Firefighter exhibition	1 678	-19%
10.	Anru Motors Historical Vehicle Collection	1 000	JAUNUMS TOPĀ

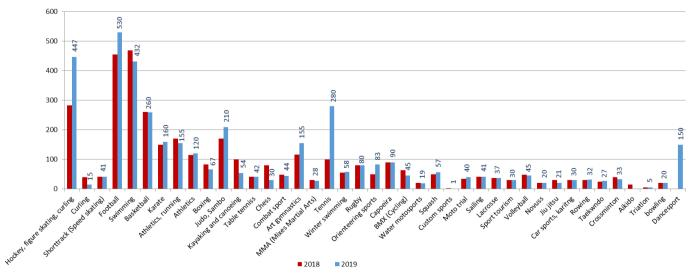
Source: Jelgava Regional Touism Center

2011	Events organized by the Sports Service Center	50	144		
2011	Competitions organized by sports clubs and sports schools	94	144		
2012	Events organized by the Sports Service Center	52	151		
2012	Competitions organized by sports clubs and sports schools	99	- 151		
2012	Events organized by the Sports Service Center	55	- 154		
2013	Competitions organized by sports clubs and sports schools	ports clubs and sports schools 99			
2014	Events organized by the Sports Service Center	57	150		
2014	Competitions organized by sports clubs and sports schools		156		
2015	Events organized by the Sports Service Center	60	164		
2015	Competitions organized by sports clubs and sports schools	ports schools 104			
2016	Events organized by the Sports Service Center	61	167		
2016	Competitions organized by sports clubs and sports schools	106	167		
2017	Events organized by the Sports Service Center	61	170		
2017	Competitions organized by sports clubs and sports schools	organized by sports clubs and sports schools 109			
2018	Events organized by the Sports Service Center	63	172		
2010	Competitions organized by sports clubs and sports schools	109	1/2		
2019	Events organized by the Sports Service Center	64	168		
2017	Competitions organized by sports clubs and sports schools	104	100		

Sports events organized that were co-financed by the municipality, 2011 – 2019

Source: Jelgava Sports Club Reports

Number of Jelgava citizens participating in sports club activities in 2018 - 2019 according to type of sports



Source: Jelgava Sports Club Report

Twinning Towns

Pärnu (Estonia)

Cooperation agreement was signed in 1957. Collaboration occurs within the realms of education and culture. The city covers an area of 32 km2. The population is approx. 43 500.



Siauliai (Lithuania)

Cooperation agreement was signed in 1960. Central areas of collaboration– education, culture, sports, social welfare and addiction prevention. Area 69,5 km2. The population of about 130 000 www.siauliai.lt

Vejle (Denmark)

The cooperation agreement was signed in 1992. Collaboration occurs within the realms of education and experience exchange of municipality workers. The city is located in the continental part of Denmark, the population is approx. 52 500. www.vejle.dk

Shin-Ying (Taiwan)

The cooperation agreement was signed in 2000. It foresees cooperation in the areas of art and culture. The city is located in the northern part of Tainan County and is the administrative centre of the province. Area -38.54 km3, population approx. 75 000.

Alcamo (Italy)

The cooperation agreement was signed in 2002. It predicts collaboration in supporting the realms of culture, sports and social welfare. It is planned to develop trade commerce and to encourage entrepreneurship. The Rotari clubs of Jelgava and Alcamo are actively cooperating. www.alcamo.it

Baranovichi (Belarus)

The cooperation agreement was signed in 2003. The central areas of collaboration – education, culture, sports, prevention of addiction. Stimulating cooperation within the realm of economics is also planned. www.baranovichy.by

Magadan (Russia)

The cooperation agreement was signed in 2006, foreseeing collaboration in the realms of culture, education, economics, sports, tourism, science and social politics. Besides, the city contains a Latvian Diaspora (Latvians or their descendants were sent there in the years of the USSR occupation) that would love to maintain strong contacts with Latvia. www.magadan.ru


Rueil-Malmaison (France)

The partnership began in France during the festival "Surprising Latvia" and was strengthened during the "Spring of France" festival in Latvia. The cooperation agreement was signed in 2007, predicting collaboration in the realms of economics, entrepreneurship, education, science and culture. There is collaboration between Jelgava State Gymnasium and Richelieu Lyceum.

www.mairie-rueilmalmaison.fr


















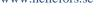
Nova Odessa (Brazil)

The protocol of intent was signed in 2007, predicting collaboration in many aspects, including providing support for organizations, companies, state institutions and non-governmental organizations, assisting the establishment of mutual relations and promoting the understanding of the cultures and history of both countries. Furthermore, Nova Odessa contains the largest community of Latvians in Brazil.

www.novaodessa.sp.gov.br

Hällefors (Sweden)

The cooperation agreement was signed in 2004. Collaboration is being realized in the forming of the city environment and the education of landscape architects. A partnership with the Faculty of Food Technology from the Latvia University of Agriculture has been established in the realm of culinary arts. Cooperation in the realm of culture and social affairs is predicted in the future. www.hellefors.se



Nacka (Sweden)

A suburb of Stockholm with a population of approx. 91 600. Originally a partnership was established within the boundaries of EU-financed projects. Currently a close collaboration has formed and there is exchange of experience in the areas of municipality administration, environment, education, culture, sports and prevention of addiction. Collaboration with youth (for example, the students of Spidola Gymnasium) and civic organizations ("Parents for Jelgava") has also begun. www.nacka.se

Białystok (Poland)

Białystok is the largest and one of the most historically rich cities in northeast Poland. Area – 102 km2; population – approx. 294 400. An active collaboration has been established in the exchange of experience for the municipalities as well as the realm of culture. The partnership is strengthened by the Jelgava chapter of the Association of Poles in Latvia. www.bialystok.pl

Ivano - Frankivsk (Ukraine)

The cooperation agreement was signed in 2007 in order to form a partnership in the areas of culture, education, entrepreneurship, municipal economy and social welfare, and to realize joint EU Project. www.mvk.if.ua

Parnu (Estonia)

The cooperation agreement was concluded in 1957. Cooperation in the field of education and culture is ongoing. The city area is 32 km2. Population - around 43 500.

www.parnu.ee











