

Jelgava in figures
• 2020 •



Dear readers of "Jelgava in figures"

For the city of Jelgava, 2020 has been a challenging year, marked by an unprecedented situation in our country and around the world - the COVID 19 pandemic. This required the municipality to focus as much as possible on resolving the crisis situation and making accurate, balanced decisions. We have celebrated Jelgava's 755th birthday online and came to the conclusion that every challenge is a driving force for development.

However, despite the great challenges, significant changes have been introduced in the infrastructure of Jelgava, new smart technology solutions

have been found in the urban environment, projects have been implemented to make traffic organization in the city more convenient and safe, and urban outdoor lighting has become economically and environmentally friendly.

It was important for the municipality to continue to arrange the infrastructure - to improve the living standards of the population and to ensure business development. We have managed to make Jelgava more modern, tidier and more attractive. The largest street infrastructure projects are the complete reconstruction of the Loka highway, the reconstruction of Neretas, Prohorova, and Garozas streets. In total, more than 30 million euros have been invested in these projects. The improvement of the Loka highway is also one of the preparations for the construction of the Northern Bridge in the future, which is important not only for the security of the city, but also an important issue for strategic development. Pedestrian safety on Kalnciems road from Rīgas Street to Loka highway has been significantly improved. The total length of bicycle lanes in the city has exceeded 35 kilometers. We have also expanded the centralized water and domestic sewerage networks in the city.

Expanding support mechanisms for entrepreneurs, last year Jelgava City Municipality for the first time created a grant program entrepreneurs could apply for with their innovative programs, innovative products and receive financial support. Ten new ideas each received funding of up to € 10,000.

A lot of work has been done in 2020, many new works have been started, so I recommend everyone to get acquainted with the figures, which provide an insight into the developments in the economic, education, cultural and sports life of the city. We each create Jelgava with our actions and works, so I call on every Jelgava resident to be active and get involved in promoting the city's growth!

Andris Rāviņš

Chairman of Jelgava City Council

ABOUT JELGAVA	4
CITY BUDGET	6
Structure for the implementation of revenues of the general budget of Jelgava city municipality	6
Structure for the implementation of the general budget expenditure of Jelgava City municipality	
INABITANTS	
City population of long-term residents of Jelgava	
Ethnic makeup	
Jelgava population, gender structure	
Jelgava city population shown in under working age, in working age and retired proportion	
Dependency ratio	9
Net migration rate in the largest Latvian cities	
The rate of natural increase in largest Latvian cities	
EDUCATION	
Number of children and lack of pre-primary schools places to child ratio in Jelgava city	
Number of children in reigava primary and secondary schools Number of pupils and pedagogues in elementary schools	
Number of pupils in Primary and Secondary schools	
Grades in Final Exams	
Attendance rates for educational events organized by Competence Development Center of the Zemgale Region	
Choice of students after the graduation of Elementary school programs Choice of students after the graduation of Seconday school programs	
Jelgava Vocational School graduates and those who qualified study programm	
Jelgava Crafts School gradute and those who qualified study programe	
Number of students in Jelgava Vocational School* and Jelgava Crafts School	
EMPOYMENT	17
Number of unemployed and unemployment rate in Jelgava	
Number of registered unemployed by gender and problem groups	
Number of registered unemployed by the level of education	18
Number of employed Jelgava inhabitants, including employed in Riga and Jelgava	19
Number of employees working in Jelgava	19
The average monthly gross salary in public sector in Latvia and the largest cities	
The average monthly gross salary in public sector in Latvia and the largest cities	
NATIONAL ECONOMY	
Number of enterprises by form of entrepreneurship in Jelgava	
Number of enterprises by type of activity in Jelgava	
Companies with the largest turnover in Jelgava	
Turnover and exports of processing industry in Jelgava	
TOP 40 manufacturing companies in Jelgava	
Number and share of registered companies in manufacturing industries	
PROJECTS	26
Investments attracted by municipality and municipal establishments	
Funding attracted by Jelgava City self-government and its institutions Projects under which the largest investments were made	26
CONSTRUCTION	
Buildings accepted into service and building permits issued	
The most important objects accepted into service	
TRANSPORT	30
Finance allotted to reconstruction of streets in Jelgava	30
Road accident statistics in Jelgava	30
Video survailaince cameras in Jelgava and registreted infringements	
HEALTHCARE	
Number of doctors in Jelgava	
Facts about health care in Jelgava	
SOCIAL AFFAIRS	
Received amount of the municipal benefits (EUR) proportion by type of benefits	
Number of families in poverty and individuals in poverty	
CULTURE, TOURISM, SPORT	
Number of culture events and number of visitors	
Most attended events in Jelgava	
Number of served persons and number of beds in Jelgava hotels and other tourism establishments	35
Number of requests for tourist information by origin of residents	35
Number of requests for tourist information by origin of residents by country TOP 10	36
Sports events organized that were co-financed by the municipality	
Number of Jelgava citizens participating in sports club activities	
TWINNING TOWNS	38

About Jelgava

Jelgava is fourth largest city in Latvia by population and fifth by the territory. The total area is 60,3 km² of which:

- 2,72 km² are covered by water
- 1,62 km² are covered by parks
- 12,64 km² are covered by forests

Distance:

Jelgava - Riga	42 km
Jelgava - Vilnius	295 km
Jelgava - Tallinn	350 km
Jelgava - Moscow	1053 km
Jelgava - Stockholm	482 km
Jelgava - Berlin	1221 km
Jelgava - Vienna	1403 km







Jelgava Large Coat of Arms

As approved by the National Heraldry Committee on the 24th of November, 2016, the Large Coat of Arms of Jelgava depicts two silver lions with heads looking backwards, red tongues and golden crowns, holding shield with Coat of Arms of Jelgava, standing on the silver base.

Coat of Arms

Jelgava is the only city in Latvia that contains the country's small coat of arms within its coat of arms. The city received the coat of arms at the same time as it received city rights, in 1573. Thefirst coat of arms depicted a crowned stag head on a raspberry red field; the current coat of arms contains an elk head on a crimson field.

Flag

The City flag was approved on October 28, 1938. It is devided in two similar parts: dark blue on top and red on bottom. In the center of the flag Jelgava Coat of Arms is placed.



In 2012 Jelgava City logo was approved. The logo is made up of a contour of an elk head and the word "Jelgava". The large antlers symbolize the rich historical experience and value of the city.

Jelgava is the only city in Latvia, whose coat of arms also heraldically depicts the small coat of arms of the country, which makes the official symbolism of Jelgava heavy and its use solemn. For everyday use, a lighter and more attractive city logo has been created, which stylizes the elk's head and the name of the city. The large and branched horns of the Jelgava logo elk symbolize the historical value and experience of the city.

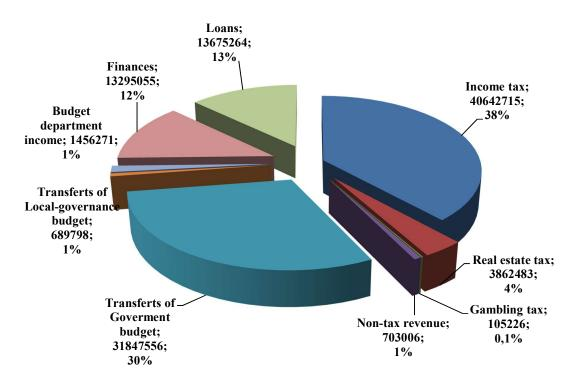


On March 20th 2012 Jelgava city logo and motto were registered in the Patent Office of the Republic of Latvia as the trademark.

The greatest value of the city of Jelgava is the people who live, study and work here - for their personal and city growth. Therefore, everyone here has the opportunity to find an area in which he wants to work, gain knowledge and skills, develop professionally and express himself creatively. These are growth opportunities from preschool to seniors.

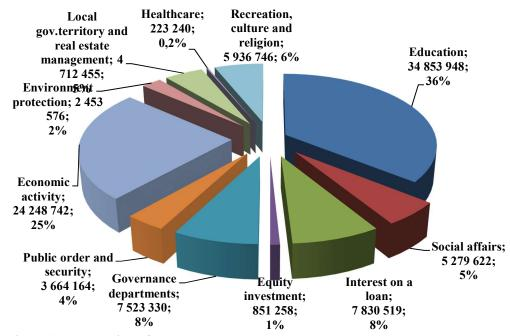
We, inhabitants of Jelgava, are growing together with our city, by giving it our special and invaluable contribution. The joint work of inhabitants is the foundation for a better future and beautiful today. People of Jelgava have achieved stable growth and welfare of the city.

Structure for the implementation of revenues of the general budget of Jelgava city municipality in 2020, *euro* un %



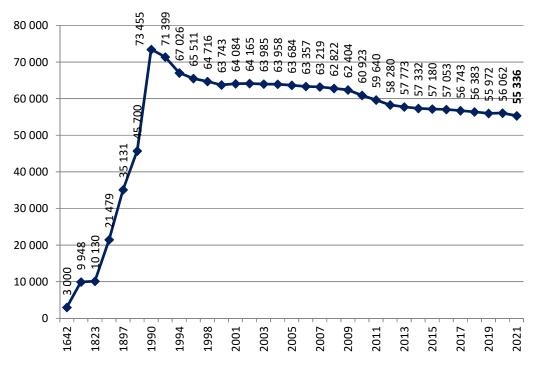
Source: Jelgava City municipality information

Structure for the implementation of the general budget expenditure of Jelgava City municipality in 2020, euro un %

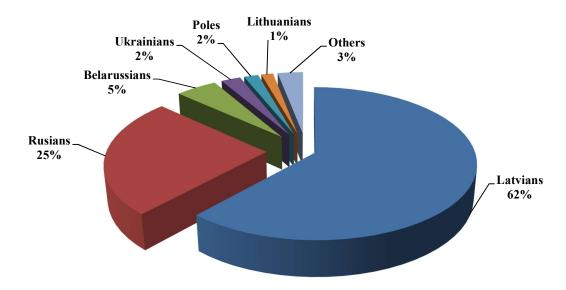


Source: Jelgava City municipality information

City population of long-term residents of Jelgava at the beginning of the year

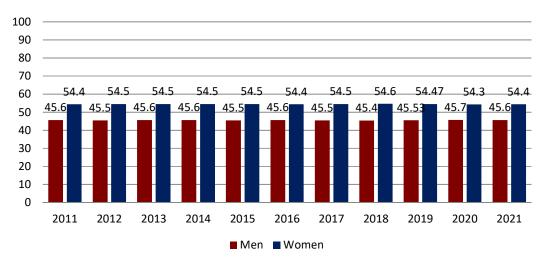


Ethnic makeup at the beginning of 2021, %

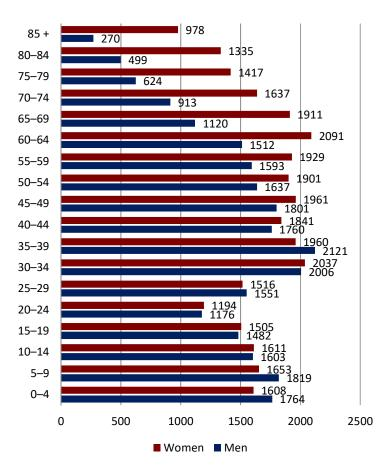


Source: Central Statistical Bureau of Latvia

Jelgava population, gender structure 2011 - 2021, %

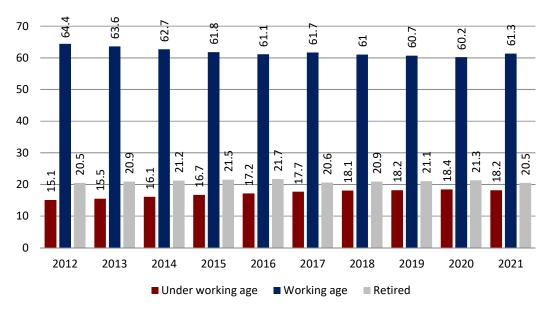


Jelgava population gender/ age structure on Jan 1, 2021



Source: Central Statistical Bureau of Latvia

Jelgava city population shown in under working age, in working age and retired proportion, 2012 - 2021,%



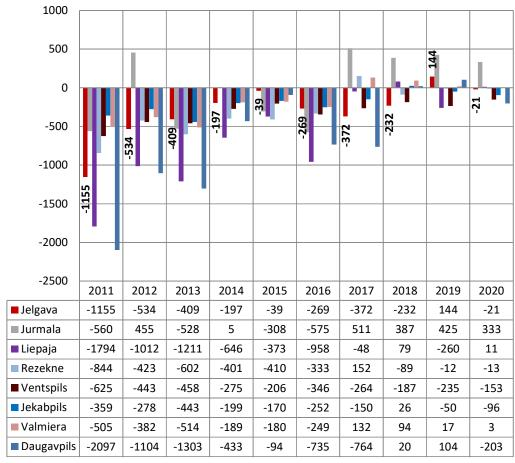
Dependency ratio¹ in Jelgava and Latvia at the beginning of the year

Year	Dependency ratio		
rear	Jelgava	Latvia	
2011	536	558	
2012	553	572	
2013	571	583	
2014	596	598	
2015	619	613	
2016	637	625	
2017	621	608	
2018	638	621	
2019	648	632	
2020	660	643	
2021	632	616	

Source: Central Statistical Bureau of Latvia

¹ The total demographic dependency ratio is the ratio of the combined youth population and senior population to the working-age population. It is expressed as the number of "dependents" for every 1000 "workers":

Net migration rate in the largest Latvian cities (except Riga), 2011 - 2020

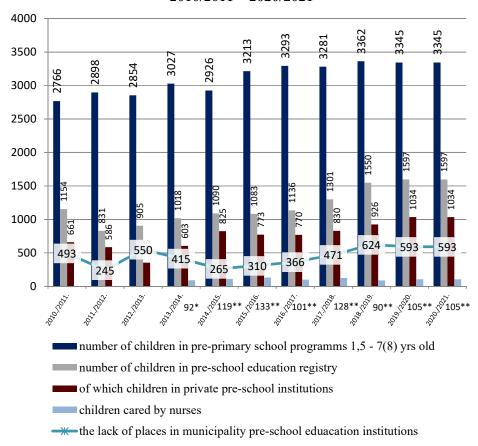


The rate of natural increase in largest Latvian cities (except Riga) in 2013-2020

Per 1000 inhabitants						NI 4 1 .			
	2013	2014	2015	2016	2017	2018	2019	2020	Natural increase in 2020
Latvija	-4,1	-3,4	-3,3	-3,4	-4,1	-0,5	-4,7	-5,9	-11302
Daugavpils	-5,5	-6,2	-5,7	-6,3	-6,9	-8,1	-8,1	-9,3	-757
Jelgava	-0,6	0,8	-1,5	-0,7	0,2	-3,2	-1,0	-2,9	-160
Jūrmala	-4,1	-2,2	-3,2	-0,02	-0,9	-2,7	-1,3	1,4	-70
Liepāja	-4,6	-2,2	-1,7	-3,3	-3,1	-4,6	-2,2	-5,3	-360
Rēzekne	-6,9	-7,8	-7,5	-6,6	-6,0	-8,9	-7,1	-9,2	-248
Ventspils	-5,5	-3,5	-4,6	-5,5	-7,0	-12,6	-7,0	-8,1	-274

Source: Central Statistical Bureau of Latvia

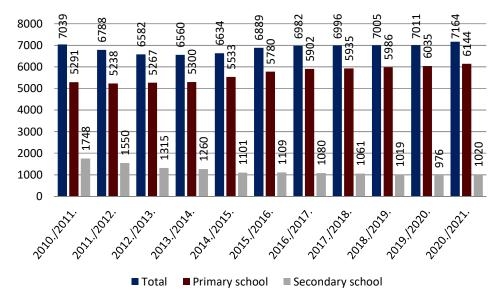
Number of children and lack of pre-primary schools places to child ratio in Jelgava city in 2010/2011 - 2020/2021



^{*} number of children cared by nurses 01.12.2014.

Source: Jelgava City Council Education Department

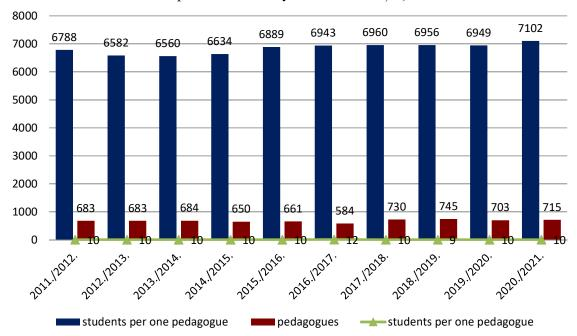
Number of children in Jelgava primary and secondary schools in 2010/2011 - 2020/2021



Source: Jelgava City Council Education Department data

^{**} number of children cared by nurses June, 1

Number of pupils and pedagogues in elementary schools 2011/2012 – 2020/2021 (excluding private elementary school "Punktiņš")



Source: Jelgava City Council Education Department data

Number of pupils in Primary and Secondary schools (1st to 12th grade)

Educational institution	Number of pupils Sept 1, 2019	Number of pupils Sept 1, 2020	Increase/ Decrease
Jelgava Technical School	942	1014	+72
Jelgava State Gymnasium	752	803	+52
Jelgava Secondary School No.4	1295	1265	-30
Jelgava Secondary School No.5	793	801	+8
Jelgava Secondary School No.6	703	756	+53
Jelgava Spīdola Gymnasium	529	563	+34
Jelgava Elementary School No.3.	688	731	+43
Jelgava Elementary School No.4.	1016	1026	+10
Jelgava Boarding School No.1.	167	168	+1
Jelgava Boarding School No.2.	125	111	-14
Private School "Punktiņš" named	62	62	0
after Lazdiņa			
TOTAL	7072	7300	+228

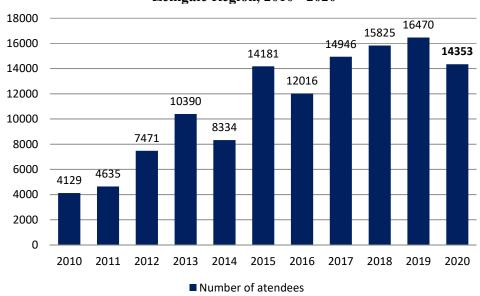
Source: Jelgava City Council Education Department

Grades in Final Exams (12th grade), including Professional educational establishments in 2020/2021

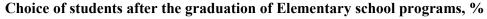
Subject	City	Country
Russian (a foreing language)	76%	77%
Biology	54%	50%
Chemistry	55%	55%
Physics	35%	38%
Latvian language	48%	49%
English language	68%	67%
Mathematics	31%	36%
Latvia and World history	27%	46%

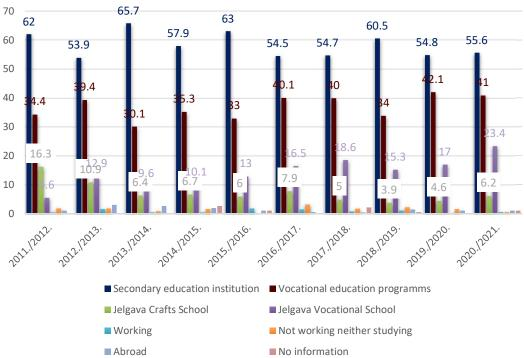
Source: Jelgava City Council Education Department

Attendance rates for educational events organized by Competence Development Center of the Zemgale Region, 2010 - 2020



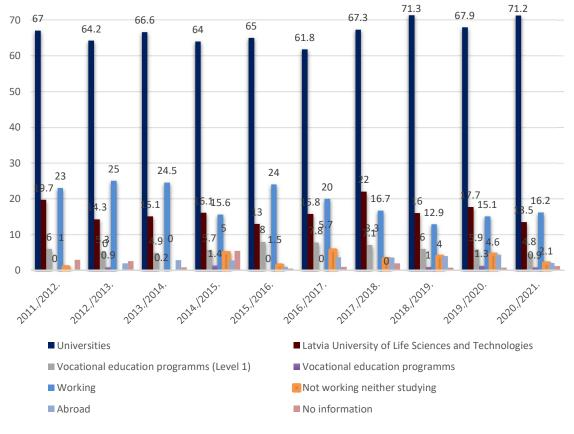
Source: Data from the Competence Development Center of the Zemgale Region





Source: Jelgava City Council Education Department

Choice of students after the graduation of Seconday school programs, %



Source: Jelgava City Council Education Department

Jelgava Vocational School graduates and those who qualified study programm, 2019/2020

Qualification	Qualified	Graduates total
State	e budget group	
Car mechanic	37	36
Carpenter	14	14
Finishing work technician	12	12
Hospitality specialist	26	26
Customer care specialist	25	25
Computer system technician	23	23
Engineer communications technician	23	23
Programming technician	21	21
Total:	181	180
EU Social Fi	und (ESF) programm:	
Car locksmith	9	9
Gas metal arc welder (MAG)	7	7
Total:	16	16
	ayment (Skaistkalne)	
Filling clerk	5	5
Total:	5	5
Studying in penitentiary establish	ments (Professional education	n programms)
Hand arc welder (MMA); gas metal arc welder (MAG)	45	45
Woodworking equipment operator	31	30
Electrician	39	38
Decoration work worker	68	66
Gas metal arc welder (MAG)	25	22
Subtotal:	208	201
Total in school:	410	402

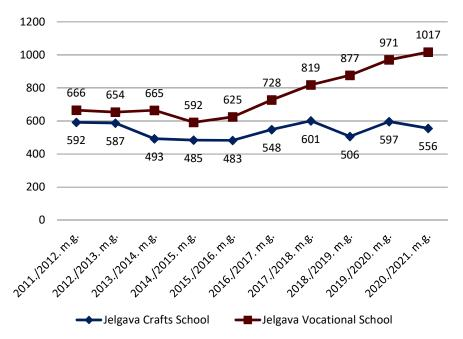
Source: Jelgava Technical School

Jelgava Crafts School gradute and those who qualified study programe, 2019/2020

No.	Profession	Qualified	Graduates						
	After grade 9								
1.	Cook's helper	8	8						
2.	Cook	11	11						
3.	Hairdresser	11	11						
4.	Tailor's assistant	1	1						
5.	Locksmith for mounting works	4	4						
	After grade 12								
6.	Programmable metalworking machine tool setter	2	2						
7.	Costume making and style specialist	6	6						
8.	Retail commercial employee	10	10						
	EU Social Fund (ESF) progr	ramm:							
9.	Confectioner	23	23						
10.	Programmable metalworking machine tool setter	8	8						
11.	Cook	10	10						
12.	Hairdresser - stylist	10	10						
13.	Accountant	9	9						
14.	Stylist of visual image	14	14						
	Total	114	114						

Source: Jelgava Professional School

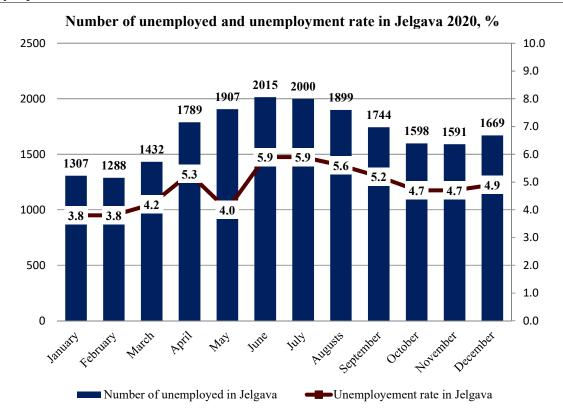
Number of students in Jelgava Vocational School* and Jelgava Crafts School in 2011/2012-2019/2020



^{*} excluding students in penitentiary establishments

Source: Jelgava Vocational School and Jelgava Crafts School

Employment



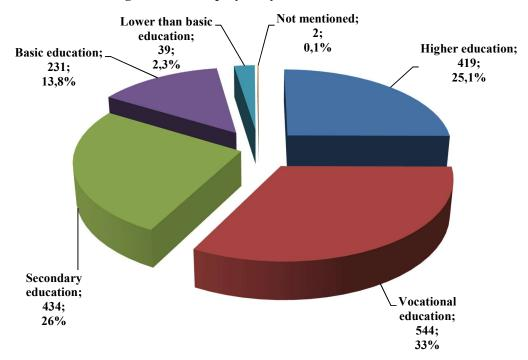
Source: State Employment Agency

Number of registered unemployed by gender and problem groups in 2019-2020

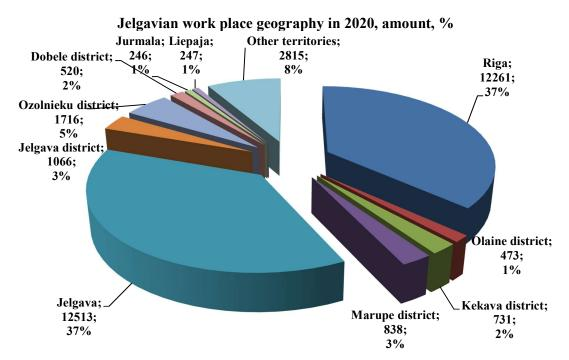
	Year	Number of By gender			Problem groups			
		registered unemployed	Women	Men	Long-term unemployed (>1 year)	Disabled unemployed	Young people aged 15–24	Pre- retirement unemployed
	31.12.2019.	1265	685	580	77	154	62	190
	31.12.2020.	1738	957	781	240	225	145	224

Source: State Employment Agency

Number of registered unemployed by the level of education, 2020, %



Source: State Employment Agency



Source: State Revenue Service

Employment

Number of employed Jelgava inhabitants, including employed in Riga and Jelgava 2017-2020

	2017	2018	2019	2020
Employed Jelgava inhabitants, incl.	32 660	32 510	34 651	33426
Employed in Jelgava	12 396	12 263	12 921	12513
Employed in Jelgava	12 188	12 055	12 730	12261

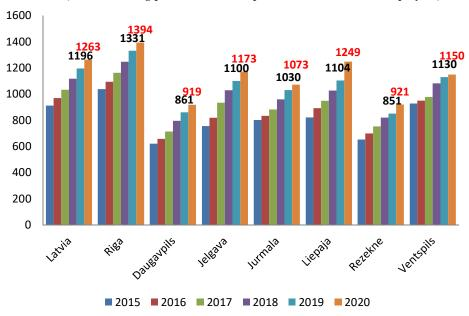
Source: State Revenue Service

Number of employees working in Jelgava, 2019-2020

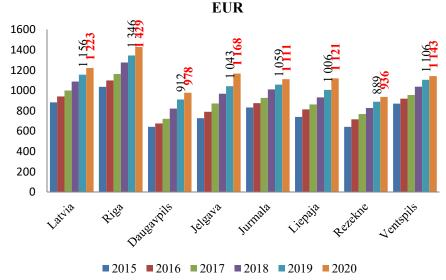
Employee's declaired address	2019	2020
Rīga	2409	1996
Olaine district	172	187
Jelgava	12 921	12513
Jelgava district	3998	3838
Ozolnieku district	1301	1236
Dobele district	586	580
Tērvete district	179	148
Auce district	148	146
Bauska district	206	184
Jūrmala	178	166
Tukums district	141	121
Saldus district	118	122
Daugavpils	147	157
Other territories	2595	2512
TOTAL	25 099	23906

Source: State Revenue Service

The average monthly gross salary in public sector in Latvia and the largest cities 2015-2020, EUR (total, excluding private sector companies with less than 50 employees)

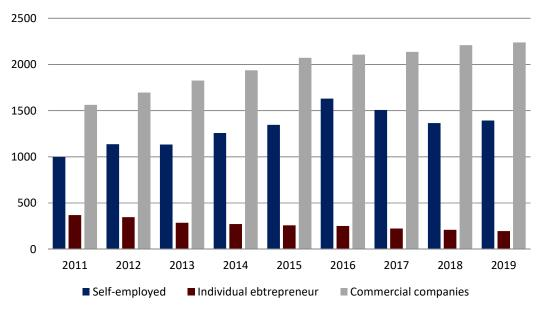


The average monthly gross salary in public sector in Latvia and the largest cities 2015-2020,

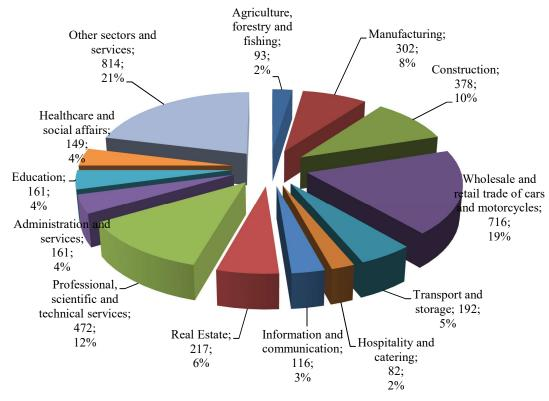


Source: Central Statistical Bureau of Latvia

Number of enterprises by form of entrepreneurship in Jelgava in 2011-2019

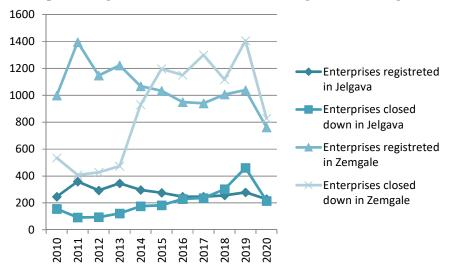


Number of enterprises by type of activity in Jelgava, 2019



Source: Central Statistical Bureau of Latvia

Number of companies registered and closed down in Jelgava and Zemgale in 2010-2020



Source: "Lursoft" Ltd database

Companies with the largest turnover in Jelgava in 2020

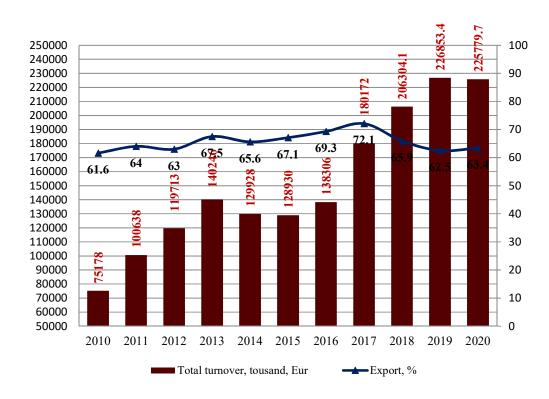
Nr	Company	Industry	Turnover, EUR	Compared with 2017	Employees
1.	"Agerona" Ltd	Grain, seed, tabacco and fodder wholesale	110 438 710	23%	16
2.	Latvias piens Ltd	Milk processing, Cheese production	33 635 676	23%	87
3.	"Avena Nordic Grain" Ltd	Grain, seed, tabacco and fodder wholesale	27 751 946	31%	2
4.	"Jelgavas pilsētas slimnīca" Ltd	Healthcare, social affairs, coordination and regarding	13 588 326.00	14%	512
5.	"Baltyre Fincom" Ltd	Wholesale of car parts and accessories	13 310 423	5%	22
6.	"Jelgavas tipogrāfija" Ltd	Printing and typography	10 339 784	-11%	156
7.	"DGM Baltic" Ltd	Storage and warehousing	8 350 301	49%	5
8.	"Universāls LTD" Ltd	Car service and repair, automotive, car re-construction, trailer production	7 610 845	-6%	76
9.	"LUWO" LTD	Manufacturing of furniture	7 168 201	30%	159
10.	"Pēterkoks" Ltd	Agents involved in the sale of timber and building materials	6 845 319	-6%	14
11.	"Haugaard Baltic" Ltd	Manufacture of metal structures and parts of structures	6 427 336	14%	65
12.	"Fero M" Ltd	Recycling of sorted materials	6 420 154	-1%	26
13.	"Jelgavas autobusu parks"Ltd	Urban and suburban passenger land transport	6 149 183	-3%	110
14.	Mitau Motors Ltd	Sale of cars and light motor vehicles	5 602 578	1%	9
15.	"Mitau Steel" Ltd	Manufacturing of metal structures and components	5 455 895	13%	66
16.	MCM Timbers Ltd	Wholesale of woodwork, building materials, sanitary appliances	5 301 838	-31%	12

National Economy

Nr	Company	Industry	Turnover, EUR	Compared with 2017	Employees
17.	"SFM Latvia" Ltd	Manufacturing of metal structures and components	5 285 319	-5%	73
18.	"Jelgavas poliklīnika" Ltd	General medical practice	4 294 031	3%	210
19.	"Jelgavas nekustamā īpašuma pārvalde" Ltd	Management of real estate on a fee or contract basis	4 009 304	-4%	229
20.	"Jelgavas komunālie pakalpojumi" Ltd	Waste collection (except hazardous waste)	3 974 301	7%	96
21.	"Jelgavas tirgotājs" Ltd	Retail sale in non - specialized stores with food, beverages or tobacco predominating	3 962 193	2%	57
22.	"Jelgavas ūdens" Ltd	Water collection, treatment and supply	3 824 204	1%	103
23.	"Zemgales veselības centrs" Ltd	Specialized medical practice	3 568 288	7%	132
24.	"MERCO LINKS" Ltd	Wholesale of wood, construction materials and sanitary equipment	3 381 954	-20%	18
25.	"Flora" LTD	Sawmilling and impregnation	3 053 721	-7%	103

Source: "Lursoft" Ltd database

Turnover and exports of processing industry in Jelgava during the period from 2010-2020



Source: Central Statistical Bureau of Latvia

TOP 40 manufacturing companies in Jelgava, 2020 (alphabetical order)

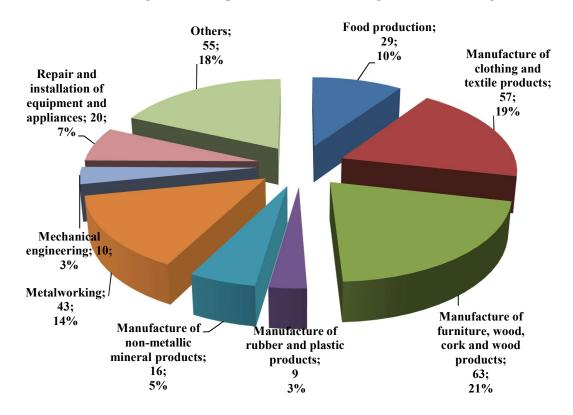
Company name	Industry	Turnover, EUR	Number of employees 67♥	
"AB Baltic Investment" Ltd	Manufacture of metal structures and components; wire products, circuits and spring production	1 776 155 ** ♥		
"AKG Thermotechnik Lettland" Ltd	Production of parts and supplies for motor vehicles	33 047 007 * ♥	285♠	
"Autohim" Ltd	Manufacture of unclassified chemical products	729 347 •	15♠	
"Baltijas Gumijas Fabrika" Jsc	Manufacture of other rubber products	1 592 692 *	50 ♠	
"Berling" Ltd	Toys manufacturing	1 664 379 🛧	93♥	
"Chocolette Confectionary" Ltd	Manufacture of confectionery products	2 634 095* 🛧	87♥	
"Cross Timber Systems" Ltd	Veener and wooden panel production	9 092 007*↑	56♥	
"Egra Steel Industry" Ltd	Manufacture of metal structures and components	5 520 739*	10♠	
"Elas Baltic" Ltd	Manufacture of made - up textile articles, except apparel, ropes, cordage, ropes and netting	1 458 781 🛧	83♥	
"Elrrik" Ltd	Manufacture of concrete products for construction purposes; construction of residential and non-residential buildings	1 342 632 🔨	31♠	
"Etic" Ltd	Manufacture of bodies (coachwork) for motor vehicles; manufacture of trailers and semi - trailers. Installation of industrial machinery and equipment	1 263 265 🔸	14♥	
"Evopipes" Ltd	Manufacturing of plastic plates, sheets, tubes and profiles	31 199 680*↑	120♠	
"Ferroplan" Ltd	Manufacture of lifting and handling equipment	997 167* ♥	20♠	
"Flora" Ltd	Sawmilling and impregnation	3 053 721 🖖	103♥	
"Haugaard Baltic" Ltd	Manufacture of metal structures and parts of structures	6 427 336 🔨	65 ↑	
"Igates Betons" Ltd	Manufacture of ready-mixed concrete; manufacture of concrete products for construction purposes	1 676 842 🛧	19 🛧	
"Jelgavas Mašīnbūves Rūpnīca" Jsc	Manufacture of other general - purpose machinery	646 690 🔸	60♥	
"Jelgavas tipogrāfija" Ltd	Printing and typography	10 339 784♥	156♥	
"Kimss un Ko" Ltd	Processing and preserving of fish, crustaceans and molluscs	1 077 957 🛧	23♠	
"Latvijas Piens" Ltd	Milk processing and cheese production	33 635 676 🛧	87♠	
"Locitech Production" Ltd	Mechanical processing	5 972 277 * ♥	94 ↓	
"Lux-apģērbs" Ltd	Manufacture of workwear	514 987 🛕	40♠	
"Luwo" Ltd	Manufacturing of furniture	7 168 201 🛧	159 ₩	
"LV Elements" Ltd	Manufacture of builders' carpentry and joinery	1 615 787 *♥	21♥	
"Marks M" Ltd	Manufacture of matrasses	2 710 392 🛧	84♥	
"Mārīte" Ltd	Manufacture of other outerwear	214 887 🔸	23♠	
"Mitau Steel" Ltd	Manufacturing of metal structures and components	5 455 895 🖖	66♥	
"NCC Shaft" Ltd	Manufacture of other fabricated metal products nee; manufacture of pumps and compressors	2 895 214 🔨	30♠	
"SFM Latvia" Ltd	Manufacturing of metal structures and components	5 285 319 🔸	73♥	

National Economy

Company name	Industry	Turnover, EUR	Number of employees
"Signum" Ltd	Manufacture of other fabricated metal products	1 905 894 *♠	36♥
"Skonto Concrete Cladding" Ltd	Manufacture of concrete products for construction purposes	845 121	34
"Texora" Ltd	Manufacture of cordage, rope, twine and netting	1 238 887 🔨	29
"Transportbetons MB" Ltd	Manufacture of finished concrete mixtures	18 614 129 🛧	881
"TS Rīga" Ltd	Metal forging, pressing, stamping and flatting; powder metallurgy	2 246 341 🔸	34♥
"Universāls LTD" Ltd	Car service and repair, automotive, car re-construction, trailer production	7 610 845 V	76♥
"VT East" Ltd	Mechanical processing	1 193 555 🛧	27♥
"Zemgales Tehnoloģijas Centrs" Ltd	Manufacture of builders' carpentry and joinery	2 121 585 🔨	26♠
"Zn metals" Ltd	Processing and coating of metal surfaces	9 001 482* 🔨	91♥
"Why Recycle" Ltd	Manufacture of other plastic products. Manufacture of plastics in primary forms	1 737 455* 🔨	15♠

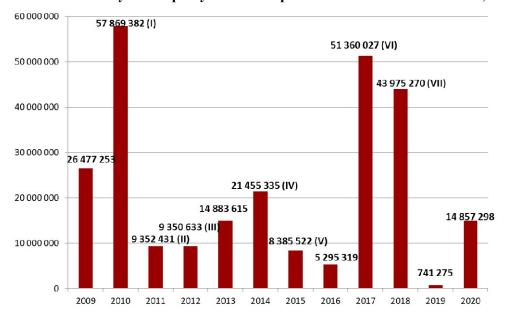
Source: Central Statistical Bureau of Latvia, Lursoft

Number and share of registered companies in manufacturing industries in Jelgava in 2019



Source: Central Statistical Bureau of Latvia

Investments attracted by municipality and municipal establishments in 2009 -2020, EUR



- (I) Incl. 25 123 895 EUR Funding of the project of the Cohesion Fund project "Jelgavas Ūdens" Ltd.
- (II) Incl. 1718 037 EUR Funding of "Jelgavas Komunālie pakalpojumi" Ltd.
- (III) Incl. 1 958 501 EUR Financing of the Cohesion Fund project of "Jelgavas Ūdens" Ltd.
- (IV) Incl. 15 524 113 EUR ERDF project of Jelgava Vocational school and 1 995 741 EUR funding of the project of Fortum Jelgava Cohesion Fund.
- (V) Incl. 2 332 048 EUR "Jelgavas Ūdens" Ltd and 2 860 598 EUR Fortum Jelgava Cohesion Fund project funding
 - (VI) Incl. 23 399 362 EUR Funding of the project of the Cohesion Fund project "Jelgavas Ūdens" Ltd. And 2 142 118 EUR "Jelgavas pilsētas slimnīca" Ltd financing of ERDF project

Source: Jelgava City municipality

Funding attracted by Jelgava City self-government and its institutions in 2020 in the form of projects according to self-government functions, EUR

Social sphere and welfare	4 716 236
Enterpreneurship promotion	3 730 230
Tourism	2 591 937
Increasing the energy efficiency of municipal and residential buildings	1 768 534
Health	1 071 153
Education	536 768
Social integration	356 648
Culture	85 792
TOTAL	14 857 298

Source: Jelgava City Council

Projects under which the largest investments were made in 2020

Project name	Total project funding, EUR	Invested in 2018, EUR
Improvement of study environment in Jelgava State gymnasium and Jelgava Technological High school	18 033 530	45 587
Reconstuction of Loka magistrāle in section from Kalnciema road to Jelgava city administrative boundary	21 679 350	9 671 733
Arrangement of technical infrastructure for bussiness development in degraded areas. Stage 1	10 140 983	4 479 599
Infrastructure improvement and modernisation of study environment of Jelgava Craft School. Stage 2	5 022 577	578 802
Reconstruction and annex to Jelgava city municipality building in Zemgales prospekts 7. Stage 1 and 3.	2 411 915	802 192
Reconstruction and annex to Jelgava city municipality building in Zemgales prospekts 7. Stage 2.	1 328 951	215 829
Preservation and development of a major cultural heritage for the improvement of cultural tourism supply in the Zemgale region	3 190 872	819 423
Implementation of health and disease prevention activities in Jelgava	1071153	102 610
Increasing the energy efficiency of the Jelgava city municipal police building	442 298	165 265
Arrangement of technical infrastructure for bussiness development in degraded areas. Stage 2	2 373 719	180 716
Arrangement of technical infrastructure for bussiness development in degraded areas. Stage 3	1 338 526	240 655
Establishment of community-based social services infrastructure in Jelgava	5 955 979	609 874
International cultural tourism road "Baltu ceļš"	107 712	9 655
Improvement of the services available in the City citizen card in Jelgava and Šiauliai (e-Card)	352 940	143 228
Improvement of technical equipment and operative services speciālists in the border region of Latvia and Lithuania	570 232	40 174
KNOW HOW and ACT	333 175	42 274
Open the heart to Zemgale	610 422	99 798

Source: Jelgava City Council

Buildings accepted into service and building permits issued in 2020

	Buildings	Issue	d building po	ermits (number)	Accepted into service (number)			
Nr		Total	New buildings	Reconstruction, renovation	Total	New buildings	Reconstruction, renovation	
	Total buildings (I+II)	236	160	76	174	116	58	
I	Buildings	202	135	67	105	72	33	
1.	Residential buildings	141	101	40	57	38	19	
1.1.	Individual houses	137	99	38	55	36	19	
1.2.	Two apartment houses	2	2	0	2	2	0	
1.3.	Houses of three or more apartments	2	0	2	0	0	0	
2.	Nonresidental buildings	61	34	27	48	34	14	
2.1.	Factories	5	1	4	5	5	0	
2.2.	Stores (retail objects)	2	0	2	2	1	1	
2.3.	Others	54	33	21	41	28	13	
II	Engineering structures	34	25	9	69	44	25	
1.	Roads and streets	10	6	4	16	2	14	
2.	Gas distribution systems	9	9	0	7	7	0	
3.	Main transmission and distribution lines	1	0	1	1	0	1	
4.	Hydrotechnical and amelioration buildings	1	0	1	0	0	0	
5.	Local cold and hot water supply structures	3	2	1	14	13	1	
6.	Other civil engineering works nec	10	8	2	31	22	9	

Source: Jelgava City Council

The most important objects accepted into service in 2020 in Jelgava

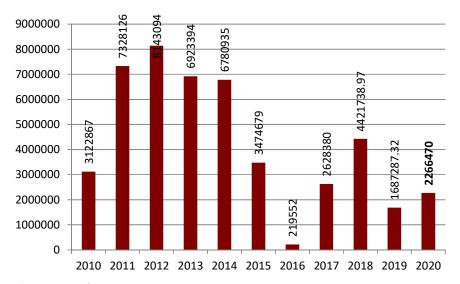
Nr	Address	Customer. Object
1.	Street Lapskalna, Šķūņu, Liepu, Kazarmes	Reconstruction of domestic sewerage networks in Jelgavā, Street Lapskalna
2.	Road Dobeles, Pūra, Ķiršu, Kūliņu, Miezītes, street Asteru	Construction of "Water supply and sewerage on Dobele highway, Pūra, Kūliņi and Ķiršu roads, stage 23"
3.	Road Būriņu, River Svētes	Restoration of Svēte river flow at Būriņi road bridge (reconstruction of Būriņu road bridge into Svēte river) and restoration of ditch flow at Būriņi road (Reconstruction of Būriņu road culvert into ditch)
4.	Road Miezītes, Vītolu, Būriņu, Bebru, Street Sniega, Nedru, Līgas, Līgas, Dambja, Atmodas, Dūņu, Smilgu, Dūņu	Jelgava City Municipality, for the creation of green infrastructure in the adjacent territories of Sniega Street, Jelgava
5.	Road Rubeņu, Jaunais, Street Langervaldes	Construction of "Water supply and sewerage on Rubeni road, New road, 8th stage"
6.	Road Būriņu, Street Keramiķu, Stūriša, Pludmales, Āraišu, Upeņu, Zemgaļu, Briežu	Arrangement of the surface wastewater system in the section of Būriņu road from Blāzmas Street to Zemgaļu Street
7.	Street Filozofu 69	Sense garden
8.	Road Žagaru, Zīles, Malkas, Vangaļu	Construction of Jelgava water, "Water supply and sewerage in Žagari, Zīle, Malka and Vangaļi roads, stage 22"

Construction

9.	Street Salnas, Vilces, Ķeguma, Ruļļu, Liepājas, Sargu, Platones, Vizbuļu, Lāču, Mednieku, Sila,	Water supply and sewerage in Salna, Vilce, Ķegums, Ruļļi, Liepāja, Sargu, Platones, Vizbuļi, Lāči, Hunter, Sila, Bišu and Loka streets, stage 25 "
10.	Bišu, Loka Street Rīgas, Pumpura, Kameņu, Aroniju, Strazdu, Zāļu	"Water supply and sewerage in Kameņu, Aronia, Strazdu and Rīgas streets, stage 27"
11.	Road Vangaļu, Žagaru	New construction of medium pressure (P <4 bar) gas distribution pipelines on Vangaļi and Žagari roads, Jelgava
12.	Street Garozas, Garozas 102 to the administrative boundary of the city	Restoration of asphalt pavement in the section of Garozas Street from Garozas Street 102 to the administrative border of the city (Garozas Street bypass)
13.	Street Satiksmes, Vasaras, Traktoru, Celtnieku	Renovation of the pavement of the section of Satiksmes Street from Meiju Road to Ganību Street, Jelgava
14.	Street Paula Lejiņa, Aviācijas	Renovation of asphalt pavement in the section of Paula Lejiņa Street from Pumpura Street to Aviācijas Street, Jelgava (Loka highway bypass)
15.	Road Kalnciema, Strautu, Kadiķu	Construction of asphalt pavement in the section of Strautu road from Kalnciems road to Bērzu road, Jelgava (Loka highway bypass)
16.	Street Pērnavas	Restoration of asphalt pavement in the section of Pērnavas Street from Bērzu Road to Rīgas Street, Jelgava (Loka highway bypass)
17.	Road Bērzu	Construction of asphalt pavement in the section of Bērzu road from Strautu road to Kļavu road, Jelgava (Loka highway bypass)
18.	Road Bērzu, Street Pērnavas	Asphalt pavement restoration in the section of Bērzu road from Loka highway to Pērnavas street, Jelgava (Loka highway bypass)
19.	Street Pumpura, Kristapa Helmaņa, Paula Lejiņa, Kronvalda, Brīvības boulevard	Renovation and construction of asphalt pavement in the section of Pumpura Street from Rīgas Street to Brīvības Boulevard, Jelgava (Loka highway bypass)
20.	Road Rubeņu, Jaunais, Street Garozas	Construction of asphalt pavement in the section of Rubeņu road from Loka highway to Garozas street, Jelgava (Loka highway bypass)
21.	Street Garozas, Rīgas, Veco Strēlnieku, Road Kalnciema	"Water supply and sewerage on Kalnciems road, Garozas and Rīgas streets, stage 21"
22.	Street Neretas 11, Neretas 1	Lielupe shore fortification and hard pavement areas in properties with when. apz. 09000150169 (Neretas street 11), 09000150192 (Neretas street 1), construction in Jelgava
23.	Road Kalnciema, Kļavu, Strautu	"Sewerage on Kalnciems road, Kļavu and Strautu roads, Jelgava 30th stage"
24.	Street Garozas, Avotu, Robežu, Road Kalnciema, Vecais	Construction of pedestrian sidewalk construction for Kalnciems road section from Rīgas Street to Loka highway, Jelgava
25.	Street Plostu, Tērvetes, Baložu	"Water supply and sewerage in Plostu, Tērvetes and Baložu streets, Jelgava, 31st stage"
26.	Street Lielā 2	Latvia University of Life Sciences and Technologies, Renovation and reconstruction of Jelgava Castle ventilation system
27.	Street Aviācijas 40B	State Joint Stock Company "Road Traffic Safety Directorate", CSDD Jelgava branch administrative building construction
28.	Road Dobeles 49C	Artūrs Smiltnieks, Self-service car wash
29.	Street Pulkveža Oskara Kalpaka 37	Jelgava Technical School, Gym and adjacent territory facilities
30.	Street Palīdzības 10	Jānis Calmanis, Road transport service complex
31.	Street Langervaldes 7	"Latvijas piens" Ltd production wastewater pre-treatment equipment

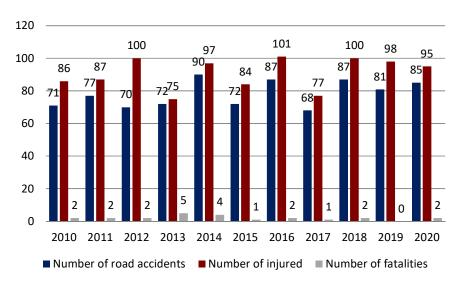
Source: Jelgava City Council

Finance allotted to reconstruction of streets in Jelgava 2010-2020, EUR



Source: Jelgava City municipality

Road accident statistics in Jelgava, 2010 - 2020



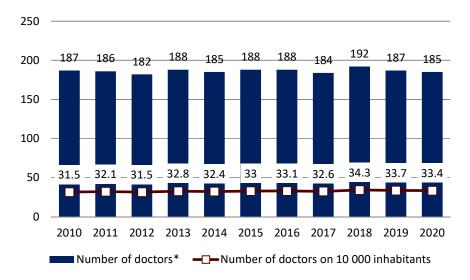
Source: Central Statistical Bureau of Latvia

Video survailaince cameras in Jelgava and registreted infringements, 2012 - 2020

	2012	2013	2014	2015	2016	2017	2018	2019	2020
Video survailaince cameras in Jelgava	43	68	68	102	120	120	120	125	205
Registreted infringements	307	567	823	783	1843	1708	1504	1503	1364

Source: Jelgava City municipality

Number of doctors in Jelgava 2010 - 2020



^{*} doctors excluding dentists, with interns and rezidental doctors

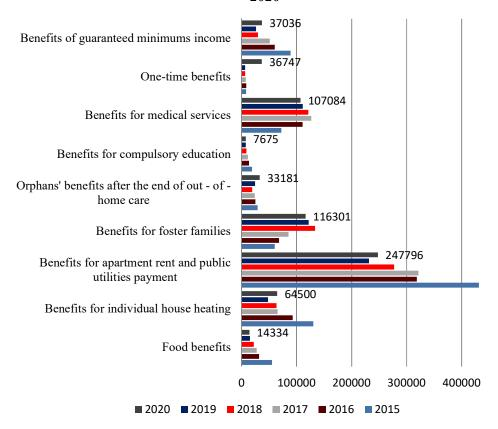
Source: Center for Disease Control and Prevention

Facts about health care in Jelgava, 2020

Number of family doctors	42
The number of registered patients per 1 general family doctor	1226 (t.sk. 310 bērni)
Number of beds in Jelgava City Hospital	256
Number of doctors in Jelgava City Hospital	111
Number of nursing assistants and sanitarians in Jelgava city	237
hospital	
The number of economic staff in the Jelgava City Hospital	164
The number of patients admitted to Jelgava City Hospital	10 890
Average duration of treatment in Jelgava City Hospital	5,75 dienas

Source: Center for Disease Control and Prevention, Jelgavas pilsētas slimnīca

Received amount of the municipal benefits (EUR) proportion by type of benefits in 2015 - 2020



Source: Jelgava City Council Social Affair Agency

Other municipal social benefits, 2018 – 2020

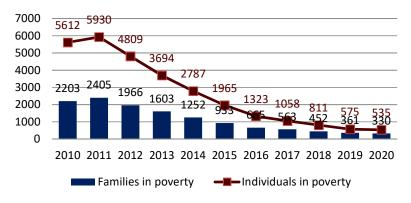
Nr	Benefits	Sum (EUR)			Number of families			Beneficiary		
		2018	2019	2020	2018	2019	2020	2018	2019	2020
1.	Benefit for the care of a disabled child with severe functional disorders	11 869	12 012	5291	8	7	4	8	7	4
2.	Childbirth benefit	72 541	52 716	61826	647	502	592	669	519	609
3.	Benefit for transport expenses for triplets	-	774	1548	-	1	1	-	3	3
4.	Benefit for installing water meters for large families with many children	1719	1723	547	26	23	8	133	131	37
5.	Benefit to cover transport fare for politically repressed persons	1	9149	5856	1	169	180	-	174	184
6.	Benefit to cover transport fare for seniors	132 052	136 421	95180	3 601	3906	4354	3 988	4338	484 2
7.	Benefit to cover transport fare for orphans	8 250	8778	4035	103	93	43	114	111	55
8.	One-time benefit for peaople who reached age of 100 years	715	1001	750	5	7	5	5	7	5
9.	Benefit for cattering in for 5th-6th grade	1004	1087	1157	104	110	156	106	111	159
10.	Benefit to cover the	2830	2051	507	125	98	38	188	142	46

Social affairs

Nr	Benefits	S	Sum (EUR)	Number of families			Beneficiary		
111	Denotics	2018	2019	2020	2018	2019	2020	2018	2019	2020
	transport fare for pupils from families with low income									
11.	Benefit for a person after jail release	3311	3483	2838	71	72	61	72	73	63
12.	Benefit for cattering in general educational establishments for large families	92673	107 946	11130 8	561	661	783	860	998	119 9
13.	Benefit for cattering in preschool educational establishments for large families	241 571	265 125	28612 9	604	647	765	866	936	110 0
14.	Benefit to cover charges of vocational education programs for large families	17 630	21 035	25045	121	134	200	169	193	209
15.	Allowance to cover the fare for pupils from large families	17504	20 728	7634	693	778	804	1365	1560	156 1
16.	Benefits for foster families (school supplies, free materials at school and pre -school educational establishments)	3875	5037	4348	21	23	21	39	40	34
17.	Funeral benefit	14976	19 383	12851	-	87	63	72	87	63
18.	Annual allowance for a politically repressed person (from 2016)	7080	7980	11550	231	261	227	236	266	230
19.	Annual Rehabilitation benefit for Chernobyl nuclear power station disaster recovery	1800	2070	3250	72	69	65	72	69	65
20.	Allowance to cover tuition fees for vocational education programs for students from guardian families	-	170	115	-	2	1	-	2	1
	Social benefits total:	631 400	678 499	13174 98	-	7648	9787	8962	9765	125 52

Source: Jelgava City Council Social Affair Agency

Number of families in poverty and individuals in poverty, 2010 - 2020



Source: Jelgava City Council Social Affair Agency

Number of culture events and number of visitors from 2010 - 2020

	2010	2011	2012	2013	2014	2015	2016	2017	2018	2019	2020
Number of attendance	320 966	242 810	231 771	292 397	325 356	477 271	401 018	506 580	531 719	44245 4	159678
Number of culture events	250	251	207	282	324	295	316	337	346	353	129

Source: Jelgava Municipality Establishment "Kultūra"

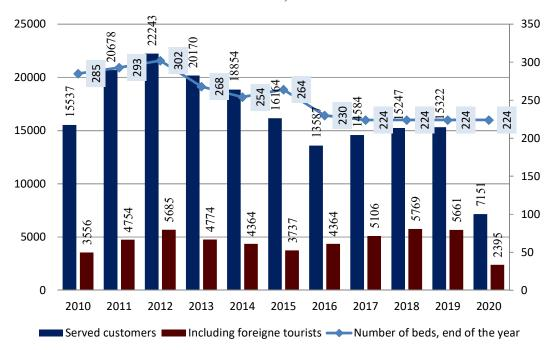
Most attended events in Jelgava in period 2011 - 2020

NI	Attendants										
Name	2011	2012	2013	2014	2015	2016	2017	2018	2019	2020	
International Ice sculpture festival in Jelgava	45 089	40 000	41 000	42000	46 000	50 016	85 527	85 627	64 959	43426	
Easter Walk in the park of Jelgava Palace	2 300	1 800	2 400	3 000	2 300	1 500	5 000	5000	5000	0	
Latvia Plant Days in Jelgava	12 000	13 500	14 000	15 000	15 000	15 500	15 600	16 000	16 000	0	
Jelgava City festival	22 600	22 600	23 500	22 329	142 160*	26 458	102 650	93 600	60 000	0	
International Sand sculpture festival in Jelgava	26 000	25 000	25 400	26 000	51 383	39 260	40 583	41 420	39 433	57752	
International festival of Milk, bread and honey; Regatta of milk carton boats	21 500	22 000	23 000	25 500	32 000	30 000	31 000	32 500	32 500	11500	
Independence day	16 000	21 000	25 000	23 671	29 848	18 000	28 850	44 428	38 000	0	
Metal festival		8 000	12 000	12 000	11 000	16 000	6 000	7000	6800	5000	
Total:	145 489	153 900	166300	169 500	329 691	196 734	315 210	325 575	262 692	117678	

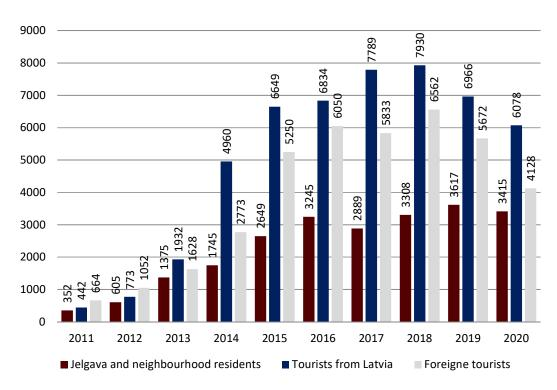
^{*}Jelgava city 750-year anniversary event

Source: Jelgava Municipality Establishment "Kultūra"

Number of served persons and number of beds in Jelgava hotels and other tourism establishments, 2010 - 2020

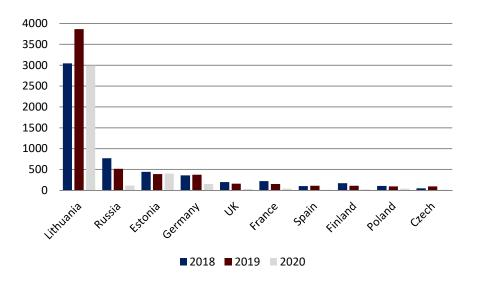


Number of requests for tourist information by origin of residents, 2011 - 2020



Source: Jelgava Regional Touism Center

Number of requests for tourist information by origin of residents by country TOP 10, 2018- 2020



Source: Jelgava Regional Touism Center

Most visited places in Jelgava 2020

Place	Tourism object	Number of visitors 2020	Number of visitors 2019	Changes from 2019, %
1.	Viewing tower and floodland medows on Pils	96770	94 572	+2,3%
2.	(Castle) Island Jelgava Holy Trinity Church Tower	18861	30 267	-37,7%
3.	Caramel workshop	11000	34 000	-67,6%
4.	Jelgava History and Art Musem of Geder Elias	8210	21 191	-61,3%
5.	Museum in Jelgava Palace (Latvia University of Life Sciences and Technologies)	4348	12 069	-63,9%
6.	Exhibition of Latvian Railway History Museum in Jelgava	1259	3 231	-61%
7.	Memorial Museum of Ādolfs Alunāns	860	2 653	-67,6%
8.	AnRu Motors collection of historical vehicles	500	1 000	-50%
9.	Firefighter exhibition	429	1 678	-74,4%
10.	Ģintermuiža Hospital History Museum	318	-	-

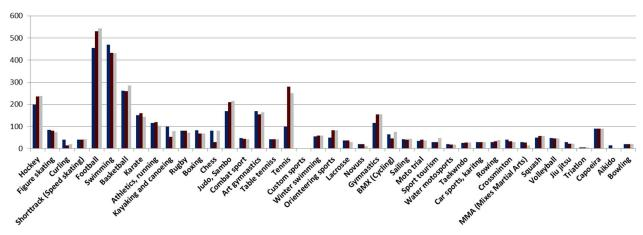
Source: Jelgava Regional Touism Center

Sports events organized that were co-financed by the municipality, 2011 – 2020

2011	Events organized by the Sports Service Center	50	144	
2011	Competitions organized by sports clubs and sports schools	94	144	
2012	Events organized by the Sports Service Center	52	151	
2012	Competitions organized by sports clubs and sports schools	99	151	
2012	Events organized by the Sports Service Center	55	154	
2013	Competitions organized by sports clubs and sports schools		154	
2014	Events organized by the Sports Service Center		156	
2014	Competitions organized by sports clubs and sports schools	99	156	
2015	Events organized by the Sports Service Center	60	164	
2015	Competitions organized by sports clubs and sports schools	104	104	
2016	Events organized by the Sports Service Center		167	
2010	Competitions organized by sports clubs and sports schools	106	10/	
2017	Events organized by the Sports Service Center	61	170	
2017	Competitions organized by sports clubs and sports schools	109	170	
2018	Events organized by the Sports Service Center		172	
2010	Competitions organized by sports clubs and sports schools	109	1,2	
2019	2019 Events organized by the Sports Service Center		168	
	Competitions organized by sports clubs and sports schools	104		
2020	Events organized by the Sports Service Center	37	129	
	Competitions organized by sports clubs and sports schools	92		

Source: Jelgava Sports Club Reports

Number of Jelgava citizens participating in sports club activities in 2018 - 2020 according to type of sports



Source: Jelgava Sports Club Report

Twinning Towns

Pärnu (Estonia)

Cooperation agreement was signed in 1957. Collaboration occurs within the realms of education and culture. The city covers an area of 32 km2. The population is approx. 43 500.

www.parnu.ee

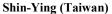


Cooperation agreement was signed in 1960. Central areas of collaboration—education, culture, sports, social welfare and addiction prevention. Area 69,5 km2. The population of about 130 000 www.siauliai.lt



The cooperation agreement was signed in 1992. Collaboration occurs within the realms of education and experience exchange of municipality workers. The city is located in the continental part of Denmark, the population is approx. 52 500.

www.vejle.dk



The cooperation agreement was signed in 2000. It foresees cooperation in the areas of art and culture. The city is located in the northern part of Tainan County and is the administrative centre of the province. Area -38.54 km3, population approx. 75 000.

Alcamo (Italy)

The cooperation agreement was signed in 2002. It predicts collaboration in supporting the realms of culture, sports and social welfare. It is planned to develop trade commerce and to encourage entrepreneurship. The Rotari clubs of Jelgava and Alcamo are actively cooperating.

www.alcamo.it

Baranovichi (Belarus)

The cooperation agreement was signed in 2003. The central areas of collaboration – education, culture, sports, prevention of addiction. Stimulating cooperation within the realm of economics is also planned. www.baranovichy.by

Magadan (Russia)

The cooperation agreement was signed in 2006, foreseeing collaboration in the realms of culture, education, economics, sports, tourism, science and social politics. Besides, the city contains a Latvian Diaspora (Latvians or their descendants were sent there in the years of the USSR occupation) that would love to maintain strong contacts with Latvia.

www.magadan.ru


Rueil-Malmaison (France)

The partnership began in France during the festival "Surprising Latvia" and was strengthened during the "Spring of France" festival in Latvia. The cooperation agreement was signed in 2007, predicting collaboration in the realms of economics, entrepreneurship, education, science and culture. There is collaboration between Jelgava State Gymnasium and Richelieu Lyceum.

www.mairie-rueilmalmaison.fr


















Twinning Towns

Nova Odessa (Brazil)

The protocol of intent was signed in 2007, predicting collaboration in many aspects, including providing support for organizations, companies, state institutions and non-governmental organizations, assisting the establishment of mutual relations and promoting the understanding of the cultures and history of both countries. Furthermore, Nova Odessa contains the largest community of Latvians in Brazil.

www.novaodessa.sp.gov.br



Hällefors (Sweden)

The cooperation agreement was signed in 2004. Collaboration is being realized in the forming of the city environment and the education of landscape architects. A partnership with the Faculty of Food Technology from the Latvia University of Agriculture has been established in the realm of culinary arts. Cooperation in the realm of culture and social affairs is predicted in the future.

www.hellefors.se



Nacka (Sweden)

A suburb of Stockholm with a population of approx. 91 600. Originally a partnership was established within the boundaries of EU-financed projects. Currently a close collaboration has formed and there is exchange of experience in the areas of municipality administration, environment, education, culture, sports and prevention of addiction. Collaboration with youth (for example, the students of Spidola Gymnasium) and civic organizations ("Parents for Jelgava") has also begun.

www.nacka.se



Białystok (Poland)

Białystok is the largest and one of the most historically rich cities in northeast Poland. Area – 102 km²; population – approx. 294 400. An active collaboration has been established in the exchange of experience for the municipalities as well as the realm of culture. The partnership is strengthened by the Jelgava chapter of the Association of Poles in Latvia. www.bialystok.pl



Ivano - Frankivsk (Ukraine)

The cooperation agreement was signed in 2007 in order to form a partnership in the areas of culture, education, entrepreneurship, municipal economy and social welfare, and to realize joint EU Project.

www.mvk.if.ua



Parnu (Estonia)

The cooperation agreement was concluded in 1957. Cooperation in the field of education and culture is ongoing. The city area is 32 km2. Population - around 43 500.

www.parnu.ee

