JELGAVA SKAITĻOS

2017. gadā







Dear readers of "Jelgava in figures"

We, inhabitants of Jelgava, altogether create today of our city. I believe that the strength of Jelgava is in ability to set clear aims and to work hard in any given situation. Appealing urban and work environment, organized daily life and kindergartens, schools and social support program – we together are interested to ensure long-term development of our city.

To be able to do everything mentioned, we have to have huge intellectual potential, that's why the education always has been one of our main priorities. We also have to have active interaction between entrepreneurs and science. Creation and use of innovations in business is today's question of survival. It creates new working places in the city and attracts financial investors in private sectors, especially in manufacturing industry that comes with high added value.

For new business projects, which results in new working places, Jelgava city implements Open Door policy. In Jelgava, we have created premises to support successful investor's entry and development of new businesses. Within assessment of international business development experts, taking in consideration 8 criteria, Jelgava is the most perspective city for business in Baltic region.

As the most important projects that have realised in 2017 we have to mention reconstruction of the street cover in the section of Atmodas Street from Dobeles high way till Dambja Street and in the section of Rūpniecības Street from Filozofu Street till Tērvetes Street. Project was realised within the framework of the National Highway Fund Programme. Also the project of street cover reconstruction and further development of the industrial area providing its effective functioning in Rubeņu road and Loka maģistrāle, until the administrative border of the city.

In 2017 we have started important projects – Development of water supply services in Jelgava; 5th part of Jelgava State Gymnasium reconstruction; Jelgava city hospital reconstruction and Pils island infrastructure development for promotion of tourism and health activities, as well as other cross – border projects.

Every day we can see that inhabitants of Jelgava are becoming more confident and are proud to be associated with our city – actively participating in social life,2

expressing their opinion and creating, realizing ideas that give our city new opportunities for the future! This is the force of Jelgava we have to use!

I welcome you to read more about the development of Jelgava in the latest edition of "Jelgava in figures"!

Andris Rāviņš

Chairman of Jelgava City Council


About Jelgava

Jelgava is fourth largest city in Latvia by population and fifth by the territory. The total area is 60,3 km² of which:

- 2,72 km² are covered by water
- 1,62 km² are covered by parks
- 12,64 km² are covered by forests

Distance:

Jelgava - Riga	42 km
Jelgava - Vilnius	295 km
Jelgava - Tallinn	350 km
Jelgava - Moscow	1053 km
Jelgava - Stockholm	482 km
Jelgava - Berlin	1221 km
Jelgava - Vienna	1403 km







Jelgava Large Coat of Arms

As approved by the National Heraldry Committee on the 24th of November, 2016, the Large Coat of Arms of Jelgava depicts two silver lions with heads looking backwards, red tongues and golden crowns, holding shield with Coat of Arms of Jelgava, standing on the silver base.

Coat of Arms

Jelgava is the only city in Latvia that contains the country's small coat of arms within its coat of arms. The city received the coat of arms at the same time as it received city rights, in 1573. The first coat of arms depicted a crowned stag head on a raspberry red field; the current coat of arms contains an elk head on a crimson field.

Flag

The City flag was approved on October 28, 1938. It is devided in two similar parts: dark blue on top and red on bottom. In the center of the flag Jelgava Coat of Arms is placed.



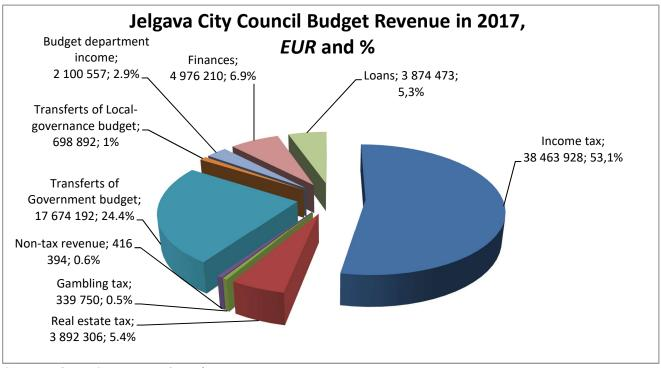
In 2012 Jelgava City logo was approved. The logo is made up of a contour of an elk head and the word "Jelgava". The large antlers symbolize the rich historical

experience and value of the city.

On March 20th 2012 Jelgava city logo and motto were registered in the Patent Office of the Republic of Latvia as the trademark.

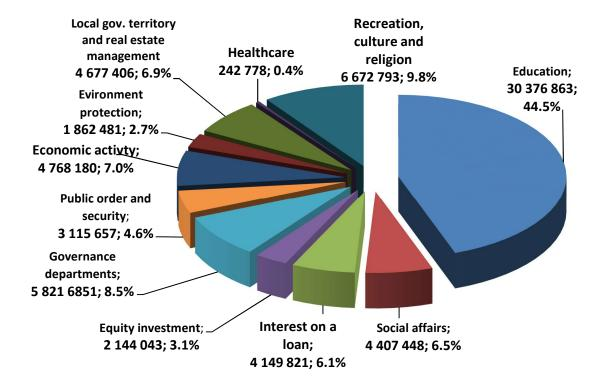
We, inhabitants of Jelgava, are growing together with our city, by giving it our special and invaluable contribution. The joint work of inhabitants is the foundation for a better future and beautiful today. People of Jelgava have achieved stable growth and welfare of the city.

Jelgava Jelgava pilsēta izaugsmei!



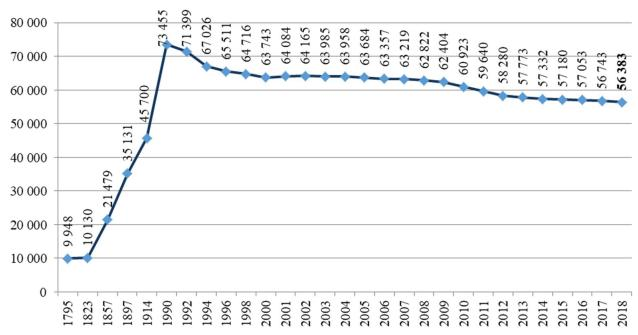
Source: Jelgava City municipality information

Jelgava City Council Budget Expenditures 2017,%

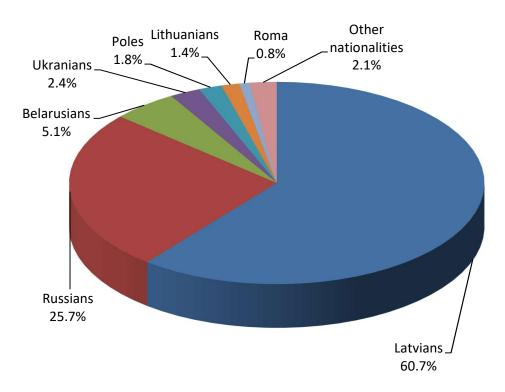


Source: Jelgava City municipality information

City population at the beginning of the year

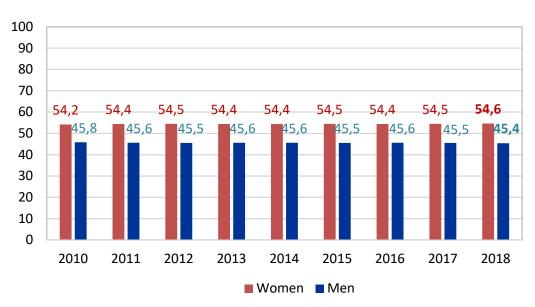


Ethnic makeup at the beginning of 2018, %

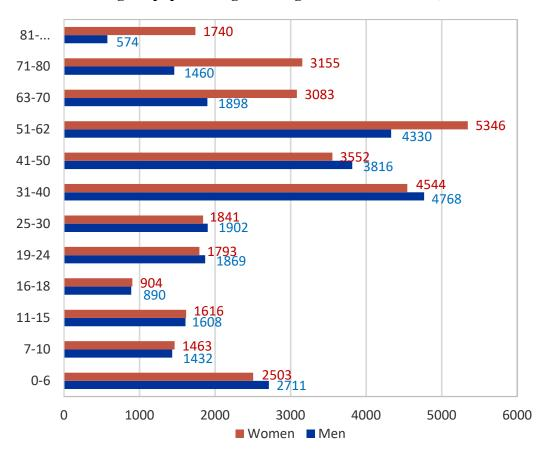


Source: Central Statistical Bureau of Latvia

Jelgava population, gender structure at the beginning of the year, %

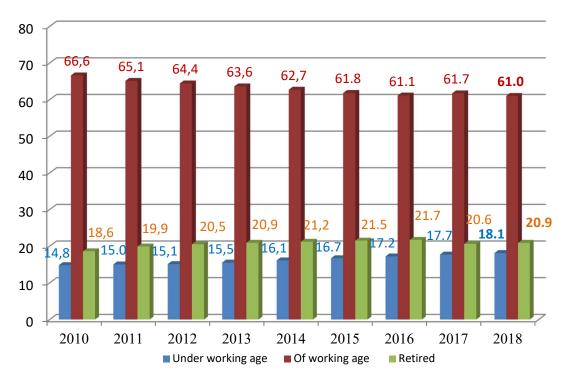


Jelgava population gender/ age structure on Jan 1, 2018



Source: Jelgava City municipality information

Jelgava city population shown in under working age, in working age and retired proportion, at the beginning of the year,%



Dependency ratio¹ in Jelgava and Latvia at the beginning of the year

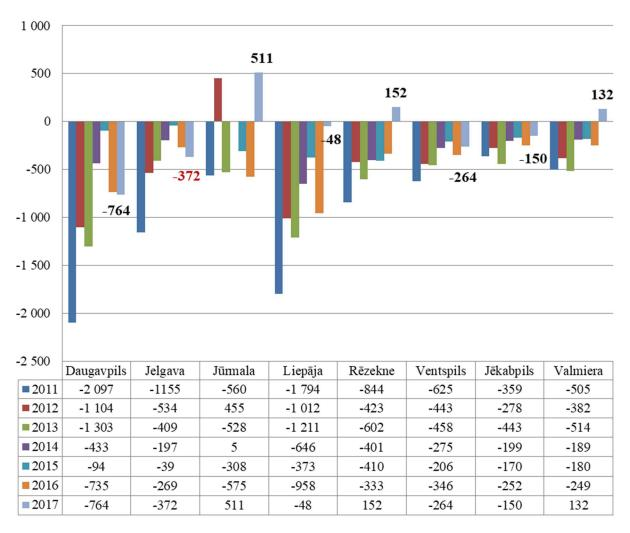
Year	Dependency ratio			
rear	Jelgava	Latvia		
2011	536	558		
2012	553	572		
2013	571	583		
2014	596	598		
2015	619	613		
2016	636	625		
2017	621	608		
2018	638	621		

Source: Central Statistical Bureau of Latvia

_

¹ The total demographic dependency ratio is the ratio of the combined youth population and senior population to the working-age population. It is expressed as the number of "dependents" for every 100 "workers":



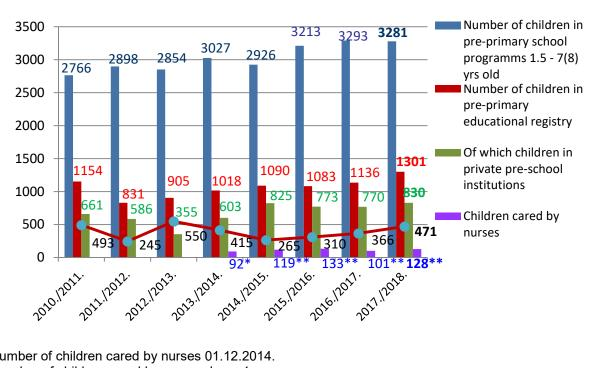


The rate of natural increase in largest Latvian cities (except Rīga) in 2011-2017

	Per 1000 inhabitants						Natural	
	2011	2012	2013	2014	2015	2016	2017	increase in 2017
Jelgava	-2,6	0,1	-0,6	0,8	-1,5	-0,7	0,2	12
Daugavpils	-6,1	-5,0	-5,5	-6,2	-5,7	-6,3	-6,9	-578
Jūrmala	-3,6	-2,9	-4,1	-2,2	-3,2	-0,02	-0,9	-44
Liepāja	-3,8	-3,0	-4,6	-2,2	-1,7	-3,3	-3,1	-215
Rēzekne	-5,9	-4,1	-6,9	-7,8	-7,5	-6,6	-6,0	-170
Ventspils	-4,8	-4,3	-5,5	-3,5	-4,6	-5,5	-7,0	-243
Jēkabpils	-5,3	-2,9	-5,1	-2,2	-4,4	-3,8	-3,3	-74
Valmiera	-2,6	-1,9	-2,4	-1,5	-0,2	-1,7	-1,3	-30
Latvija	-4,5	-3,2	-4,1	-3,4	-3,3	-3,4	-4,1	-7 929

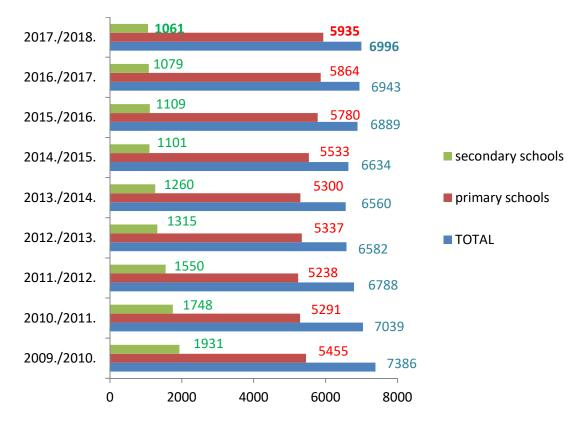
Source: Central Statistical Bureau of Latvia





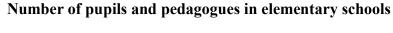
^{*} number of children cared by nurses 01.12.2014.

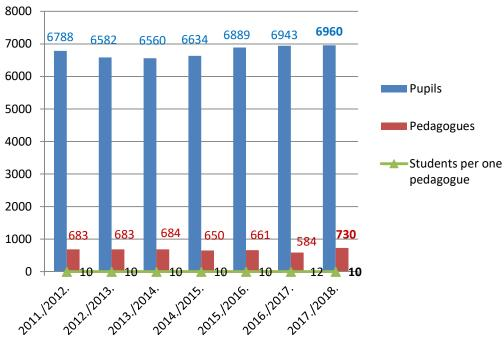
Number of children in Jelgava primary and secondary schools in 2009/2010 – 2017/2018



Source: Jelgava City Council Education Agency data

^{**} number of children cared by nurses June, 1





Number of pupils in Primary and Secondary schools (1st to 12th grade)

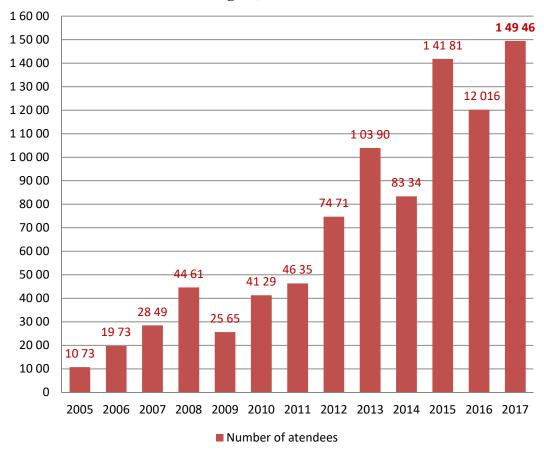
Educational institution	Number of pupils Sept 1, 2016	Number of pupils Sept 1, 2017	Increase/ Decrease
Jelgava Technical School	599	662	+63
Jelgava State Gymnasium	656	693	+37
Jelgava Secondary School No.4	1107	1198	+91
Jelgava Secondary School No.5	651	629	-22
Jelgava Secondary School No.6	587	574	-13
Jelgava Spīdola Gymnasium	494	502	+8
Jelgava Elementary School No.2.	636	645	+9
Jelgava Elementary School No.3.	708	653	-55
Jelgava Elementary School No.4.	967	941	-26
Jelgava Boarding School No.1.	133	134	+1
Jelgava Boarding School No.2.	157	157	0
Jelgava Night School (Secondary)	248	172	-76
Private School "Punktiņš" named after Lazdiņa	39	36	-3
TOTAL	6982	6996	+14

Source: Jelgava City Council Education Agency data

Grades in Final Exams (12th grade), including Jelgava Night School and Professional educational establishments in 2017

Subject	City	Country
Russian (a foreing language)	67%	68%
Biology	62%	64%
Chemistry	65%	63%
German language	71%	61%
Physics	46%	50%
Latvian language	51%	51%
English language	60%	60%
Mathematics	32%	35%
Latvia and World history	36%	41%

Attendance of the seminars organized by Competence Development Center of the Zemgale Region, 2005 - 2017

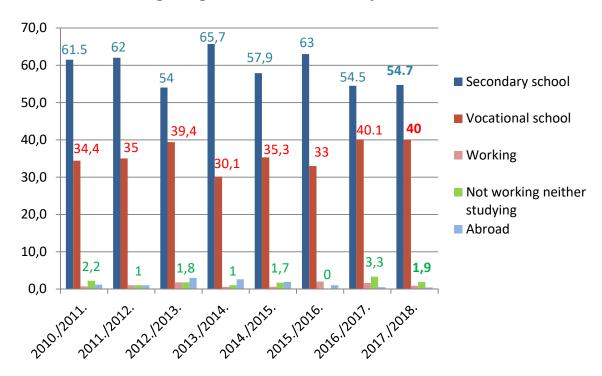


Source: Data from the Competence Development Center of the Zemgale Region

Choice of 9th grade graduates in 2017, after the Elementary school

Graduates	Students					
	Educational institution	Number	%			
	Secondary school	291	54,7			
	Professional secondary school: incl.	213	40,0			
	Jelgava Professional School	27	5			
532	Jelgava Technical School	99	18,6			
	Working	5	0,9			
	Are not working, neither studying	10	1,9			
	Abroad	2	0,4			
	No data	11	2,1			

9th grade graduate choice between job or studies %

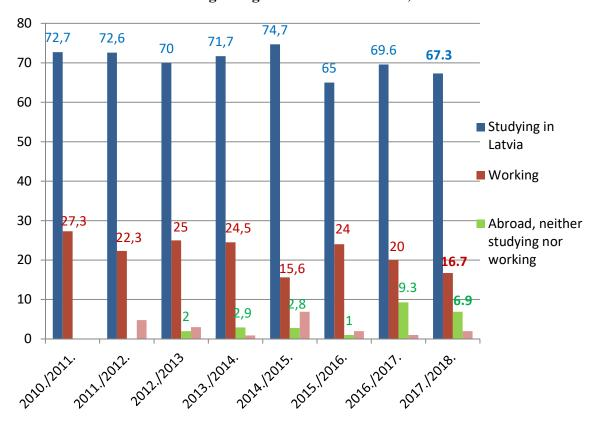


Source: Jelgava City Council Education Agency data

Choice of 12th grade graduates in 2017, after the Seconday school

Graduates	Students				
	Universities, incl.	Number	%		
	Latvia University of Life Sciences and Technologies	226	67,3		
336	Vocational education programms (Level 1)	74	22,0		
	Vocational education programms	24	7,1		
	Working	0	0.0		
	Abroad	56	16,7		
	Not working, neither studying	23	6,9		
	No data	7	2,0		

12th grade graduate career choice, %



Source: Jelgava City Council Education Agency data

Jelgava Vocational School graduates and those who qualified study programm, Year 2016/ $2017\,$

Group No.	Qualification	Qualified	Graduates total
	State budget	group	
401	Car mechanic	17	17
402	Carpenter	11	11
404	Finishing work technician	9	9
405	Hospitality specialist	21	21
406	Customer care specialist	14	14
408	Computer system technician	25	25
409	Engineer communications technician	13	13
		Total:	110
	EU Social Fund (ES	F) programm:	
207	Car mechanic	6	6
203	Bardtender	14	14
		Total:	20
	Studying in penitentiary establishments	(Professional education pro	ogramms)
111	Tailor	15	15
112	Electrician	17	17
113	Hand arc welder (MMA); gas metal arc welder (MAG)	16	16
114	Carpenter	16	16
115	Hand arc welder (MMA); gas metal arc welder (MAG)	13	13
116	Electrician	14	15
116.a	Electrician	10	10
117	Hand arc welder (MMA); gas metal arc welder (MAG)	22	22
118	Electrician	9	10
118.a	Electrician	9	10
118.b	Electrician	14	14
119	Electrician	11	13
120	Information input operator	13	13
120.a	Information input operator	11	11
121	Car mechanic	14	15
121.a	Car mechanic	15	15
122	Carpernter	9	9
123	Decoration work worker	12	14
124	Decoration work worker	13	14
124.a	Decoration work worker	13	13
125	Decoration work worker	15	15
126	Hand arc welder (MMA); gas metal arc welder (MAG)	16	18
	Subtotal:	297	308
	Total in school:	434	450

^{* 7} out of 450 graduates did not gain qualification, that means they have graduated the school with the note of incomplete study programe

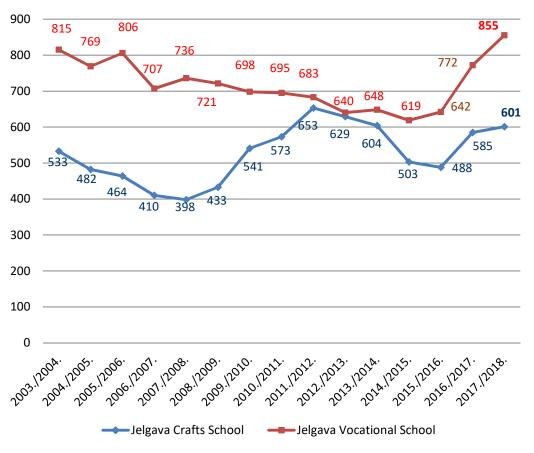
Source: Jelgava Technical School

Jelgava Crafts School gradute and those who qualified study programe, Year 2016/2017

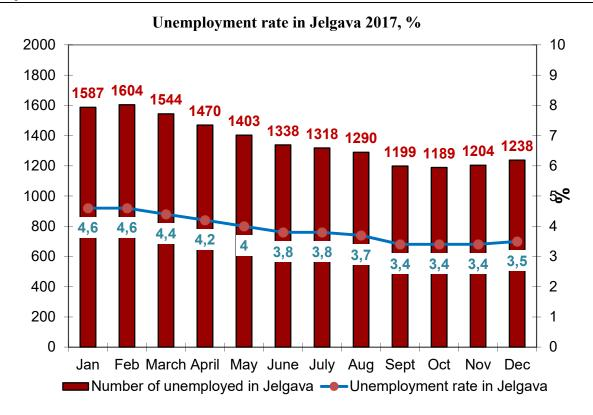
No.	Profession	Graduates
	After grade 9	
1.	Cook	14
2.	Hairdresser	14
3.	Digitally controlled machine specialist	6
4.	Costume designer	9
5.	Cook's helper	9
6.	Year 12 (leveling course)	23
	After grade 12	
1.	Hairdresser	10
2.	Make-up artist	12
3.	Cook	13
4.	Mechanized equipment welder	6
5.	Waiter	12
	TOTAL	128

Source: Jelgava Professional School

Number of students in Jelgava Vocational School* and Jelgava Crafts School in 2003/2004-2017/2018



^{*} excluding students in penitentiary establishments



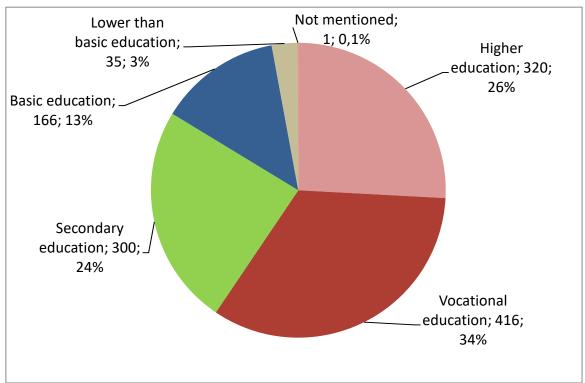
Source: State Employment Agency

Number of registered unemployed by gender and problem groups in 2016-2017.

	Number of By gender Problem groups						
Year	registered unemployed	Women	Men	Long-term unemployed (>1 year)	Disabled unemployed	Young people aged 15–24	Pre- retirement unemployed
31.12.2016.	1546	848	698	259	175	116	200
31.12.2017.	1238	702	536	151	132	81	206

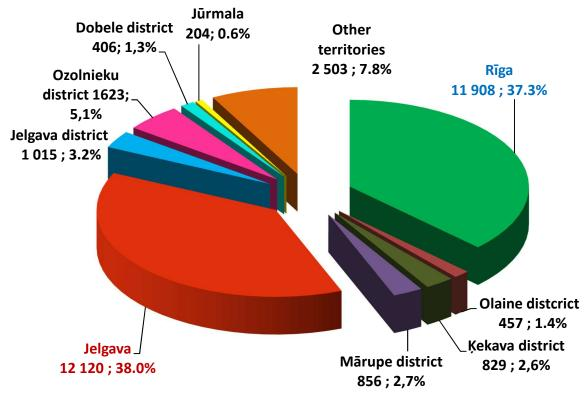
Source: State Employment Agency





Source: State Employment Agency

Jelgavian work place geography in 2017, amount, %



Source: State Revenue Service

Number of employed Jelgava inhabitants, including employed in Riga and Jelgava 2011-2017

	2011	2012	2013	2014	2015	2016	2017
Employed Jelgava inhabitants, incl.	30 292	31 939	32 610	31 483	31 280	30 964	31 921
Employed in Jelgava	11 742	12 492	12 334	12 001	11 714	11 762	12 120
Employed in Jelgava	12 682	13 068	13 326	12 212	12 035	11 721	11 908

Source: State Revenue Service

Number of employees working in Jelgava, 2016-2017

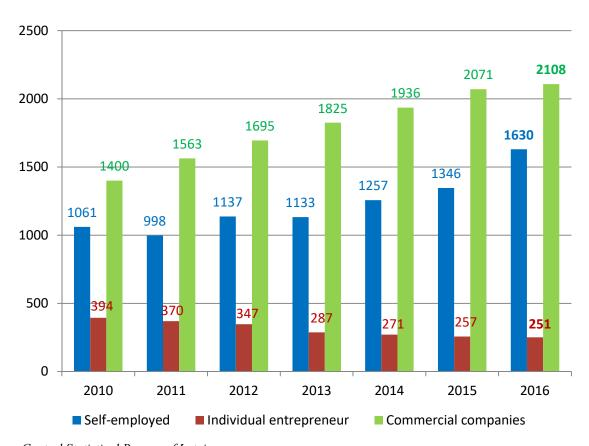
Employee's declaired address	Number of employees in 2016	Number of employees in 2017
Rīga	1 481	1 523
Olaine district	135	138
Jelgava	11 762	12 120
Jelgava district	3 604	3 679
Ozolnieku district	1 097	1 120
Dobele district	502	530
Including Dobele	193	197
Tērvete district	133	139

Employment

Auce district	126	145
Bauska district	166	129
Including Bauska	47	47
Jūrmala	165	131
Tukums district	102	104
Other territories	2 238	2 356
TOTAL	21 511	22 114

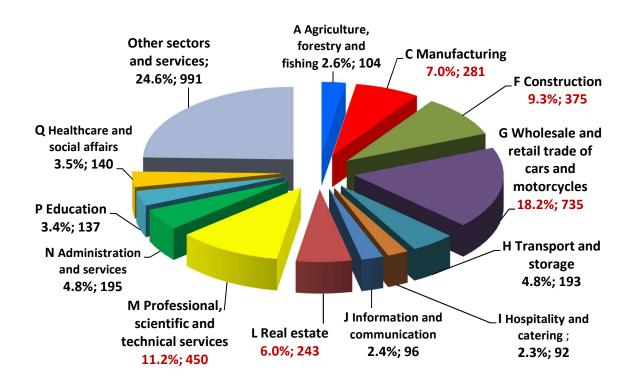
Source: State Revenue Service

Number of enterprises by form of entrepreneurship in Jelgava in 2010-2016

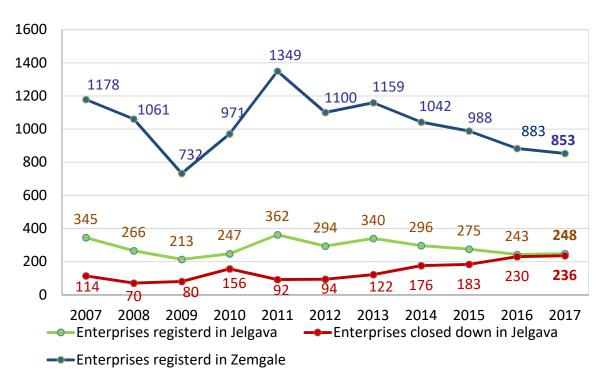


Source: Central Statistical Bureau of Latvia





Number of companies registered and closed down in Jelgava and Zemgale in 2007-2017



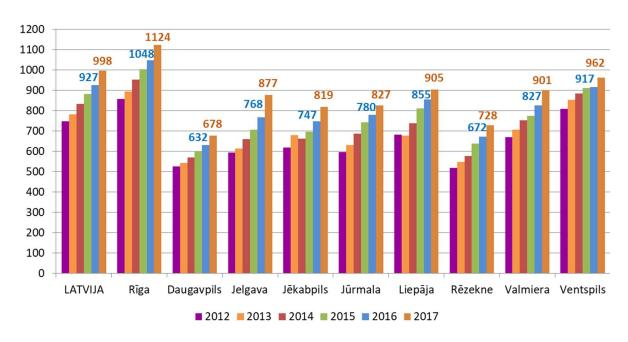
Source: "Lursoft" Ltd database

Companies with the largest turnover in Jelgava in 2017

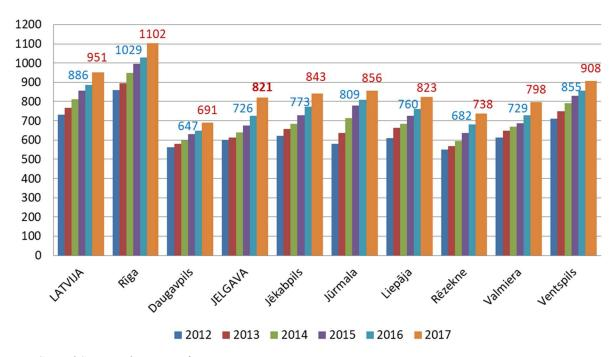
Nr	Company	Industry	Turnover, EUR	Compared with 2016	Employees
1.	"Elagro Trade" LTD	Grain, seed, tabacco and fodder wholesale	145 618 547	6%	63
2.	"Agerona" LTD	Grain, seed, tabacco and fodder wholesale	57 194 263	32%	13
3.	"AKG THERMOTECHNIK LETTLAND" LTD	Production of parts and supplies for motor vehicles	32 376 844	6%	232
4.	"Evopipes" LTD	Manufacturing of plastic plates, sheets, tubes and profiles	25 816 123	40%	95
5.	"Ceļu būvniecības sabiedrība "IGATE"" LTD	Construction works, roadworks, mining, production of construction materials, storage services, water supply services, heating and conditioning system services	24 654 134	16%	246
6.	JSC "PET Baltija"	Recycling	23 919 798	30%	185
7.	"Piena Partneri" LTD	Wholesale of milk, dairy products, eggs and edible fats and oils;	23 791 079	61%	2
8.	"Fortum Latvia" LTD	Electricity production	16 939 594	1%	31
9.	"Baltyre Fincom" LTD	Wholesale of car parts and accessories	16 029 730	57%	1
10.	"Transportbetons MB" LTD	Manufacture of ready-mixed concrete	12 145 062	97%	73
11.	"JELGAVFARM" LTD	Pharmacetuical wholesale	10 311 548	-5%	25
12.	"Baltyre Latvia" LTD	Car parts wholesale	10 267 631	28%	16
13.	"JELGAVAS TIPOGRĀFIJA" LTD	Printing and typography	9 814 691	2%	129
14.	"Fortum Jelgava" LTD	Steam and conditioning system services	9 439 817	0%	48
15.	"JELGAVAS PILSĒTAS SLIMNĪCA" LTD	Healthcare, social affairs, coordination and regarding	8 801489	1%	436
16.	"Zn metals" LTD	Processing and coating of metal surfaces	8 002 820	21%	94
17.	"DANFORT" LTD	Gasoline, oil,solid fuel and heating material wholesale	7 697 447	-72%	25
18.	"Pēterkoks" LTD	Timber and constrction materals, wooden containers production, production of construction materials	7 483 710	3%	17
19.	"IunA gultņi" LTD	Wholesale of automotive parts and accessories, other machinery and equipment	7 446 449	13%	26
20.	"Fero M" LTD	Recycling of sorted materials	6 992 319	52%	21

Source: "Lursoft" Ltd database

The average monthly gross salary in public sector in Latvia and the largest cities 2012-2017, EUR (total, excluding private sector companies with less than 50 employees)

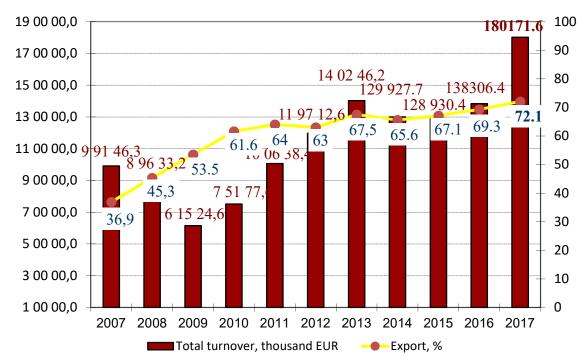


The average monthly gross salary in public sector in Latvia and the largest cities 2012-2017, EUR



Source: Central Statistical Bureau of Latvia

Turnover and exports of processing industry in Jelgava during the period from 2007-2017



TOP 20 manufacturing companies in Jelgava, 2017 (alphabetical order)

Company name	Industry	Turnover, EUR	Number of employees
"AKG THERMOTECHNIK LETTLAND" LTD	Production of parts and supplies for motor vehicles	32 376 844 🛧	232 🛧
"BERLING" LTD	Toys manufacturing	2 384 351 🗸	152 🖖
"Cross Timber Systems" LTD	Veener and wooden panel production	6 081 615 🛧	72 ↑
"Haugaard Baltic" LTD	Manufacture of metal structures and parts of structures	2 008 675 🛧	25 🏠
"Evopipes" LTD	Manufacturing of plastic plates, sheets, tubes and profiles	25 816 123 🛧	95 🛧
"FLORA" LTD	Sawmilling and impregnation	2 769 060 🛧	102 🔨
JSC "Jelgavas dzirnavas"	Grain milling and production	3 166 251 ♥	44 🖖
"JELGAVAS TIPOGRĀFIJA" LTD	Printing and typography	9 814 691 🛧	129 🛧
"Latvijas Piens" LTD	Milk processing and cheese production	19 370 112 🖖	96 ♥
"LOCITECH PRODUCTION" LTD	Mechanical processing	6 725 846 * ↑	91 🛧
"LUWO" LTD	Manufacturing of furniture	5 537 118 ♥	178 🖖
"Marks M" LTD	Manufacture of matrasses	2 581 265 🛧	84 ♥
"MITAU STEEL" LTD	Manufacturing of metal structures and components	5 600 846 🛧	68 🛧
"SFM Latvia" LTD	Manufacturing of metal structures and components	6 047 473 🛧	78 🛧
"Smurfit Kappa Baltic" LTD	Manufacturing of corrugated paper and paperboard; paper and paperboard containers	5 075 968 🛧	47 🔨

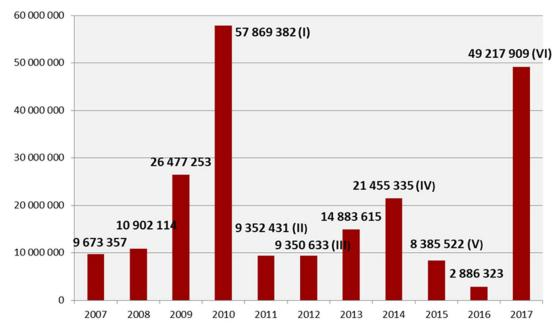
National Economy

Company name	Industry	Turnover, EUR	Number of employees	
"TS RĪGA" LTD	Metal forging, pressing, stamping and flatting; powder metallurgy	2 180 140 ♥	41 🛧	
"UAVFACTORY" LTD	Manufacture of aircraft, spacecraft and related machinery	3 703 005*↑	58 ♠	
"UNIVERSĀLS LTD" LTD	Car service and repair, automotive, car re-construction, trailer production	5 955 654 🛧	73 ♥	
"VT East" LTD	Mechanical processing	2 572 245 🔨	30 🛧	
"Zn metals" LTD	Processing and coating of metal surfaces	8 002 820 🛧	94 🛧	

^{*} On 08.10.2018. Lursoft data base provides data about 2016 Source: Central Statistical Bureau of Latvia, Lursoft

Investments attracted by municipality and municipal establishments EUR 2007 -2017,





- (I) Incl. 25 123 895 EUR Funding of the project of the Cohesion Fund project "Jelgavas Ūdens" Ltd.
- (II) Incl. 1718 037 EUR Funding of "Jelgavas Komunālie pakalpojumi" Ltd.
- (III) Incl. 1 958 501 EUR Financing of the Cohesion Fund project of "Jelgavas Ūdens" Ltd.
- (IV) Incl. 15 524 113 EUR ERDF project of Jelgava Vocational school and 1 995 741 EUR funding of the project of Fortum Jelgava Cohesion Fund.
- (V) Incl. 2 332 048 EUR "Jelgavas Ūdens" Ltd and 2 860 598 EUR Fortum Jelgava Cohesion Fund project funding
 - (VI) Incl. 23 399 362 EUR Funding of the project of the Cohesion Fund project "Jelgavas Ūdens" Ltd.

Source: Jelgava City Council

Funding attracted by Jelgava City self-government and its institutions in 2017 in the form of projects according to self-government functions, EUR

Territory improvement	19 920 412
Communal services	23 557 872
Civil protection	598 698
Education	944 032
Culture	2 516 173
Sport	524 633
Tourism	161 824
Social integration	3 302
Health	638 023
Information and communication technology	352 940
TOTAL	49 217 909

Source: Jelgava City Council

Projects under which the largest investments were made in 2017

Project name	Total project funding, EUR	Invested in 2017, EUR
THERMOS thermal energy resource modeling and	13 040	199
optimization system		
Improvement of environmental risk management	304 469	386
resources in the frontier region for effective		
environmental protection measures (DERMR)		
International cultural tourism road "Baltu ceļš"	117 850	478
Communication with the public for its involvement in the	78 357	2 433
decision-making of the municipality COMMA		
Jelgava for youth	3 302	3 302
Funding of the state budget at the Vecpilsētas Street 2,	3 970	3 970
Jelgava for research		
Ensuring the selection of integrated territorial investment	46 666	8 869
project applications in Jelgava City Municipality		
Integrated rainwater management (iWater)	113 830	17 441
Open the heart to Zemgale	392 999	20 003
KNOW HOW and ACT	333 175	66 433
Improvement of the services available in the City citizen card in Jelgava and Šiauliai (e-Card)	584 230	66 702
Complex health promotion and disease prevention measures in Jelgava city, stage 1.	638 023	108 568
Access improvement for the development of industrial zone at Rubeņu ceļš	320 927	222 278
Improvement of study environment at Jelgava State	8 339 124	589 359
Gymnasium and Jelgava Technological High School Atmodas street section from Dobele roadway to Dambja street and Rūpniecības street section from Filozofu street to Tērvete street, asphalt pavement restoration and construction of a rainwater drain pump	1 814 748	1 804 811

Source: Jelgava City Council

Buildings accepted into service and building permits issued in 2017

		Issu	ied building p	ermits (number)	A	ccepted into se	ervice (number)
Nr	Buildings	Total	New buildings	Reconstruction, renovation	Total	New buildings	Reconstruction, renovation
	Total buildings (I+II)	208	131	77	126 82		44
I	Buildings	177	113	64	101	63	38
1.	Residential buildings	117	72	45	52	42	10
1.1.	Individual houses	115	70	45	52	42	10
1.2.	Apartment houses	2	2	0	0	0	0
2.	Nonresidental buildings	60	41	19	49	21	28
2.1.	Factories	1	0	1	1	0	1
2.2.	Stores (retail objects)	2	0	2	2	0	2
2.3.	Service objects	57	41	16	46	21	25
II	Engineering structures	31	18	13	25	19	6
1.	Streets	3	3	0	0	0	0

Source: Jelgava City Council

The most important objects accepted into service in 2017 in Jelgava

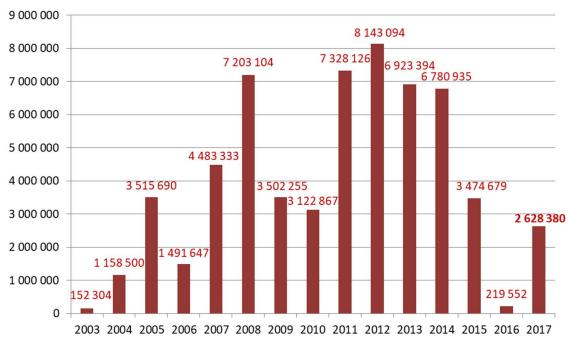
	The most importan	
Nr	Address	Customer. Object
1	Kristapa Helmaņa street 2	Latvia University of Life Sciences and Technologies (LLU). Energy Efficiency Improvement at LLU 9th residence hall
2	Cukura street 2	"Auras centrs" LTD. Construction of a commercial building
3	Stacijas street 13	Jelgava City Council. Building alteration
4	Kristapa Helmaņa street 8	Latvia University of Life Sciences and Technologies. Experiment animal center reconstruction
5	Aspazijas street 19	"MCB Būve" LTD. Apartment building
6	Tērvetes street 6	Jelgava City Council. Energy efficiency improvement in preschool educational institution "Sprīdītis"
7	Tērvetes street 2	Natalja Sidorova. Apartment building
8	Rīgas street 22	Latvia University of Life Sciences and Technologies. Building alteration as an smart technology and knowledge transfer center
9	Zemgales avenue 15	"Zemgales veselības centrs" LTD. Room rebuilding.
10	Rūpniecības street 20E	"Novators" LTD. Self-service car wash
11	Dobeles street 41	Latvia University of Life Sciences and Technologies. Interdisciplinary scientific laboratory building
12	Pulkveža Oskara Kalpaka street 37	Jelgava Vocational school. Sports hall construction and improvement of the adjoining territory
13	Rīgas street 54A	JSC "Latvijas Valsts meži". Plant and machinery space
14	Pasta island 1	Jelgava City Council. Public skating rink roof construction
15	Aviācijas street 18G	"Eko PET" LTD. Reconstruction of the building No.43
16	Elektrības street 8	Jelgava City Council. Jelgava Crafts School building
17	Dobele roadway 49C	Ruslans Baikovs. Self-service car wash
18	Rūpniecības iela 41	"RV-Brīvība" LTD. Self-service car wash

Construction

Nr	Address	Customer. Object
19	Akadēmijas street 25	Jelgava City Council. Jelgava Crafts School building alteration
20	Pasta island1	Jelgava City Council. Stage roof construction.
21	Malkas road 2	"Mitau Motors" LTD. Car showroom
22	Akadēmijas street 26	"Jelgavas pilsētas bibliotēka" (Jelgava City Library). Lift construction in Jelgava city Library
23	Jāņa Čakstes boulevard 7	Latvia University of Life Sciences and Technologies. Building a column in a load-bearing wall in LLU 2nd residence hall
24	Rūpniecības street 73A	"Fortum Latvia" LTD. Heat supply water reservoir
25	Kārklu street 6	Association "Football club Jelgava". FK Jelgava design of two stadiums and their infrastructure.
26	Jelgava city and Jaunsvirlauka, Vircava, Eleja, Sesava parish, Jelgava region renewal	State Enterprise "Real Estate of the Ministry of Agriculture". Sewerage Vircava of national significance, ŪSIK code 38532:01 pik. 08/00-128/30, pik. 343/50 – 359/80, pik. 384/60 – 416/00
27	Pulkveža Oskara Kalpaka street 34A	Jelgava city municipality. Sports Stadium Reconstruction
28	Slokas street 4	Jelgava city municipality. The reconstruction of the Jelgava aerodrome polder dam to prevent flood risks.
29	Būriņu road Svētes river	Jelgava City Council. Restoration of the flow of the Svētes river at the Būrīņu road bridge (rebuilding the Būrīņu road bridge over the Svēte river) and rehabilitation of the drainage flow at the Būrīņu road

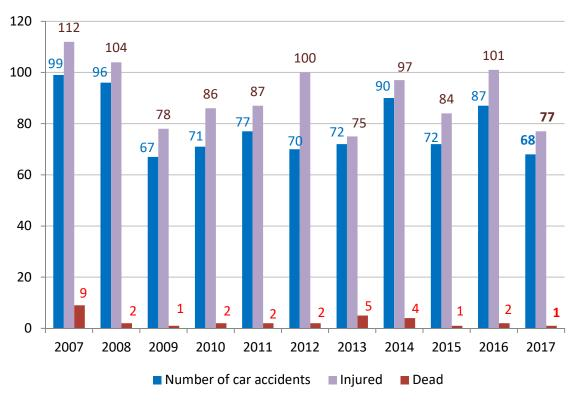
Source: Jelgava City Council

Finance allotted to reconstruction of streets in Jelgava 2003-2017, EUR



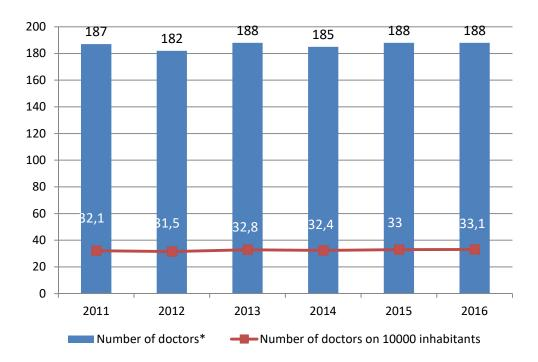
Source: Jelgava City Council

Road accident statistics in Jelgava, 2007 - 2017



Source: Central Statistical Bureau of Latvia

Number of doctors in Jelgava 2011 - 2016



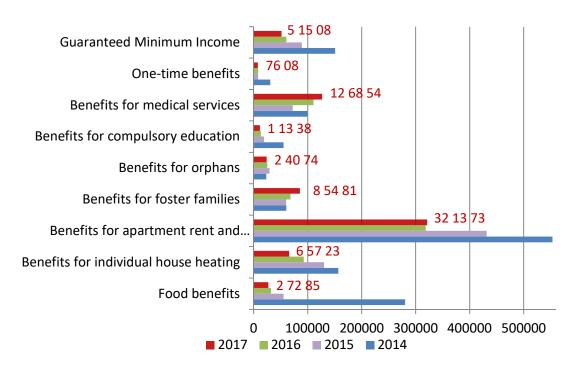
^{*} doctors excluding dentists, with interns and rezidental doctors

Source: Center for Disease Control and Prevention

Facts about health care in Jelgava on Jan 1, 2018

- Number of family doctors 43
- The number of registered patients per 1 general family doctor 1 586
- Number of beds in Jelgava City Hospital 256
- Number of doctors in Jelgava City Hospital 64 (full-time job)
- Number of nursing assistants and sanitarians in Jelgava city hospital 271
- The number of economic staff in the Jelgava City Hospital 72
- The number of patients admitted to Jelgava City Hospital 13 076
- Average duration of treatment in Jelgava City Hospital 5,55 dienas

Received amount of the municipal benefits (EUR) proportion by type of benefits in 2014 - 2017



Source: Jelgava City Council Social Affair Agency

Other municipal social benefits, 2015 – 2017

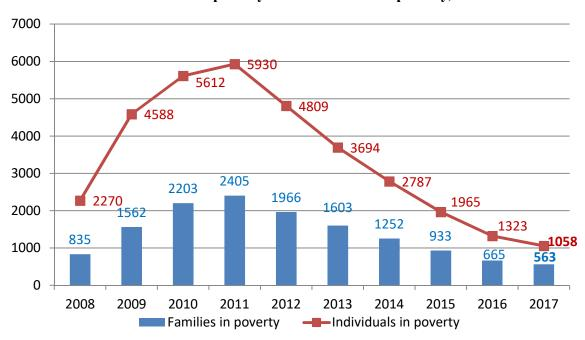
Nr	Benefits	Sum (EUR)			Number of families			Beneficiary		
		2015	2016	2017	2015	2016	2017	2015	2016	2017
1.	Benefit for the care of a disabled child with severe functional disorders	8 580	8580	11 869	5	5	8	5	5	8
2.	Childbirth benefit	52 297	67 315	72 541	591	684	647	602	704	669
3.	Benefit for transport expenses for triplets	1 290	-	-	1	-	-	3	-	-
4.	Benefit for installing water meters for large families with many children	884	874	1719	15	16	26	75	90	133
5.	Benefit for cattering in special schools (until May, 2014)	-	-	-	-	-	1	1	-	-
6.	Benefit to cover transport fare for seniors	110 329	121 482	132 052	ı	1	3 601	3 429	3 623	3 988
7.	Benefit to cover transport fare for orphans	10 715	8 936	8 250	-	-	103	111	102	114

Social affairs

Nr	Benefits	Sum (EUR)			Number of families			Beneficiary		
	Denoms	2015	2016	2017	2015	2016	2017	2015	2016	2017
8.	One- time benefit for peaople who reached age of 100 years	143	1 001	715	1	-	5	1	7	5
9.	Benefit for cattering in 4th-6th (in 2016 and for 5th-6th in 2017)	4 695	1 752	1004	449	150	104	462	153	106
10.	Benefit to cover the transport fare for pupils from families with low income	5 854	4 048	2830	245	161	125	383	247	188
11.	Benefit for a person after jail release	3 526	3 913	3311	-	-	71	79	89	72
12.	Benefit for cattering in general educational establishments for large families	76 755	84 551	92673	358	472	561	526	733	860
13.	Benefit for cattering in preschool educational establishments for large families	145 147	208742	241 571	425	524	604	578	769	866
14.	Benefit to cover charges of vocational education programs for large families	9 850	13844	17 630	68	98	121	91	144	169
15.	Allowance to cover the fare for pupils from large families	10 838	14971	17504	437	593	693	810	1159	1365
16.	Benefits for foster families (school supplies, free materials at school and pre -school educational establishments)	3 637	3598	3875	1	1	21	28	34	39
17.	Funeral benefit	20 809	13980	14976	-	-	-	85	73	72
18.	Annual allowance for a politically repressed person (from 2016)	-	8130	7080	-	-	231	-	271	236
19.	Annual Rehabilitation benefit for Chernobyl nuclear power station disaster recovery	-	2000	1800	-	1	72	-	80	72
	Social benefits total:	465 349	567 717	631 400	2595	-	-	6 699	7 294	8 962

Source: Jelgava City Council Social Affair Agency

Number of families in poverty and individuals in poverty, 2008 - 2017



Source: Jelgava City Council Social Affair Agency

Culture, Tourism, Sport

Number of culture events and number of visitors from 2008 - 2017

	2008	2009	2010	2011	2012	2013	2014	2015	2016	2017
Number of attendance	333 700	327 281	320 966	242 810	231 771	292 397	325 356	477 271	401 018	506 580
Number of culture events	301	277	250	251	207	282	324	295	316	337

Source: Jelgava Municipality Establishment "Kultūra"

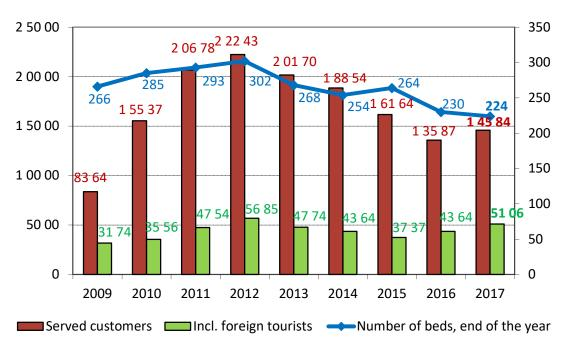
Most attended events in Jelgava in period 2008 - 2017

NI	Attendants									
Name	2008	2009	2010	2011	2012	2013	2014	2015	2016	2017
International Ice sculpture festival in Jelgava	42 000	42 000	47 000	45 089	40 000	41 000	42000	46 000	50 016	85 527
Easter Walk in the park of Jelgava Palace	2100	3 000	1 500	2 300	1 800	2 400	3 000	2 300	1 500	5 000
Latvia Plant Days in Jelgava	25 000	16 000	8 500	12 000	13 500	14 000	15 000	15 000	15 500	15 600
Jelgava City festival	31 000	12 000	17 500	22 600	22 600	23 500	22 329	142 160*	26 458	102 650
International Sand sculpture festival in Jelgava	23 000	21 000	25 000	26 000	25 000	25 400	26 000	51 383	39 260	40 583
International festival of Milk, bread and honey; Regatta of milk carton boats	20 000	10 000	18 000	21 500	22 000	23 000	25 500	32 000	30 000	31 000
Independence day	20 000	15 000	15 000	16 000	21 000	25 000	23 671	29 848	18 000	28 850
Metal festival					8 000	12 000	12 000	11 000	16 000	6 000
Total:	163 100	119 000	132 500	145 489	153 900	166300	169 500	329 691	196 734	315 210

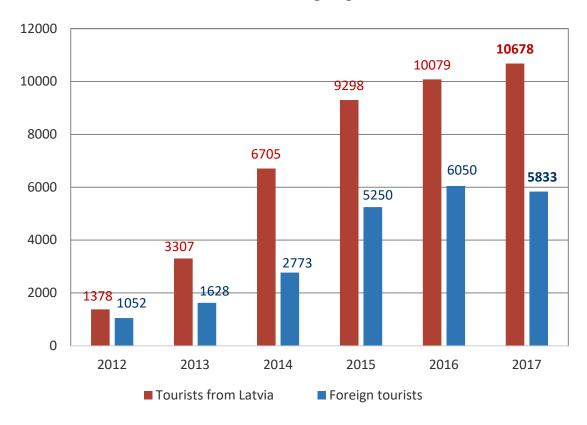
^{*} Jelgavas city 750 anniversary events

Source: Jelgava Municipality Establishment "Kultūra"

Number of served persons and number of beds in Jelgava hotels and other tourism establishments, 2009 - 2017

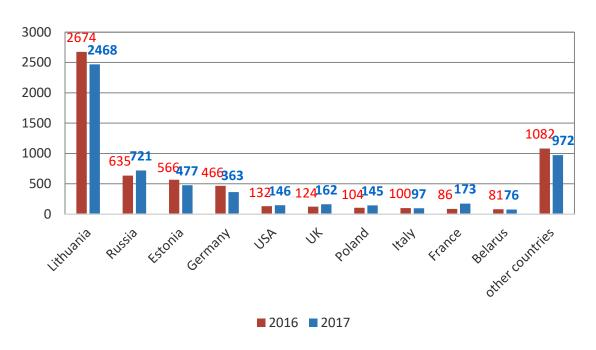


Number of tourists visiting Jelgava, 2012 - 2017



Source: Jelgava Regional Touism Center

Number of foreign tourists visiting Jelgava, 2016-2017



Source: Jelgava Regional Touism Center

Most visited places in Jelgava 2017

Place	Tourism object	Number of visitors	Number of visitors 2016 (changes, %)	
1.	Jelgava Holy Trinity Church Tower	39 351	+3%	
2.	Caramel workshop	27 000	-11%	
3.	Jelgava History and Art Musem of Geder Elias	19 850	+11%	
4.	Museum in Jelgava Palace (Latvia University of Life Sciences and Technologies)	11 419	-23%	
5.	Rundāle Palace history display- Tombs of the Dukes of Courland in Jelgava Palace	5 126	+23%	
6.	Exhibition of Latvian Railway History Museum in Jelgava	4 472	-11%	
7.	Memorial Museum of Ādolfs Alunāns	2 114	-47%	
8.	Firefighter exhibition	1 726	+9%	

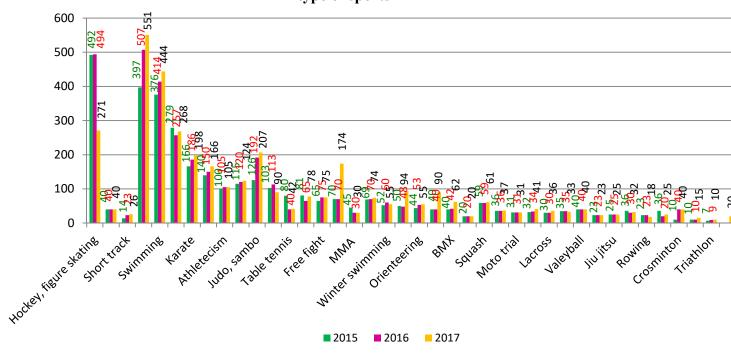
Avots: Jelgavas reģionālā tūrisma centra dati

Sports events organized that were co-financed by the municipality, 2011 – 2017

2011	Events organized by the Sports Service Center	50	50 144		
	Competitions organized by sports clubs and sports schools	94	144		
2012	Events organized by the Sports Service Center	52	151		
	Competitions organized by sports clubs and sports schools	99			
2013	Events organized by the Sports Service Center	55	154		
2013	Competitions organized by sports clubs and sports schools	99	154		
2014	Events organized by the Sports Service Center	57	156		
	Competitions organized by sports clubs and sports schools	99			
2015	Events organized by the Sports Service Center	60	164		
	Competitions organized by sports clubs and sports schools	104			
2016	Events organized by the Sports Service Center	61	167		
	Competitions organized by sports clubs and sports schools	106			
2017	Events organized by the Sports Service Center	61	170		
	Competitions organized by sports clubs and sports schools	109	7 1/0		

Source: Jelgava Sports Club Reports

Number of Jelgava citizens participating in sports club activities in 2015 - 2017 according to type of sports



Source: Jelgava Sports Club Report

Jelgavas sadraudzības pilsētas

Pärnu (Estonia)

Cooperation agreement was signed in 1957. Collaboration occurs within the realms of education and culture. The city covers an area of 32 km2.

The population is approx. 43 500.

www.parnu.ee



Cooperation agreement was signed in 1960. Central areas of collaboration– education, culture, sports, social welfare and addiction prevention. Area 69,5 km2

The population of about 130 000

www.siauliai.lt



The cooperation agreement was signed in 1992. Collaboration occurs within the realms of education and experience exchange of municipality workers. The city is located in the continental part of Denmark, the population is approx. 52 500

www.vejle.dk



The cooperation agreement was signed in 2000. It foresees cooperation in the areas of art and culture. The city is located in the northern part of Tainan County and is the administrative centre of the province. Area – 38.54 km3, population approx. 75 000



The cooperation agreement was signed in 2002. It predicts collaboration in supporting the realms of culture, sports and social welfare. It is planned to develop trade commerce and to encourage entrepreneurship. The Rotari clubs of Jelgava and Alcamo are actively cooperating

www.alcamo.it

Baranovichi (Belarus)

The cooperation agreement was signed in 2003. The central areas of collaboration – education, culture,

sports, prevention of addiction.

Stimulating cooperation within the realm of economics is also planned www.baranovichy.by

Moscow Southern Administrative Region (Russia)

The Memorandum of Intent was signed in 2003, laying the foundations for cooperation in the field of engineering. At present, cooperation with the ZIL factory has taken place and preparatory work is underway to start the production of medium-duty vehicles at the AMO Plant in Jelgava. In the southern region of Moscow there are about 1 600 000 inhabitants.

www.mos.ru

Magadan (Russia)

The cooperation agreement was signed in 2006,


foreseeing collaboration in

the realms of culture, education, economics, sports, tourism, science and social politics. Besides, the city contains a Latvian Diaspora (Latvians or their descendants were sent there in the years of the USSR occupation) that would love to maintain strong contacts with Latvia

www.magadan.ru

















Rueil-Malmaison (France)

The partnership began in France during the festival "Surprising Latvia" and was strengthened during the

"Spring of France" festival in Latvia. The

cooperation agreement was signed in 2007, predicting collaboration in the realms of economics, entrepreneurship, education, science and culture. There is collaboration between Jelgava State Gymnasium and Richelieu Lyceum

www.mairie-rueilmalmaison.fr

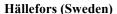
Nova Odessa (Brazil)

The protocol of intent was signed in 2007, predicting collaboration in many aspects, including providing support for organizations,

companies, state institutions and non-governmental organizations, assisting the

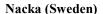
establishment of mutual relations and promoting the understanding of the cultures and history of both countries. Furthermore, Nova Odessa contains the largest community of Latv ians in Brazil

www.novaodessa.sp.gov.br



The cooperation agreement was signed in 2004. Collaboration is being realized in the forming of the city environment and the education of landscape architects. A partnership with the Faculty of Food Technology from the Latvia University of Agriculture has been established in the realm of culinary arts. Cooperation in the realm of culture and social affairs is predicted in the future

www.hellefors.se



A suburb of Stockholm with a population of approx. 91 600. Originally a partnership was established within the boundaries of EU-financed projects. Currently a close collaboration has formed and there is exchange of experience in the areas of municipality a

dministration, environment,

education, culture, sports and prevention of addiction. Collaboration with youth (for example, the students of Spidola Gymnasium) and civic organizations ("Parents for Jelgava") has also begun www.nacka.se



Białystok is the largest and one of the most historically rich cities in northeast Poland. Area – $102\ km_2$

population – approx. 294 400. An active collaboration has been established in the exchange of experience for the municipalities as well as the realm of culture. The partnership is strengthened by the Jelgava chapter of the Association of Poles in Latvia www.bialystok.pl

Ivano - Frankivsk (Ukraine)

The cooperation agreement was signed in 2007 in order to form a partnership in the areas of culture, education, entrepreneurship, municipal economy and social welfare, and to realize joint EU project www.mvk.if.ua

Pērnava (Igaunija)

Sadarbības līgums noslēgts 1957.gadā. Notiek sadarbība izglītības un kultūras jomā. Pilsētas teritorija ir 32 km². Iedzīvotāju skaits - ap 43 500. www.parnu.ee

